1	SDMX Technical Working Group
2	VTL Task Force
3	
4	
5	
6	
7	
8	
9	Validation & Transformation Language
10	
11	Part 1 - General Description
12	
13	
14	Version 1.0
15	
16	
17	
18	
19	
20	
21	
22	
23	
24	
25	
26	
27	
28	February 2015
29	

31 Foreword

The SDMX Technical Working Group is pleased to present the version 1.0 of the Validationand Transformation Language, in short VTL.

34

The work on VTL was launched at the end of 2012 by the SDMX Secretariat. SDMX already has a package for transformations and expressions which is present in the information model, although a specific language does not yet exist. To make this framework fully operational, a standard "language" for defining validation and transformation rules (set of operators, their syntax and semantics) should be adopted, appropriate IT formats for exchanging such rules and related metadata should be introduced, and the web services to store and retrieve them should be designed.

42

43 A task force was put in place, composed of members of SDMX, DDI and GSIM communities and 44 the work started in summer 2013. The intention was to provide a language which is usable by 45 statisticians to express logical validation rules and transformations on data, whether described as dimensional tables or as unit-record data. The assumption is that this logical 46 47 formalization of validation and transformation rules would be converted into specific 48 programming languages for execution (SAS, R, Java, SQL, etc.) but would provide a "neutral" 49 expression at business level of the processing taking place, against which various 50 implementations can be mapped. Experience with existing examples suggests that this goal 51 would be attainable.

52

53 An important point that emerged is that several standards are interested in such a language. 54 However, each standard operates on its model artefacts and produces artefacts within the 55 same model (property of closure). To cope with this, VTL has been built upon a very basic information model, taking the common parts of GSIM, SDMX and DDI, mainly using artefacts 56 from GSIM 1.1, somewhat simplified and with some additional detail. This way the existing 57 58 standards (SDMX, DDI, others) may adopt VTL by mapping their information model against 59 the VTL one. Therefore, although a work-product of SDMX, the VTL language will be usable also with other standards. 60

61

62 The VTL 1.0 package includes:

a) Part 1, highlighting the main characteristics of VTL, its core assumptions and theinformation model the language is based on;

- b) Part 2, containing the full library of operators ordered by category, including examples; this
- first version can support validation and basic compilation needs. Future versions will include
 more features related to transformation of data.
- c) BNF notation (Backus-Naur Form) which is the technical notation to be used as a test bedfor all the examples throughout the document.
- The present document (part 1) contains the general part, highlighting the main characteristics
 of VTL, its core assumptions and the information model VTL is based on.

72

73 The latest version of the VTL is freely available online at <u>www.sdmx.org</u>.

7475 Acknowledgements

This publication has been prepared thanks to the collective input of experts from Bank of Italy, Bank for International Settlements (BIS), European Central Bank (ECB), Eurostat, ILO, ISTAT-Italy, OECD, Statistics Netherlands, and UNESCO. Other experts from the SDMX Technical Working Group, the SDMX Statistical Working Group and the DDI initiative were also consulted and participated in reviewing the documentation.

81 The list of contributors and reviewers includes the following experts: Sami Airo, Foteini 82 Andrikopoulou, David Barraclough, Luigi Bellomarini, Marc Bouffard, Maurizio Capaccioli, 83 Vincenzo Del Vecchio, Fabio Di Giovanni, Jens Dossé, Heinrich Ehrmann, Bryan Fitzpatrick, 84 Arofan Gregory, Edgardo Greising, Angelo Linardi, Chris Nelson, Stratos Nikoloutsos, Marco 85 Pellegrino, Michele Romanelli, Juan Alberto Sanchez, Angel Simon Delgado, Daniel Suranyi, 86 Olav ten Bosch, Laura Vignola, Nikolaos Zisimos.

Feedback and suggestions for improvement are encouraged and can be sent to the SDMX
Technical Working Group (twg@sdmx.org).

89 Table of contents

90		
91	FOREWORD	
92	TABLE OF CONTENTS	5
93	INTRODUCTION	6
94	STRUCTURE OF THE DOCUMENT	7
95	GENERAL CHARACTERISTICS OF THE VTL	
96	USER ORIENTATION	8
97	INTEGRATED APPROACH	9
98	ACTIVE ROLE FOR PROCESSING	
99	INDEPENDENCE OF IT IMPLEMENTATION	
100	Extensibility, customizability	
101	LANGUAGE EFFECTIVENESS	
102	VTL INFORMATION MODEL	15
103	GENERIC MODEL FOR DATA AND THEIR STRUCTURES	15
104	GENERIC MODEL FOR VARIABLES AND VALUE DOMAINS	21
105	GENERIC MODEL FOR TRANSFORMATIONS	
106	PERSISTENCY AND IDENTIFICATION OF THE ARTEFACTS OF THE MODEL	
107	VTL CORE ASSUMPTIONS	29
108	THE TYPES OF OPERANDS AND RESULTS	
109	THE OPERATIONS ON THE DATA SETS	
110	STORAGE AND RETRIEVAL OF THE DATA SETS	
111	CONVENTIONS FOR THE GRAMMAR OF THE LANGUAGE	51
112	GOVERNANCE, OTHER REQUIREMENTS AND FUTURE WORK	57
113	RELATIONS WITH THE GSIM INFORMATION MODEL	
114	FUTURE DIRECTIONS	
115	ANNEX 1 – EBNF	61
116	PROPERTIES OF VTL GRAMMAR	

118 Introduction

119 This document presents the Validation and Transformation Language (aka VTL).

The purpose of the VTL is to allow a formal and standard definition of algorithms to validatestatistical data and calculate derived data.

The VTL development is organized in a first phase aimed to allow the formalisation of the data validation algorithms and in following phases aimed to tackle more complex algorithms for data compilation. In fact, the assessment of business cases showed that the majority of the institutions ascribes a higher priority to a standard language for supporting the validation processes and in particular to the possibility of sharing validation rules with the respective data providers, in order to specify the quality requirements and allow validation also before provision.

- This document is the outcome of the first phase and therefore presents a first version of the VTL primarily oriented to support the data validation. However, because the features needed for the validation include simple calculations, this first version of the VTL can also support basic compilation needs. In general, validation is assumed to be a particular case of transformation; therefore, the term "Transformation" is meant to be more general and to
- 134 include validation as well.

135 The main categories of operators included in this version of the VTL syntax are:

136	General	(e.g. assignment, data access, data storage)
137	String	(e.g. substring, concatenation, length)
138	Mathematical	(e.g. +, -, *, /, round, absolute value)
139	Boolean	(e.g. and, or, not)
140	Relational	(e.g. selection, union, intersection, merge)
141	Statistical	(e.g. minimum, maximum, aggregation)
142	Validation	(e.g. of value domains, references, figures)
143	Conditional	(e.g. if-then-else)

144

145 Although the VTL is developed under the umbrella of the SDMX initiative, DDI and GSIM users 146 may also be highly interested in adopting a language for validation and transformation. In 147 particular, organizations involved in the SDMX, DDI and GSIM communities and in the High-148 Level Group for the modernisation of statistical production and services (HLG) expressed

their wish of having a unique language, usable in SDMX, DDI and GSIM.

Accordingly, the working group for the VTL development includes representatives of institutions involved in the DDI and GSIM initiatives and there has been agreement on the objective of adopting a common language, applicable to SDMX as well as to DDI and GSIM, in the hope of avoiding the risk of having diverging variants.

As a consequence, the VTL is designed as a language relatively independent of the details of SDMX, DDI and GSIM. It is based on an independent information model (IM), made of the very basic artefacts common to these standards. Other models, like SDMX, DDI, GSIM, can inherit

157 the VTL language by (unequivocally) mapping their artefacts to the ones of the VTL IM.

- 159 Structure of the document
- The first part of the document is dedicated to the description of the general characteristics ofthe VTL.
- 162 The following part describes the Information Model on which the language is based. In
- 163 particular, it describes the model of the data artefacts that the language is aimed to validate
- and transform, the model of the variables and value domains used in the data artefacts and
- 165 the model of the transformations.
- A third part clarifies some general features of the language (i.e. the core assumptions of the VTL), such as the types of artefacts involved in the transformations, the general rules for the operations on the data sets, the methods for referencing the data sets to be operated on, and the general conventions for the grammar of the language.
- 170 A final part highlights some issues related to the governance of VTL developments and to 171 future work, following a number of comments, suggestions and other requirements which 172 were submitted to the task-force in order to enhance the current VTL 1.0 package.
- 172 were submitted to the task-force in order to enhance the current vill 1.0 package.
- 173 A short annex gives some background information about the BNF (Backus-Naur Form) syntax
- which has been used for providing a context-free representation of VTL. The Extended BNF
- 175 (EBNF) representation is part of the VTL 1.0 package available at <u>www.sdmx.org</u>.
- 176

General characteristics of the VTL

This section lists and briefly illustrates some general high-level characteristics of the validation and transformation language. They have been discussed and shared as requirements for the language in the VTL working group since the beginning of the work and have been taken into consideration for the design of the language.

182 User orientation

193

196

201

202

- 183 ⇒ The language is designed for users without information technology (IT) skills, who
 184 should be able to define calculations and validations independently, without the
 185 intervention of IT personnel;
- 186•The language is based on a "user" perspective and a "user" information model187(IM) and not on possible IT perspectives (and IMs)
- As much as possible, the language is able to manipulate statistical data at an abstract/conceptual level, independently of the IT representation used to store or exchange the data observations (e.g. files, tables, xml tags), so operating on abstract (from IT) model artefacts to produce other abstract (from IT) model artefacts
 - It references IM objects and does not use direct references to IT objects
- 194 ⇒ The language is intuitive and friendly (users should be able to define and understand validations and transformations as easily as possible), so the syntax is:
 - Designed according to mathematics, which is a universal knowledge;
- 197 Expressed in English to be shareable in all countries;
- 198 As simple, intuitive and self-explanatory as possible;
- 199oBased on common mathematical expressions, which involve "operands"200operated on by "operators" to obtain a certain result;
 - Designed with minimal redundancies (e.g. possibly avoiding operators specifying the same operation in different ways without concrete reasons).
- 203 ⇒ The language is oriented to statistics, and therefore it is capable of operating on
 204 statistical objects and envisages the operators needed in the statistical processes and
 205 in particular in the data validation phases, for example:
 - Operators for data validations and edit;
- 207 Operators for aggregation, including according to hierarchies;
- 208 Operators for dimensional processing (e.g. projection, filter);
- At a later stage, operators for time series processing (e.g. time shift, change of periodicity, moving average, seasonal adjustment, correlation) operators for statistics (e.g. aggregation, mean, median, percentiles, variance, indexes, correlation, sampling, inference, estimation);

213 Integrated approach

215

216

232

233

234

- - VTL has no dependencies on the subject matter (the data content);
 - VTL is able to manipulate statistical data in relation to their structure.
- 217 ⇒ The language is suitable for the various typologies of data of a statistical environment
 218 (for example dimensional data, survey data, registers data, micro and macro,
 219 quantitative and qualitative) and is supported by an information model (IM) which
 220 covers these typologies;
- 221 o The IM allows the representation of the various typologies of data of a statistical environment at a conceptual/logical level (in a way abstract from IT and from the physical storage);
- 224oThe various typologies of data are described as much as possible in an225integrated way, by means of common IM artefacts for their common aspects;
- The principle of the Occam's razor is applied as an heuristic principle in designing the conceptual IM, so keeping everything as simple as possible or, in other words, unifying the model of apparently different things as much as possible.
- 230 ⇒ The language (and its IM) is independent of the phases of the statistical process and usable in any one of them;
 - Operators are designed to be independent of the phases of the process, their syntax does not change in different phases and is not bound to some characteristic restricted to a specific phase (operators' syntax is not aware of the phase of the process);
- In principle, all operators are allowed in any phase of the process (e.g. it is possible to use the operators for data validation not only in the data collection but also, for example, in data compilation for validating the result of a compilation process; similarly it is possible to use the operators for data calculation, like the aggregation, not only in data compilation but also in data validation processes);
- 242oBoth collected and calculated data are equally permitted as inputs of a243calculation, without changes in the syntax of the operators/expression;
- Collected and calculated data are represented (in the IM) in a homogeneous
 way with regards to the metadata needed for calculations.
- VTL, like any consistent language, relies on a specific information model, as it operates on the VTL IM artefacts to produce other VTL IM artefacts. In principle, a language cannot be applied as-is to another information model (e.g. SDMX, DDI, GSIM); this possibility exists only if there is a unambiguous correspondence between the artefacts of those information models and the VTL IM (that is if their artefacts correspond to the same mathematical notion);
- 253 o The goal of applying the language to more models/standards is achieved by using a very simple, generic and conceptual Information Model (the VTL IM),

- 255and mapping this IM to the models of the different standards (SDMX, DDI,256GSIM, ...); to the extent that the mapping is straightforward and unambiguous,257the language can be inherited by other standards (with the proper258adjustments);
- 259 • To achieve an unambiguous mapping, the VTL IM is deeply inspired by the GSIM IM and uses the same artefacts when possible¹; in fact, GSIM is designed 260 to provide a formal description of data at business level against which other 261 262 information models can be mapped; moreover, loose mappings between GSIM and SDMX and between GSIM and DDI are already available²; a very small 263 subset of the GSIM artefacts is used in the VTL IM in order to keep the model 264 and the language as simple as possible (Occam's razor principle); these are the 265 artefacts strictly needed for describing the data involved in Transformations, 266 their structure and the variables and value domains; 267
- 268 o GSIM artefacts are supplemented when needed, with other artefacts that are necessary for describing calculations; in particular, the SDMX model for Transformations is used;
- As mentioned above, the definition of the VTL IM artefacts is based on mathematics and is expressed at an abstract user level.

273 Active role for processing

- 274 ⇒ The language is designed to possibly drive in an active way the execution of the calculations (in addition to documenting them)
- 276 ⇒ For the purpose above, it is possible either to implement a calculation engine that
 277 interprets the VTL and operates on the data or to rely on already existing IT tools (this
 278 second option requires a translation from the VTL to the language of the IT tool to be
 279 used for the calculations)
- 280 ⇒ The VTL grammar is being described formally using the universally known Backus
 281 Naur Form notation (BNF), because this allows the VTL expressions to be easily
 282 defined and processed; the formal description allow the expressions:
 - To be automatically parsed (against the rules of the formal grammar); on the IT level, this requires the implementation of a parser that compiles the expressions and checks their correctness;
- 286
 287
 288
 To be automatically translated from the VTL to the language of the IT tool to be used for the calculation; on the IT level, this requires the implementation of a proper translator;
- To be automatically translated from one VTL version to another, e.g. following
 an upgrade of the VTL syntax; on the IT level, this requires the implementation
 of a proper translator also.

283

¹ See the next section (VTL Information Model) and the section "Relations with the GSIM Information model"

² See at: <u>http://www1.unece.org/stat/platform/display/gsim/GSIM+and+standards;</u>

- 292 \Rightarrow The inputs and the outputs of the calculations and the calculations themselves are 293 artefacts of the IM 294 • This is a basic property of any robust language because it allows calculated 295 data to be operands of further calculations; 296 If the artefacts are persistently stored, their definition is persistent as well; if 0 the artefacts are non-persistently stored (used only during the calculation 297 298 process like input from other systems, intermediate results, external outputs) 299 their definition can be non-persistent; 300 Because the definition of a calculation needs the data structure definition of its input artefacts, the latter must be available when the calculation is defined; 301 302 • The VTL is designed to make the data structure of the output of a calculation 303 deducible from the calculation algorithm and from the data structure of the 304 operands (this feature ensures that the calculated data can be defined according to the IM and can be used as operands of further calculations); 305 306 • In the IT implementation, it is advisable to automate (as much as possible) the 307 structural definition of the output of a calculation, in order to enforce the consistency of the definitions and avoid unnecessary overheads for the 308 definers. 309 310 \Rightarrow The VTL and its information model make it possible to check automatically the overall 311 consistency of the definition of the calculations, including with respect to the artefact of the IM, and in particular to check: 312 313 • the correctness of the expressions with respect to the syntax of the language 314 • the integrity of the expressions with respect to their input and output artefacts 315 and the corresponding structures and properties (for example, the input 316 artefacts must exist, their structure components referenced in the expression 317 must exist, qualitative data cannot be manipulated through quantitative operators, and so on) 318 319 • the consistency of the overall graph of the calculations (for example, there 320 should not be cycles in the sequence of calculations in order to avoid that the result of a calculation goes as input to the same calculation, so producing 321 322 unpredictable and erroneous results); Independence of IT implementation 323 324
- 324 ⇒ According to the "user orientation" above, the language is designed so that users are
 325 not required to be aware of the IT solution;
- 326oTo use the language, the users need to know only the abstract view of the data327and calculations and do not need to know the aspects of the IT328implementation, like the storage structures, the calculation tools and so on.
- 329 ⇒ The language is not oriented to a specific IT implementation and permits many
 330 possible different implementations (this property is particularly important in order to
 331 allow different institutions to rely on different IT environments and solutions);

- On the technical level, the connection between the user layer and the IT layer
 is left to the specific IT implementations;
 - The VTL approach favours effective IT implementations that decouple the user layer and the IT layer.

336 ⇒ The language does not require the awareness of the physical data structure; the
 337 operations on the data are specified according to the conceptual/logical structure,
 338 and so are independent of the physical structure; this ensures that the physical
 339 structure may change without necessarily affecting the conceptual structure and the
 340 user expressions;

- 341 o Data having the same conceptual/logical structure may be accessed using the same statements, even if they have different IT structures;
- 343oThe VTL provides for commands for data store and retrieve at a344conceptual/logical level; the mapping and the conversion between the345conceptual and the physical structures of the data is left to the IT346implementation (and users need not be aware of it);
- 347 o By mapping the user and the IT data structures, the IT implementations can make it possible to store/retrieve data in/from different IT data stores (e.g. relational databases, dimensional databases, xml files, spread-sheets, traditional files);
- 351 ⇒ The language does not require the awareness of the IT tools used for the calculations
 352 (e.g. routines in a programming language, statistical packages like R, SAS, Mathlab,
 353 relational databases (SQL), dimensional databases (MDX), XML tools,...);
 - The syntax of the VTL is independent of existing IT calculation tools;
- 355oOn the IT level, this may require a translation from the VTL to the language of356the IT tool to be used for the calculation;
- 357 o By implementing the proper translations at the IT level, institutions can use different IT tools to execute the same algorithms; moreover, it is possible for the same institution to use different IT tools within an integrated solution (e.g. 360 to exploit different abilities of different tools);
- 361 o VTL instructions do not change if the IT solution changes (for example
 362 following the adoption of another IT tool), so avoiding impacts on users as
 363 much as possible;

364 Extensibility, customizability

- 365 ⇒ It is possible to build and extend the language gradually, enriching the available
 366 operators according to the evolution of the business needs, so progressively making
 367 the language more powerful;
- 368 ⇒ In addition, it is possible to call external routines of other languages/tools, provided
 369 that they are compatible with the IM; this requisite is aimed to fulfil specific
 370 calculation needs without modifying the operators of the language, so exploiting the
 371 power of the other languages/tools if necessary for specific purposes

334

335

- 372•The external routines should be compatible with, and relate back to, the
conceptual IM of the calculations as for its inputs and outputs, so that the
integrity of the definitions is ensured
- 375oThe external routines are not part of the language, so their use might be376subject to some limitations (e.g. it might be impossible to parse them as if they377were operators of the language)
- 378•The use of external routines has some drawbacks, because it may obviously
compromise the IT implementation independence, the abstraction and the
user orientation; therefore external routines should be used only for specific
needs and in limited cases, whereas widespread and generic needs should be
fulfilled through the operators of the language;
- 383 ⇒ Nothing can prevent the Organizations adopting the VTL from extending it by defining customized parts, on their own total responsibility and charge, in order to improve the 384 385 standard language for their specific purposes (e.g. for supporting possible algorithms not permitted by the standard part); also the customized parts must be compliant with 386 387 the VTL IM and the VTL core assumptions (adopting Organizations are totally in charge of any possible maintenance activity deriving from VTL modifications); such 388 389 extensions however are not recommended because they can compromise the 390 exchange of validation rules and the use of common tools.
- 391 Language effectiveness
- 392 \Rightarrow The language is oriented to give full support to the various typologies of data of a 393 statistical environment (for example dimensional data, survey data, registers data, 394 micro and macro, quantitative and qualitative, ...) described as much as possible in a 395 coherent way, by means of common IM artefacts for their common aspects, and 396 relying on mathematical notions, as mentioned above. The various types of statistical data are considered as mathematical functions, having independent variables 397 (Identifiers) and dependent variables (Measures, Attributes³), whose extensions can 398 399 be thought as logical tables (DataSets) made of rows (Data Points) and columns 400 (Identifiers, Measures, Attributes).
- 401 ⇒ The language supports operations on the Data Sets (i.e. mathematical functions) in
 402 order to calculate new Data Sets from the existing ones, on the structure components
 403 of the Data Sets (Identifiers, Measures, Attributes), on the Data Points.
- 404 ⇒ The algorithms are specified by means of mathematical expressions which compose
 405 the operands (Data Sets, Components ...) by means of operators (e.g. +,-,*,/,>,<) to
 406 obtain a certain result (Data Sets, Components ...);
- 407 ⇒ The validation is considered as a kind of calculation having as an operand the Data Set 408
 408 to be validated and producing a Data Set containing the outcome of the validation (typically having values "true" and "false" in the measure, respectively for successful 410 and unsuccessful validation); being a Data Set, the result of the validation can be 411 further processed (it can be input of further calculations);

³ The Measures bear information about the real world and the Attributes about the Data Set or some part of it.

- 412 ⇒ Calculations on multiple measures are supported, as well as calculations on the attributes of the Data Sets and calculations involving missing values;
- 414 ⇒ The operations are intended to be consistent with the historical changes of the artefacts (e.g. of the code lists, of the hierarchies ...), so allowing a proper behaviour for each reference period; the support to this aspect is left to the standards adopting the VTL (e.g. SDMX, DDI ...) because different standards may represent historical changes in different ways;
- 419 ⇒ The language is ready to allow different algorithms for different reference times
 420 (feature to be implemented at a later stage);
- 421 ⇒ the VTL operators are generally "modular", meaning that it is possible to compose
 422 multiple operators in a single expression; in other words, an operator can have an
 423 expression as operand, so obtaining a new expression, and this can be made
 424 recursively;
- 425 ⇒ The final and the intermediate results of a calculation can be permanently stored (or not) according to the needs;
- 427 \Rightarrow Multiple results may be calculated by means of multiple expressions.

429 VTL Information Model

430 Generic Model for Data and their structures

This Section provides a formal model for the structure of data as operated on by theValidation and Transformation Language (VTL).

433 The purpose is to provide a formal description of data at business level against which other information models (IMs) can be mapped, to facilitate the implementation of VTL with other 434 standards like SDMX, DDI and possibly others. This is the same purpose as the Generic 435 Statistical Information Model (GSIM) and, consequently, this formal model uses the GSIM 436 artefacts as much as possible (GSIM 1.1 version)⁴. Besides, GSIM already provides a first 437 mapping with SDMX and DDI that can be used for the technical implementation⁵. Note that the 438 description of the GSIM 1.1 classes and relevant definitions can be consulted in the "Clickable 439 440 GSIM" of the UNECE site⁶.

- Some slight differences between this model and GSIM are due to the fact that in the VTL IM
 both unit and dimensional data are considered as mathematical functions having independent
 and dependent variables and are treated in the same way.
- 443 and dependent variables and are treated in the same way.

For each Unit (e.g. a person) or Group of Units of a Population (e.g. groups of persons of a certain age and civil status), identified by means of the values of the independent variables (e.g. either the "person id" or the age and the civil status), a mathematical function provides for the values of the dependent variables, which are the properties to be known (e.g. the revenue, the expenses ...).

A mathematical function can be seen as a logical table made of rows and columns. Each
column holds the values of a variable (either independent or dependent); each row holds the
association between the values of the independent variables and the values of the dependent
variables (in other words, each row is a single "point" of the function).

This way, the manipulation of any kind of data (unit and dimensional) is brought back to the manipulation of very simple and well-known objects, which can be easily understood and managed by users. According to these assumptions, there would be no more need to distinguish between unit and dimensional data; nevertheless such a distinction is maintained here in order to make it easier to map the VTL IM to the GSIM IM and, through GSIM, to the DDI and SDMX models.

459 Starting from this assumption, each mathematical function (logical table) may be defined as a 460 GSIM Data Set and its structure as a GSIM Data Structure, having Identifier, Measure and

⁴ See also the section "Relations with the GSIM Information model"

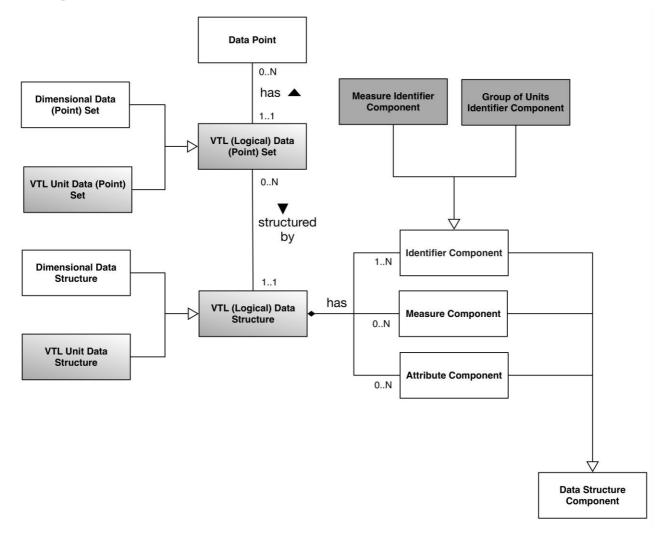
⁵ For the GSIM – DDI and GSIM – SDMX mappings, see also the relationships between GSIM and other standards at the UNECE site <u>http://www1.unece.org/stat/platform/display/gsim/GSIM+and+standards</u>. About the mapping with SDMX, however, note that here it is assumed that the SDMX artefacts Data Set and Data Structure Definition may represent both dimensional and unit data (not only dimensional data) and may be mapped respectively to the VTL artefacts Data Set and Data Structure.

⁶ Hyperlink "<u>http://www1.unece.org/stat/platform/display/GSIMclick/Clickable+GSIM</u>"

461 Attribute Components. The Identifier components are the independent variables of the 462 function, the Measures and Attribute Components are the dependent variables. Obviously the 463 GSIM artefacts "Data Set" and "Data Set Structure" have to be strictly interpreted as **logical** 464 **artefacts** on a mathematical level, not necessarily corresponding to physical data sets and 465 physical data structures.

- 466 As earlier pointed out, in respect to GSIM this assumption leads to a representation that is
- identical for the dimensional data and very similar for the unit data, as described below. The
- same names as in GSIM are used for the Artefacts, the "VTL" prefix is applied to the Artefact
- that are very similar to the GSIM ones but not exactly corresponding.

470 ER diagram - Data model



- 471
- 472
- 473 White box: same artefact as in GSIM 1.1
- 474 Light grey box: similar to GSIM 1.1
- 475 Dark grey box: additional detail (in respect to GSIM 1.1)
- 476

477 Explanation of the Diagram

478 VTL (Logical) Data (Point) Set: a mathematical function (logical table) that describes some 479 properties of some groups of units of a population. In general, the groups of units may be 480 composed of one or more units. For unit data, each group is composed of a single unit. For dimensional data, each group may be composed of any number of units. A VTL Data Set is 481 considered as a logical set of observations (Data Points) having the same structure and the 482 same general meaning, independently of the possible physical representation or storage. This 483 484 artefact is similar to the "Data Set" in GSIM. In particular, the GSIM Data Set may be a GSIM 485 Dimensional Data Set or a GSIM Unit Data, while the VTL Data Set may be:

- 486 Dimensional Data (Point) Set: a kind of (Logical) Data Set describing groups of units
 487 of a population that may be composed of many units. This artefact is the same as the
 488 GSIM Dimensional Data Set.
- 489VTL Unit Data (Point) Set: a kind of (Logical) Data Set describing single units of a490population. This is similar to GSIM because the VTL Unit Data Set is the same as the491Unit Data Record in GSIM, which has its own structure and can be thought of as a492mathematical function. The difference is that the VTL Unit Data Set takes the place of493the GSIM Unit Data Set, which is omitted because it cannot be considered as a494mathematical function: in fact it can have many GSIM Unit Data Records with different495structures.
- 496 Data Point: a single value of the function, i.e. a single association between the values of the
 497 independent variables and the values of the dependent variables. A Data Point corresponds to
 498 a row of the table that describes the function. This artefact is the same as the GSIM Data Point.
- 499 VTL (Logical) Data Structure: the structure of a mathematical function, having independent 500 and dependent variables. The independent variables are called "Identifier components", the dependent variables are called either "Measure Components" or "Attribute Components". The 501 502 distinction between Measure and Attribute components is based on their meaning: the 503 Measure Components give information about the real world, while the Attribute components 504 give information about the function itself. This artefact is similar to the Data Structure in 505 GSIM. In particular, the GSIM Data Structure may be a Dimensional Data Structure or a Unit Data Structure, while the VTL Data Structure may be: 506
- 507**Dimensional Data Structure**: the structure of (0..n) Dimensional Data Sets. This508artefact is the same as in GSIM.
- 509VTL Unit Data Structure: the structure of (0..n) Unit Data Sets. This is similar to GSIM510because the VTL Unit Data Structure is the same as the Logical Record in GSIM, which511corresponds to a single structure. The difference is that the VTL Unit Data Structure512takes the place of the GSIM Unit Data Structure, which is omitted because it cannot be513considered as the structure of a mathematical function: in fact it can have many Logical514Records with different structures.
- 515 Data Structure Component: any component of the data structure, which can be either an
 516 Identifier, or a Measure, or an Attribute Component. This artefact is the same as in GSIM.
- 517Identifier Component (or simply Identifier): a component of the data structure that is518an independent variable of the function. This artefact is the same as in GSIM. On the519other hand, the following distinction is a detail that does not exist in GSIM, needed to

- 520 distinguish proper Identifier Components and possible Identifiers Components used in 521 some cases to identify the measures:
- 522 Group of Units Identifier Component: a "proper" Identifier Component that contributes to identify the groups of units (composed of either single or many 523 units) that the function describes. 524
- 525 Measure Identifier Component: an Identifier Component that contributes to identify the measures of the function when more measures are conveyed 526 through the same Measure Component. This artefact corresponds to the SDMX 527 Measure Dimension. 528
- 529 Measure Component (or simply Measure): a component of the data structure that is a dependent variable of the function and gives information about the real world. This 530 531 artefact is the same as in GSIM.
- 532 Attribute Component (or simply Attribute): a component of the data structure that is 533 a dependent variable of the function and gives information about the function itself. This artefact is the same as in GSIM. 534
- 535 **Examples**
- 536 As a first simple example, let us consider the following table:

537

Production of the American Countries

538	Ref.Date	Country	Meas.Name	Meas.Value	Status
539	2013	Canada	Population	50	Final
540	2013	Canada	GNP	600	Final
541	2013	USA	Population	250	Temporary
542	2013	USA	GNP	2400	Final
543					
544	2014	Canada	Population	51	Unavailable
	2014	Canada	GNP	620	Temporary
545					
546					

546

552

553

554

555

547 The whole table is equivalent to a proper mathematical function, in fact its rows have the 548 same structure (in term of columns). The Table can be defined as a Data Set, whose name can 549 be "Production of the American Countries". Each row of the table is a Data Point belonging to 550 the Data Set. The Data Structure of this Data Set has five Data Structure Components:

- 551 Reference Date (Identifier Component) •
 - (Identifier Component) • Country
 - Measure Name (Measure Identifier Component) •
 - (Measure Component) Measure Value
 - Status (Attribute Component)

556 As a second example, let us consider the following physical table, in which the symbol "###"

denotes cells that are not allowed to contain a value. 557

Institutional Unit Data

558

559	Row Type	I.U. ID	Ref.Date	I.U. Name	I.U. Sector	Assets	Liabilities
560							
561	I	A	###	AAAAA	Private	###	###
562	II	А	2013	###	###	1000	800
563	II	А	2014	###	###	1050	750
564	I	В	###	BBBBB	Public	###	###
565	II	В	2013	###	###	1200	900
566	II	В	2014	###	###	1300	950
567	I	С	###	ссссс	Private	###	###
568	II	С	2013	###	###	750	900
569	II	С	2014	###	###	800	850
570							

571 This table is not equivalent as a whole to a proper mathematical function because its rows (i.e. 572 the Data Points) have different structures (in term of allowed columns). However it is easy to 573 recognize that there exist two possible structures (corresponding to the Row Types I and II), 574 so that the original table can be split in the following ones:

575	Row Type I - I	nstitutional Uni	t register	
576	I.U. ID	I.U. Name	I.U. Sector	
577	А	AAAA	Private	
578	В	BBBBB	Public	
579	С	ссссс	Private	
580	•••			
581	Row Type II - I	Institutional Un	it Assets and Liabilitie	S

582	I.U. ID	Ref.Date	Assets	Liabilities
583	А	2013	1000	800
584	А	2014	1050	750
585	В	2013	1200	900
586	В	2014	1300	950
587	С	2013	750	900
588	С	2014	800	850
589				

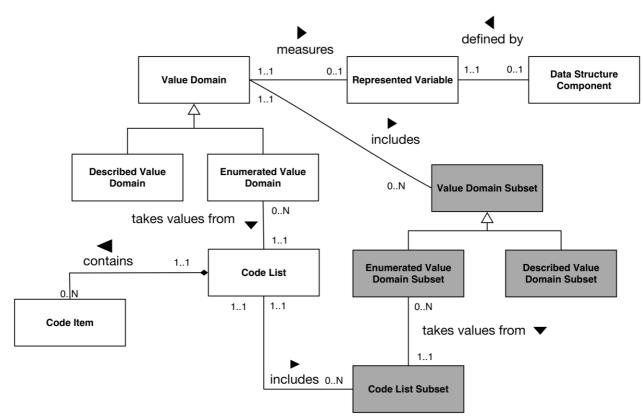
Each one of these two tables corresponds to a mathematical function and can be represented

591 like in the first example above.

- In correspondence to one physical table (the former) there are two logical tables (the latter), so that the definitions will be the following ones: 592
- 593
- 594 **Data Set 1**: *Record type I - Institutional Units register*

595 596 597 598 599	Data Structure 1: • I.U. ID • I.U. Name • I.U. Sector	(Identifier Component) (Measure Component) (Measure Component)
600	Data Set 2: Record type	II - Institutional Units Assets and Liabilities
601 602 603 604 605	 Data Structure 2: I.U. ID Reference Date Assets Liabilities 	(Identifier Component) (Identifier Component) (Measure Component) (Measure Component)
606		

608 Generic Model for Variables and Value Domains



609 ER diagram – Variable and Value domain model

- 610
- 611 Whitebox: same as in GSIM 1.1
- 612 Dark grey box: additional detail (in respect to GSIM 1.1)
- 613

614 Explanation of the Diagram

615 **Data Structure Component**: see the explanation already given above, in the data model 616 section.

617 **Represented Variable**: a characteristic of a statistical population (e.g. the country of birth) 618 represented in a specific way (e.g. through the ISO code). This artefact is the same as in GSIM.

619 Value Domain: the domain of the allowed values for a variable. This artefact is the same as in 620 GSIM. An important characteristic of the Value Domain is the data type (e.g. String, Numeric, 621 Integer, Boolean, Date), which is the type that any Value of the Value Domain must 622 correspond to.

- 623 **Described Value Domain**: a Value Domain defined by a criterion (e.g. the domain of 624 the positive integers). This artefact is the same as in GSIM.
- 625 **Enumerated Value Domain**: a Value Domain defined by enumeration of the allowed 626 values (e.g. domain of ISO codes of the countries). This artefact is the same as in GSIM.

- 627 **Code List**: a list of allowed codes (values) of an Enumerated Value Domain, with associated
- 628 categories (e.g. the list of the ISO codes of the countries, each one associated with the name of
- 629 the country). This artefact is the same as in GSIM.
- 630 The following artefacts are aimed to represent possible subsets of the GSIM Value Domains and
- 631 Code Lists. This is needed for validation purposes, because very often not all the values of the
- 632 Value Domain are allowed, but only a subset of them (e.g. not all the countries but only the
- 633 European countries). Although this detail does not exist in GSIM, these artefacts are fully
- 634 compliant with the GSIM artefacts described above, representing Domains and Code Lists:
- 635 Value Domain Subset: a subset of the domain of the allowed values for a variable. This
 636 artefact does not exist in GSIM, however it is compliant with the GSIM Value Domain. A
 637 Value Domain Subset has the same data type as its Value Domain.
- 638**Described Value Domain Subset**: a described (defined by a criterion) subset of639a Value Domain (e.g. the countries having more than 100 million inhabitants,640the integers between 1 and 100). This artefact does not exist in GSIM, however641it is compliant with the GSIM Described Value Domain.
- 642 Enumerated Value Domain Subset: an enumerated subset of a Value Domain
 643 (e.g. the enumeration of the European countries). This artefact does not exist in
 644 GSIM, however it is compliant with the GSIM Enumerated Value Domain.
- 645 **Code List Subset**: the list of the codes of an Enumerated Value Domain Subset (e.g. the 646 list of the ISO codes of the European countries). This artefact does not exist in GSIM, 647 however is consistent with the GSIM Code List. The Code List Subset enumerates only 648 the codes and does not associate the categories (e.g. the names of the countries), 649 because the latter are already maintained in the Code List artefact (which contains all 650 the possible codes with the associated categories).

- 652 Generic Model for Transformations
- The purpose of this section is to provide a formal model for describing the validation andtransformation of the data.
- A transformation is assumed to be an algorithm to produce a new model artefact (typically a
- Data Set) starting from existing ones. It is also assumed that the data validation is a particular
- 657 case of transformation, therefore the term "transformation" is meant to be more general and658 to include the validation case as well.
- This model is essentially derived from the SDMX IM⁷, as DDI and GSIM do not have an explicit transformation model at the moment⁸. In its turn, the SDMX model for Transformations is similar in scope and content to the Expression metamodel that is part of the Common Warehouse Metamodel (CWM)⁹ developed by the Object Management Group (OMG).
- The model represents the user logical view of the definition of algorithms by means of expressions. In comparison to the SDMX and CWM models, some more technical details are omitted for the sake of simplicity, including the way expressions can be decomposed in a tree of nodes in order to be executed (if needed, this detail can be found in the SDMX and CWM specifications).
- 668 The basic brick of this model is the notion of a Transformation.
- A Transformation specifies the algorithm to obtain a certain artefact of the VTL information
 model, which is the result of the Transformation, starting from other existing artefacts, which
 are its operands.
- Normally the artefact produced through a Transformation is a Data Set (as usual considered at a logical level as a mathematical function). Therefore, a Transformation is mainly an algorithm for obtaining a derived Data Set starting from already existing ones.
- 675 The general form of a Transformation is the following:

677 ":=" is the assignment operator, meaning that the result of the evaluation of *expression* in the 678 right-hand side is assigned to the *variable parameter* in the left-hand side, which is the a-679 priori unknown output of *expression* (typically a Data Set).

- In turn, the *expression* in the right-hand side composes some operands (e.g. some input Data
 Sets) by means of some operators (e.g. sum, product ...) to produce the desired results (e.g.
- 682 the validation outcome, the calculated data).
- 683 For example: $D_r := D_1 + D_2$ (D_r , D_1 , D_2 are assumed to be Data Sets)

 ⁷ The SDMX specification can be found at <u>http://sdmx.org/wp-content/uploads/2011/08/SDMX 2-1-1 SECTION 2 InformationModel 201108.pdf</u> (see package 13 - "Transformations and Expressions").

⁸ The Transformation model described here is not a model of the processes, like the ones that both SDMX and GSIM have. The mapping between the VTL Transformation and the Process models is not covered by the present document, and will be addressed in a separate work task with contributions from several standards experts.

⁹ This specification can be found at <u>http://www.omg.org/cwm</u>.

- 684 In this example the measure values of the Data Set D_r is calculated as the sum of the measure 685 values of the Data Sets D_1 and D_2 .
- 686 A validation is intended to be a kind of Transformation. For example, the simple validation 687 that $D_1 = D_2$ can be made through an "If" operator, with an expression of the type:

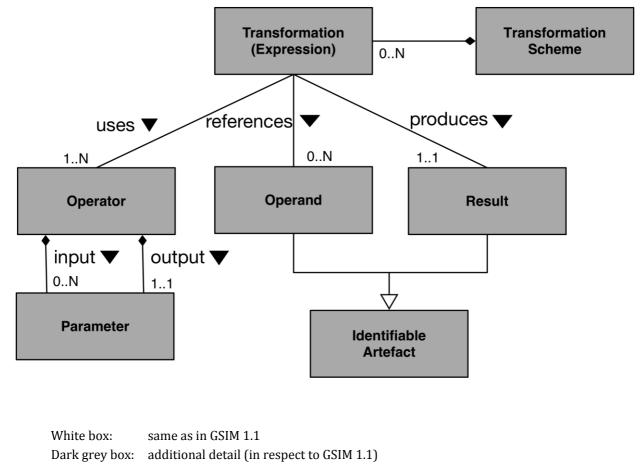
688
$$D_r$$
 := If $(D_1 = D_2$, then "true", else "false")

689 In this case, the Data Set D_r would have a Boolean measure containing the value "true" if the 690 validation is successful and "false" if it is unsuccessful.

These are only fictitious examples for explanation purposes. The general rules for the composition of Data Sets (e.g. rules for matching their Data Points, for composing their measures ...) are described in the sections below, while the actual Operators of the VTL are described in the Part 2.

- The *expression* in the right-hand side of a Transformation must be written according to a formal language, which specifies the list of allowed operators (e.g. sum, product ...), their syntax and semantics, and the rules for composing the expression (e.g. the default order of execution of the operators, the use of parenthesis to enforce a certain order ...). The Operators of the language have Parameters¹⁰, which are the a-priori unknown inputs and output of the operation, characterized by a given role (e.g. dividend, divisor or quotient in a division).
- Note that this generic model does not specify the language to be used. As a matter of fact, not only the VTL but also other languages might be compliant with this specification, provided that they manipulate and produce artefacts of the information model described above. However the VTL has been agreed as the standard language to define and exchange validation and transformation rules among different organizations.
- Also note that this generic model does not actually specify the operators to be used in the language. Therefore, the VTL may evolve and may be enriched and extended.
- 708 In the practical use of the language, Transformations can be composed one with another to 709 obtain the desired outcomes. In particular, the result of a Transformation can be an operand 710 of other Transformations, in order to define a sequence of calculations as complex as needed.
- Moreover, the Transformations can be grouped into Transformations Schemes, which are sets
 of transformations meaningful to the users. For example a Transformation Scheme can be the
 set of transformations needed to obtain some specific meaningful results, like the validations
 of one or more Data Sets.
- A set of Transformations takes the structure of a graph, whose nodes are the model artefacts (usually Data Sets) and whose arcs are the links between the operands and the results of the single Transformations. This graph is directed because the links are directed from the operands to the results and is acyclic because it should not contain cycles (like in the spread-
- sheets), otherwise the result of the Transformations might become unpredictable.
- 720

¹⁰ The term is used with the same meaning of "argument", like usual in computer science.



(All these artefacts match the SDMX artefact having the same name; however the identifiable artefacts areintended to be the ones of the VTL model)

728

722 723 724

725

729 Explanation of the diagram

Transformation: the basic element of the calculations, which consists in a statement which
assigns the outcome of the evaluation of an Expression to an Identifiable Artefact of the
Information model; the Transformation artefact is the same as in SDMX;

Expression: a finite combination of symbols that is well-formed according to the syntactical rules of the language; the goal of an Expression is to compose some Operands in a certain order by means of the Operators of the language in order to obtain the desired result; therefore the symbols of the Expression designate Operators, Operands and the order of application of the Operators (e.g. the parenthesis); an expression is defined as a string and is a property of a Transformation, as in SDMX;

Transformation Scheme: a set of Transformations aimed to obtain some meaningful results
for the user (like the validation of one or more Data Sets); the Transformation Scheme may be
also considered as a VTL program; this artefact is the same as in SDMX;

742 **Operator**: the specification of an operation to be performed on some Operands (e.g. +, -, *, /);
743 this artefact is the same as in SDMX;

- 744 **Parameter**: a-priori unknown input or output of an Operator, having a definite role in the
- operation (e.g. dividend, divisor or quotient for the division) and corresponding to a certain
- 746 type of artefact (e.g. a "Data Set", a "Data Structure Component" ...), the Parameter artefact is
- the same as in SDMX;
- 748 **Operand**: a specific Identifiable Artefact referenced in the expression as an input (e.g. a specific input Data Set); the distinction between Operand and Result is not explicit in SDMX;
- **Result**: a specific Identifiable Artefact to which the result of the expression is assigned (e.g.
 the calculated Data Set); the distinction between Operand and Result is not explicit in SDMX;
- 752 Identifiable Artefact: an Identifiable Artefact of the VTL information model (e.g. a Data Set, a
 753 Data Structure Component); this artefact is the same as in SDMX;
- 754 Note that with regards to the SDMX Transformation and Expression Model, some artefacts are 755 intentionally not shown here, essentially to avoid more technical details (i.e. the 756 decomposition of the operations in the Expression, described in SDMX by means of the ExpressionNode and its sub-types ReferenceNode, ConstantNode, OperatorNode). For this 757 758 reason, in the diagram above, the Transformation references Operators and Artefacts 759 (through its Expression). On the technical implementation perspective, however, the model 760 would be the same as the SDMX one (except some details that are specific to the SDMX 761 context).

762 Example

763 Imagine that D_1 , D_2 and D_3 are Data Sets containing information on some goods, specifically: 764 D_1 the stocks of the previous date, D_2 the flows in the last period, D_3 the current stocks. 765 Assume that it is desired to check the consistency of the Data Sets using the following 766 statement:

767 D_r := If $((D_1 + D_2) = D_3$, then "true", else "false")

- 768 In this case:
- The Transformation may be called "Consistency check between stocks and flows" and isformally defined through the statement above.

771	٠	D_r	is the Result
772	٠	D_1 , D_2 and D_3	are the Operands
773	٠	If $((D_1 + D_2) = D_3$, then "true", else "false")	is the Expression
774	٠	":=", "If", "+", "="	are the Operators

Each operator has some predefined parameters, for example in this case:

776 777 778 779 780	• • •	input parameters of "+": output parameters of "+": input parameters of "=": output parameter of "=": input parameters of "If":	two numeric Data Sets (to be summed) a numeric Data Sets (resulting from the sum) two Data Sets (to be compared) a Data Set (resulting from the comparison) an Expression defining a condition, i.e. $(D_1+D_2)=D_3$
781	٠	output parameter of "If":	a Data Set (as resulting from the "then", "else" clauses)
782			

783 Persistency and Identification of the artefacts of the model

- The artefacts of the model can be either persistent or non-persistent. An artefact is persistentif it is permanently stored, and vice-versa.
- A persistent artefact exists externally independently of a VTL program, while a non-persistentartefact exists only within a VTL program.

The VTL grammar provides for the identification of the non-persistent artefacts (see the section about the conventions for the grammar of the language) and leaves the accurate definition of the identification mechanism of the persistent artefacts to the standards adopting the VTL (e.g. SDMX, DDI ...)¹¹.

- However, the VTL aims at promoting international sharing of rules, which should have a clear
 identification. Therefore, VTL just gives some minimum requirements about the structure of
 this universal identifier, assuming that the standards adopting the VTL will ensure that the
 identifier of a persistent artefact is unique.
- 796 In practice, the VTL considers that many definers need to operate independently and 797 simultaneously (e.g. many organizations, units,...), so that they should be made independent 798 as much as possible in assigning names to the artefacts, making sure that nevertheless the 799 resulting names are unique.
- 800 Therefore, VTL foresees:
- the Name of the artefact (a generic string), which is unique in the environment of the definer;
- an optional Namespace (generic string beginning with an alphabetic character) which is a supplementary qualifier that identifies the environment in which the artefact Name is assumed to be unique, to avoid name conflicts.
- The Name of the artefact may be composite. For example, in case of versioned artefacts, the
 Name is assumed to contain the version as well. It is the responsibility of the definer to ensure
 that the artefact Names are unique in the environment.
- 809 The Namespace may be composite as well. For example, a composite structure may be useful
- 810 to make reference to environments and sub-environments. Notice that VTL does not provide
- 811 for a general mechanism to ensure that a Namespace is universally unique, which is left to the
- 812 standards implementing the VTL.
- 813 When the context is clear, as typically happens in validation, the Namespace can be omitted. 814 In other words, the Name of the artefact is always mandatory, while the Namespace is 815 required only for the operands that belong to a different Namespace than the Transformation.
- As intuitive, the Namespace may begin with the name of the institution ("maintenance agency" in SDMX terms). Assuming the dot (".") as separator character between environments and sub-environments, examples of possible Namespaces are:
- ESCB.analyis&insight
 - EuropeanStatisticalSystem.validation
- OECD.Stat

¹¹ Different standards may have different identification mechanisms.

- Unesco
- Bancaditalia.dissemination.public
- 824

The artefact identifier as a whole is also a string, composed of the concatenation of the Namespace – if needed – and the artefact Name, where the slash ("/") symbol is a typical and recommended choice (e.g. "NAMESPACE/NAME" for explicit Namespace definition or simply

- 828 "NAME" for referencing the default Namespace).
- 829

830 VTL core assumptions

The Validation and Transformation Language is based on two parts: the **core assumptions** and the **standard library of Operators**. The former specifies the general behaviour of the language, and is by default stable. The latter contains the standard set of Operators of the language, and can be gradually enriched following the evolution of the user needs. Possible new operators must obviously comply with the core assumptions.

- 836 The core assumptions include:
- The types of Operands and Results
- The operations on the Data Sets
- Storage and retrieval of the Data Sets
- The conventions for the grammar of the language

The core assumptions are explained in the following sections. The standard library of operators is described in the Part 2.

843 The Types of Operands and Results

844 The Data types of the VTL

The VTL assumes that operands and results belong to a data type, which influences the operations that can be applied on the data.

- 847 The instances of the various data types (i.e. the real objects of those types) are called *literals*.
- 848 The *basic data types* of the language are five: *String, Numeric, Integer, Boolean* and *Date.* They 849 are described in the following table.

	Basic data types
String	A sequence of one or more characters enclosed in double quotes ("). Examples of allowed literals for this data type are: "hello", "test", "x", "this is a string". Note that in the VTL syntax the double quotes are intended to be the standard ones ("), i.e. the same character to open and close the string, even if in this document and in the Part 2 the styled double quotes may be shown.
Numeric	 Fixed and floating point numbers, up to 38 digits of precision. At least the following numbers should be representable as numeric in implementations: Positive numbers in the range 1 x 10⁻¹³⁰ to 9.999 x 10¹²⁵ with up to 38 significant digits. Negative numbers from -1 x 10⁻¹³⁰ to 9.9999 x 10¹²⁵ with up to 38 significant digits. Zero (0). Positive (+Inf) and negative infinity (-Inf). The point (.) is used as the decimal separator and must be present in the literal. Examples of allowed literals for this type are: 1.0, 234.56, 456.45; also the scientific notation is allowed: 12.23E+12, 35.2E-150, -2E10+3, 0.0.

Integer	The basic signed integer type. At least 16 bit in size, although the actual size may vary by implementation. Examples of allowed literals for this type are: 2, 5, 7, 24, -14, 0.
Boolean	The Boolean data type. The allowed literals are <i>true</i> and <i>false</i> .
Date	A point-in-time value. The type stores the year, the month, the day, the hours the minutes and the seconds (after midnight). Date are in 24-hours format: YYYY-MM-DD HH24:MI:SS While the YYYY-MM-DD is mandatory, HH24:MI:SS is optional and, if omitted, 00:00:00 is implied. Examples of allowed literal values are: 2012-09-30, 2013-10-02, 2014-01-01 12:23:35. The format for Date literals is customizable, in the sense that specific supplementary formats may be used in implementations in addition to this one, if properly configured in the system. Alternate literals may also include the ones adopted by commercial systems for compatibility reasons, for example: date'2012-09-30'.

- 851 With reference to the VTL information model, the data type is a characteristic of the Value
- Domain. In turn, the data type of the Value Domain is inherited by its Values and its Subsets.
- A Represented Variable has the same data type of its Value Domain.
- A Structure Component has the same data type of the corresponding Represented Variable(i.e. the data type of its Value Domain).
- Also the Data Set has a data type, which is a "composite" one and corresponds to the set of thedata types of its Structure Components.
- A Transformation (Expression) has the data type of its result.
- In conclusion, a data type can be assigned to any artefact of the VTL model (either a basic or acomposite data type).
- 861 The Parameters of the VTL Operators
- As already mentioned, a Parameter is a generic input or output of an Operator and has a definite role in the operation (e.g. dividend, divisor or quotient for the division).
- A Parameter corresponds either to a certain type of artefacts of the information model or to some kind of constant value (for the sake of simplicity, the constants have not been described
- 866 in the IM).
- 867 The parameters corresponding to a type of artefacts of the IM are called variable parameters,
- because their values are not known beforehand (i.e. when the Expression is written and compiled) and can be considered as the "language variables". The types of variable parameter
- are the Data Set type, the Structure Component type (hereinafter simply Component), the
- 871 Value Domain Subset type and, possibly, other IM artefacts.
- 872 The parameters corresponding to constant values are called constant parameters, because
- their values are known beforehand (they are written directly in the expressions).

874 The instances of the various types of Parameters (i.e. the real objects of those types, both

875 variable and constants) are named *literals* (like the instances of the simple data types above).

The following table contains the main types of variable parameters.

	Types of variable Parameters
Dataset <t></t>	 A Data Set, having the composite data type T, which corresponds to the set of the data types of its Structure Components. A Data Set may be persistent or not. A persistent Data Set is permanently stored, i.e. maintained in a storage media and therefore exists also independently of a VTL program. A temporary Data Set is not stored and exists only within a VTL program. These sub-types of Datasets are specified by writing: PersistentDataset<t></t> TemporaryDataset<t></t>
Component <t></t>	A Structure Component having the data type T. A Structure component has the role of Identifier, Measure or Attribute Component, this role can be specified by writing: IdentifierComponent <t> MeasureComponent<t> AttributeComponent<t> Structure Components can be classified according to their Data Type as: String: Component<string> Numeric: Component<numeric> Integer: Component<integer> Boolean: Component<boolean> Date: Component<date> Allowed literals are the names of the Structure Components of the Data Sets, as defined in the IM. The membership (#) operator allows referencing specific Component_name (for a better description see the corresponding section in the Part 2). For the <i>dataset name</i> an alias can be used.</date></boolean></integer></numeric></string></t></t></t>
ValueDomainSubset <t></t>	<pre>A Value Domain Subset of data type T. Value Domain Subsets can be classified according to their Data Type as: String: ValueDomainSubset<string> Numeric: ValueDomainSubset<numeric> Integer: ValueDomainSubset<integer> Boolean: ValueDomainSubset<boolean> Date: ValueDomainSubset<date>)</date></boolean></integer></numeric></string></pre>

877

In addition to the IM artefacts, the Operators can also use constant values of the followingtypes (they have not been described in the IM for the sake of simplicity):

- Simple Constants (meaning scalar constants belonging to one of the basic data types)
- Sets of Constants (meaning unordered sets of constants having a common data type)
- Lists of Constants (meaning ordered sets of constants having a common data type)

	Types of constant Parameters
Constant <t></t>	<pre>A constant value of data type <t>. Constants can be classified according to their Data Type as: String: Constant<string> Numeric: Constant<numeric> Integer: Constant<integer> Boolean: Constant<boolean> Date: Constant<date>)</date></boolean></integer></numeric></string></t></pre>
ConstantSet <t></t>	An unordered collection, without duplicates, of Constants of the same type T. The round brackets "()" denote that the order is not significant. Examples of allowed literals: ("a","b","c","d"), (1,2,3,4), (1.2, 3.4, 0.0).
ConstantList <t></t>	An ordered collection of Constants of the same type T, enclosed in square brackets, which denotes that the order is significant. Examples of allowed literals: ["a","b","c","d"], [1,2,3,4], [1.2, 3.4, 0.0].

884 885

886 Type management and checking

The language does not have explicit operators for converting the type (typecasting).

888 It is envisaged that there will be "implicit upcasting" between the Integer and the Numeric 889 data types and between the corresponding types of Parameters. This means that wherever in 890 the language it is possible to use a Constant<Numeric>, a Constant<Integer> is allowed as 891 well. Similarly, wherever it is possible to use a Component<Numeric>, a Component<Integer> 892 is allowed as well. Obviously, the opposite is not allowed. In these cases, in the description of 893 the single Operators in the Part 2, the Numeric type is indicated, provided that there are no 894 particular constraints on using Integers.

The VTL is strongly typed, in the sense that any Parameter belongs to one of the possible types.

The various Operators have specific constraints in terms of number and types of Parameters(see the corresponding sections in the Part 2).

- Also a VTL Expression is assumed to correspond to a Parameter type, which is the type of itsoutput Parameter. The type of an Expression can be calculated at compile time.
- An Expression can be input of an Operator, provided that the Parameter type of the (result ofthe) Expression is compliant with the Operator constraints.
- 903 The Operators constraints in terms of number and types of Parameters are statically checked
 904 (at compile time) so that type errors are not possible at runtime. Moreover, only type-safe
 905 upcast conversion for Integers into Numerics is performed.
- 906 Type errors result in **compile time exceptions** preventing the Transformations from being 907 used (exchanged, executed ...).
- 908

909 The operations on the Data Sets

910 General rules

As already mentioned, normally the model artefact produced through a Transformation is a Data Set (considered at a logical level as a mathematical function). Therefore a *Transformation* is mainly an algorithm for obtaining a derived Data Set starting from already existing ones. As a matter of fact, the Data Set at the moment is the only type of Parameter that is possible to store permanently through a command of the language (see the Put section in the Part 2).

- 917 Let us call Data Set Operator a generic VTL Operator which produces a Data Set. If we assume 918 that *F* is a Data Set Operator, D_r is its result Data Set and $D_{i \ (i=1,\dots,n)}$ are its input Data Sets, the
- 919 general form of a Transformation based on *F* can be written as follows:

920
$$D_r := F(D_1, D_2, ..., D_n)$$

- 921 Operator F composes the Data Points of $D_{i \ (i=1,\dots n)}$ to obtain the Data Points of D_r .
- 922 For making this operation, F follows a number of default behaviours described here.
- 923 In general the Data Sets $D_{i \ (i=1,\dots,n)}$ and consequently their Data Points may have any number of 924 Identifier, Measure and Attribute Components, nevertheless the VTL Data Set Operators may
- 925 require specific constraints on the Data Structure Components of their input Data Sets¹².
- 926 The Data Structure Components of the result Data Set D_r will be determined as a function of 927 the Data Structure Components of the input Data Sets and the semantics of the Operator *F*.
- 928 There can exist different cases of application of the Data Set Operators, having specific default929 behaviours and constraints.
- In particular, as for the number of operands, a Data Set Operator is called "unary" if it allows
 only one Data Set as input operand (e.g. minimum, maximum, absolute value ...) and "n-ary" if
 it requires more than one Data Set as input operand (e.g. sum, product, merge ...). The n-ary
 Operators require a preliminary matching between the Data Points of the various input Data
 Sets.
- 935 The **Data Sets** may be also usefully categorized with reference to the number of their Measure 936 Components. A Data Set is called "**mono-measure**" if it has just one Measure Component and 937 "**multi-measure**" if it has two or more Measure Components. For the multi-measure Data 938 Sets it may be necessary to specify which measures should be considered in the operation.
- 939 Other cases originate from the possible existence of missing data and Attribute Components. 940 If there are missing values in the input Data Sets, the operation may generate meaningless 941 outcomes, so inducing missing values in the result according to certain rules. On the other 942 hand, there can be the need of producing the values for the Attribute Components of the result 943 of the result of the according to certain rules. On the other 944 starting from the values of the Attributes of the anorande
- 943 starting from the values of the Attributes of the operands.

¹² To adhere to the needed constraints, the identification structure of the Data Sets can be manipulated by means of appropriate VTL Operators, also described in this document.

944 The Identifier Components and the Data Points default matching

By default, the unary Data Set Operators leave the Identifier Components unchanged, so that
the result has the same identifier components as the operand. The operation applies only on
the Measures and no matching between Data Points is needed.

948 The "n-ary" VTL Data Set Operators compose more than one input Data Sets. A simple 949 example is: $D_r := D_1 + D_2$

950 These Operators (i.e. the +) require a preliminary match between the Data Points of the input 951 Data Sets (i.e. D_1 and D_2) in order to compose their measures (e.g. summing them) and obtain 952 the Data Points of the result (i.e. D_r).

For example, let us assume that D_1 and D_2 contain the population and the gross product of the United States and the European Union respectively and that they have the same Structure Components, namely the Reference Date and the Measure Name as Identifier Components, and the Measure Value as Measure Component:

957		$D_1 = $ United S	tates Data	
958		Ref.Date	Meas.Name	Meas.Value
959		2013	Population	200
960		2013	Gross Prod.	800
961		2014	Population	250
962		2014	Gross Prod.	1000
963		D_2 = Europea	n Union Data	
964		Ref.Date	Meas.Name	Meas.Value
965		2013	Population	300
966		2013	Gross Prod.	900
967		2014	Population	350
968		2014	Gross Prod.	1000
969				
970	The desired resu	lt of the sum	is the followin	g:
971		$D_r = $ United St	tates + Europe	an Union
972		Ref.Date	Meas.Name	Meas.Value
973		2013	Population	500
974		2013	Gross Prod.	1700
975		2014	Population	600
976		2014	Gross Prod.	2000
977				

- 978 In this operation, the Data Points having the same values for the Identifier Components are
- 979 matched, then their Measure Components are combined according to the semantics of the 980 specific Operator (in the example the values are summed).
- The operation above is assumed to happen under a **strict constraint**: the input Data Sets 981 982 must have the same Identifier Components. The result will also have the same Identifier 983 Components as the operands.
- 984 Some Data Set operations (including the sum) may be possible also under a more relaxed constraint, that is if the Identifier Components of one Data Set are a superset of those of the 985 986 other Data Set.
- 987 For example, let us assume that D_1 contains the population of the European countries (by 988 reference date and country) and D_2 contains the population of the whole Europe (by reference 989 date):

990	$D_1 = \text{Europ}$	ean Countries	
991	Ref.Dat	e Country	Population
992	2012	U.K.	60
993	2012	Germany	80
994	2013	U.K.	62
995	2013	Germany	81
996	D_2 = Europ	e	
997	Ref.Date	Population	

2012

2013

л E.

1000

998

999

000

1001 In order to calculate the percentage of the population of each single country on the total of Europe, the Transformation will be: 1002

480

500

- $D_r := D_1 / D_2 * 100$ 1003
- 1004 The Data Points will be matched according to the Identifier Components common to D_1 and D_2 1005 (in this case only the Ref.Date), then the operation will take place.
- 1006 The result Data Set will have the Identifier Components of both the operands:

1007
$$D_r$$
 = European Countries / Europe * 100

1008	Ref.Date	Country	Population
1009	2013	U.K.	12.5
1010	2013	Germany	16.7
1011	2014	U.K.	12.4
1012	2014	Germany	16.2

1013 In the Part 2, dedicated to the description of the library of Operators, it is specified whether the Operators require the **strict** or the **relaxed** constraint (see the "Constraints" subsections). 1014

- 1015 More formally, let *F* be a generic n-ary VTL Data Set Operator, D_r the result Data Set and D_i 1016 (i=1,...,n) the input Data Sets, so that: $D_r := F(D_1, D_2, ..., D_n)$
- 1017 The "strict" constraint requires that the Identifier Components of the D_i (*i*=1,... *n*) are the same.
- 1018 The result D_r will also have the same Identifier components.
- 1019 The "relaxed" constraint requires that at least one input Data Set D_k exists such that for each
- 1020 $D_{i \ (i=1,\dots,n)}$ the Identifier Components of D_i are a (possibly improper) subset of those of D_k . The
- 1021 output Data Set D_r will have the same Identifier Components of D_k .
- 1022 The n-ary Operator *F* will produce the Data Points of the result by matching the Data Points of
- 1023 the operands that share the same values for the common Identifier Components and by
- 1024 operating on the values of their Measure Components according to its semantics.

1025 Behaviour for Measure Components

- 1026 As already mentioned, given $D_r := F(D_1, D_2, ..., D_n)$, the input Data Sets $D_{i \ (i=1,...,n)}$ may have any 1027 number of Measure Components. Therefore to enforce the desired behaviour it is necessary 1028 to understand which Measures the Operator is applied to. This Section shows the general VTL 1029 assumptions about how Measure Components are handled, while the behaviour of the single 1030 operators is described in the Part 2.
- 1031 The most simple case is the **application of unary Operators to mono-measure Data Sets**,
- which does not generate ambiguity; in fact the Operator is intended to be applied to the only
 Measure of the input Data Set. The result Data Set will have the same Measure, whose values
 are the result of the operation.
- 1035 For example, let us assume that D_1 contains the salary of the employees (the only Identifier is 1036 the Employee ID and the only Measure is the Salary):

	1 5	5	
1037		$D_1 = $ Salary of I	Employees
1038		Employee ID	Salary
1039		А	1000
1040		В	1200
1041		С	800
1042		D	900
1043			
1044 1045	The Transformat		$:= D_1 * 1.10$
1045	and calculates a r		•
1046		$D_r = \text{Increased}$	Salary of Emp
1047		Employee ID	Salary
1048		А	1100
1049		В	1320
1050		с	880
1051		D	990
1052			

1053 In case of **unary Operators applied to a multi-measure Data Set**, the Operator *F* is by

1054 default intended to be applied separately to all its Measures, unless differently specified. The

1055 result Data Set will have the same Measures as the operand.

1056 For example, given the import and export by reference date:

1057	1	$D_1 = \text{Import } \&$	Export	
1058		Ref.Date	Import	Export
1059		2011	1000	1200
1060		2012	1300	1100
1061		2013	1200	1300
1062	The Transformat	ion D _r	$:= D_1 * 0.80$) apr

1062The Transformation $D_r := D_1 * 0.80$ applies to all the Measures (e.g. to1063both the Import and the Export) and calculates their 80%:

1064	$D_r = 80\%$ of Import & Export				
1065	Ref.Date	Import	Export		
1066	2011	800	960		
1067	2012	1040	880		
1068	2013	960	1040		

1069

1070 If there is the need to **apply an Operator only to specific Measures**, the membership (#) 1071 operator can be used, which allows referencing specific Components within a Data Set. The 1072 syntax is: *dataset_name#component_name* (for a better description see the corresponding 1073 section in the Part 2).

1074 For example, in the Transformation $D_r := D_1 \# Import * 0.80$

1075 the operation applies only to the Import (and calculates its 80%):

1076 $D_r = 80\%$ of the Import, 100% of the Export

1077	Ref.Date	Import	Export
1078	2011	800	1200
1079	2012	1040	1100
1080	2013	960	1300

1081 Note that in the example above, the Import is kept and left unchanged. In fact by default all the 1082 Measures are kept in the result, even the ones that are not operated on. If there is the need to 1083 keep only some Measures, the "keep" clause can be used (see the Part 2).

1084

1085 In case of **n-ary Operators**, by default **the operation is applied on the Measures of the** 1086 **input Data Sets having the same names**, unless differently specified. To avoid ambiguities 1087 and possible errors, the input Data Sets are constrained to have the same Measures and the 1088 result will have the same Measures too. 1089 For example, let us assume that D_1 and D_2 contain the births and the deaths of the United 1090 States and the European Union respectively.

1091	D_1 = Births & Deaths of the United States				
1092		Ref.Date	Births	Deaths	
1093		2011	1000	1200	
1094		2012	1300	1100	
1095		2013	1200	1300	
1096		$D_2 = \text{Birth \& D}$	eaths of the E	uropean Union	l
1097		Ref.Date	Births	Deaths	
1098		2011	1100	1000	
1099		2012	1200	900	
1100		2013	1050	1100	
1101					
1102	The Transformat	ion D _r	$:= D_1 + D_2$	will prod	uce:
1103		D _r = Births & I	Deaths of Unit	ed States + Eur	opean Union
1104		Ref.Date	Births	Deaths	
1105		2011	2100	2200	
1106		2012	2500	2000	
1107		2013	2250	2400	
1108					
1109					ne Births of the second to calculate
1110	the Births of the	result (and the	e same for the	Deaths).	
1111 1112			-		res having different names , the (for a complete description of the
1112	clause see the co			-	(for a complete description of the
1114					
1115	For example, give	en these two I)ata Sets:		
1116	i	D1 (Resident	s in the Unite	d States)	
1117		Ref.Date	Residents		
1118		2011	1000		
1119		2012	1300		
1120		2013	1200		
-				Į	

1121				
1122	1	D ₂ (Inhabita	nts of the Eur	opean Union)
1123		Ref.Date	Inhabitants	
1124		2011	1100	
1125		2012	1200	
1126		2013	1050	
1127				
1128	A Transformation	n for calculati	ng the popula	tion of United States + European Union is:
1129	$D_r := D_1[re$	name Residen	ts as Populatio	on] + D2[rename Inhabitants as Population]
1130	The result will be	:		
1131	1	D _r (Populati	on of United S	tates + European Union)
1132		Ref.Date	Population	
1133		2011	2100	
1134		2012	2500	
1135		2013	1250	
1136				
1137				Measure Components of the input Data Sets are
1138 1139	assumed to mat	•	ig their rena	ming if needed), otherwise the Expression is
1140			ents of the in	put Data Sets match only partially, the Measure
1141	structure must b	e properly ad	lapted throug	h the features for structure manipulation (e.g. the
1142	•			he relevant sections in the Part 2).
1143 1144				only to specific Measures , the membership (#) ry Operators. Even in this case, by default all the
1145	Measures are kep	ot in the resul	t, even the on	es that are not operated on; if there is the need to
1146			-	can be used (see the Part 2).
1147 1148				rent Operators on different Measures . This is ombination with the <i>keep</i> and <i>calc</i> clauses (this
1149		0	•	specific sections in the Part 2).
1150			-	luction of a Data Set having the union of the
1151 1152	-	•	•	similar way to the SQL join), <i>keep</i> selects the es specific operations for specific Components.
	- r	r	-,	I FILL FLORE CONFERENCE

1153 As a first example, let D_1 and D_2 be two multi-measure Data Sets, both having *I* as the common 1154 Identifier Component and M_1 and M_2 as Measures. Suppose that we want to calculate D_r 1155 having the Measures M_3 and M_4 , where the former is the sum of the M_1 of the input Data Sets 1156 and the latter is the difference of the M_2 . This can be obtained as:

1157 Dr :=
1158 merge(D1, D2, on(D1#I = D2#I), return(D1#I as I,

1159D1#M1 as M11, D2#M1 as M12, D1#M2 as M21, D2#M2 as M22))1160[calc M11 + M12 as M3, M21 - M22 as M4][keep I, M3, M4]

The *merge* operator joins *D1* and *D2*, applying the general key matching behaviour on the Identifier Component *I* (the resulting rows). The *return* keyword, which is part of the *merge* operator (see the Part 2), specifies which columns to return in the result, which will have *I* as Identifier Component and four Measure Components, obtained from *D1* and *D2* (two from each). The *calc* clause calculates the sum and the difference between the right pairs of measures. Finally, *keep* maintains only the desired Components.

1167 As another example, assume that D_1 and D_2 are two mono-measure Data Sets, both having *I* as 1168 Identifier Component and M_1 as Measure Component. Suppose that we want to calculate D_r 1169 having two Measures, M_2 obtained as the sum of the M_1 of the input Data Sets and M_3 obtained 1170 as their difference. This can be achieved as:

1171 Dr :=
1172 merge(D1, D2, on(D1#I = D2#I),
1173 return(D1#I as I, D1#M1 as M11, D2#M1 as M12))
1174 [calc M11 + M12 as M2, M11 - M12 as M3][keep I, M2, M3]

1175 The *merge* operator joins D_1 with D_2 , the *return* keyword produces a temporary multi-1176 measure Data Set where M_{11} and M_{12} have been copied from D_1 and D_2 respectively. Those 1177 Measure are in turn summed (into M_2) and subtracted (into M_3). The *keep* maintains only the 1178 desired Components.

Finally, note that **each Operator may be applied on Measures of certain data types**, corresponding to its semantics. For example *abs* and *round* will require the Measures to be numeric, while *substr* will require them to be a string. Expressions which violate this constraint are obviously considered in error.

1183 For example consider the Transformation: $D_r := abs(D_1)$

1184 As already described, this expression is assumed to apply the *abs* Operator (i.e. absolute 1185 value) to all the Measures Components of D_1 . If all these Measures are quantitative the 1186 expression is considered correct, on the contrary, if at least one Measure is of an incompatible 1187 data type, the expression is considered in error. The general description of the VTL data types 1188 is given above while the description of the data types on which each operator can be applied 1189 is given in the Part 2.

- 1190 **Order of execution**
- 1191 VTL allows the application of many Operators in a single expression. For example:

1192
$$Dr := D_1 + D_2 / (D_3 - D_4 / D_5)$$

1193 When the order of execution of the Operators is not explicitly defined (through the use of parenthesis), a default order of execution applies.

- 1195 In the case above, according to the VTL precedence rules, the order will be:
- 1196 I. D_4/D_5 (default precedence order)
- 1197 II. $D_3 I$ (explicitly defined order)
- 1198 III. D_2/II (default precedence order)
- 1199 IV. $D_1 + III$ (default precedence order)

- 1200 The default order of execution depends on the precedence and associativity order of the VTL
- 1201 Operators and is described in detail in the Part 2.

1202 Missing Data

1203 The awareness of missing data is very important for correct VTL operations, because the 1204 knowledge of the Data Points of the result depends on the knowledge of the Data Points of the 1205 operands. For example, assume $D_r := D_1 + D_2$ and suppose that some Data Points of D_2 1206 are unknown, it follows that the corresponding Data Points of D_r cannot be calculated and 1207 are unknown too.

- 1208 Missing data can take up two basic forms.
- 1209 In the first form, **the lack of information is explicitly represented**. This is the case of Data 1210 Points that show a "missing" value for some Measure or Attribute Components, which denotes 1211 the absence of a true value for a Component. The "missing" value is not allowed for the 1212 Identifier Components, in order to ensure that the Data Points are always identifiable.
- 1213 In the second form, **the lack of information remains implicit**. This is the case of Data Points 1214 that are not present at all in the Data Set. For example, given a Data Set containing the reports 1215 to an international organization relevant to different countries and different dates, and having 1216 as Identifier Components the Country and the Reference Date, this Data Set may lack the Data 1217 Points relevant to some dates (for example the future dates) or some countries (for example
- 1218 the countries that didn't send their data) or some combination of dates and countries.
- 1219 The interpretation of the Data Points that are not present in the Data Set may be different in 1220 different cases. There are situations in which it is not correct to assume that such Data Points 1221 are "unknown". As a matter of fact, there exist significant cases in which the "known" Data 1222 Points having a prefixed value (e.g. the "zero" value) are intentionally omitted, so that:
- It is not possible to conclude that the missing Data Points are unknown;
- it may be required to consider the missing Data Points as known and having such a prefixed value.
- The most common case of this kind is the "zero" value for quantitative data. According to a common practice, in fact, in high volume sparse data (i.e. when most of the Data Points have the value "zero"), the Data Points equal to "zero" are intentionally omitted, because it would be highly cumbersome or even unbearable to represent them explicitly. In these cases it may be correct to assume that the missing Data Points are "known" and have the value "zero". This situation will be called hereinafter "implicit zero".
- 1232 On the contrary, if the Data Points assuming the value "zero" are explicitly represented, it is
 1233 correct to assume that the missing Data Points are "unknown". This situation is called "explicit
 1234 zero".
- For some quantitative Operators, the current version of VTL allows both implicit and explicit zero operations. In the former case, if a calculation finds missing Data Points for an operand, the corresponding result is regularly calculated assuming for them the value "zero". In the latter case, on the contrary, the result is considered "unknown".
- For the sake of clarity, the VTL introduces distinct operators for the two cases. For example, the VTL algebraic operators (+, -, *, /) operate in implicit zero mode, while there are other corresponding operators (++, --, **, //) which perform the same operation in explicit zero mode.

- 1243 In practice, considering the case $D_r = F(D_1, D_2)$, if a Data Point P_1 of D_1 does not match with
- 1244 any Data Point P_2 of D_2 (i.e. there does not exist a P_2 of D_2 having the same value for the
- 1245 Identifier Components as P_1 of D_1), both the kinds of operators assume a fictitious matching
- 1246 Data Point P_{2F} , whose Measure Components are assigned the value "zero" by the former kind
- 1247 of operators (+, -, *, /) and the value "unknown" (NULL) by the latter (++, --, **, //).

Coming back to the case of the **explicit representation of the "missing" values**, there can exist more missing values having different meanings. For example, possible meanings are "non-reported data" (the value should have been reported but it is absent), "nil data" (the data is negligible or zero), "not applicable data" (data is missing as expected) and so on. At the moment there is no standardization of the missing values and different organizations may use different sets of missing values (the goal of standardizing the missing values is out of the context of this work). Moreover, the needed missing values may change.

- A common practice to deal with missing values is to use just one value for the Measure Components having the generic meaning of "unknown" (the NULL literal) and introducing dedicated Attribute Components to better qualify the meaning as "non-reported", "nil", "not applicable" and so on.
- 1259 The VTL supports this practice through the NULL literal and the propagation rules of the 1260 Attribute Components, which are described below.
- 1261 The general properties of the NULL are the following ones:
- Data type: NULL is type-less; this means that it is an allowed value for a Component of any data type (e.g. Numeric, String, Boolean ...)
- Testing. A specific Operator (isnull) allows to test if a value is NULL returning a Boolean value (TRUE or FALSE).
- Comparisons. Whenever a NULL value is involved in a comparison (>, <, >=, <=, in, not in, between) the result of the comparison is NULL.
- Mathematical operations. Whenever a NULL value is involved in a mathematical operation (+, -, *, /, ...), the result is NULL.
- **String operations**. In operations on Strings, NULL is considered an empty String ("").
- Boolean operations. VTL adopts 3VL (three-value logic). Therefore the following deduction rules are applied:

1273	TRUE	or	NULL \rightarrow	TRUE
1274	FALSE	or	NULL \rightarrow	NULL
1275	TRUE	and	NULL \rightarrow	NULL
1276	FALSE	and	NULL \rightarrow	FALSE

- Conditional operations. The NULL is considered equivalent to FALSE; for example in the control structures of the type (*if (p) -then -else*), the action specified in *-then* is executed if the predicate *p* is TRUE, while the action *-else* is executed if the *p* is FALSE or NULL;
- Filter clauses. The NULL is considered equivalent to FALSE; for example in the filter clause [*filter p*], the Data Points for which the predicate *p* is TRUE are selected and returned in the output, while the Data Points for which *p* is FALSE or NULL are discarded.
- Aggregations. The aggregations (like *sum*, *avg* and so on) return one Data Point in correspondence to a set of Data Points of the input. In these operations the input Data Points having a NULL value are in general not considered. In the average, for example,

Version 1.0.

1288they are not considered both in the numerator (the sum) and in the denominator (the
count). Specific cases for specific operators are described in the respective sections.

- **Implicit zero**. Arithmetic operators assuming implicit zeros (+,-,*,/) may generate 1290 • 1291 NULL values for the Identifier Components in particular cases (superset-subset 1292 relation between the set of the involved Identifier Components). Because NULL values 1293 are in general forbidden in the Identifiers, the final outcome of an expression must not 1294 contain Identifiers having NULL values. As a momentary exception needed to allow 1295 some kinds of calculations, Identifiers having NULL values are accepted in the partial 1296 results. To avoid runtime error, possible NULL values of the Identifiers have to be fully 1297 eliminated in the final outcome of the expression (through a selection, or other 1298 operators), so that the operation of "assignment" (:=) does not encounter them.
- 1299 If a different behaviour is desired for NULL values, it is possible to **override** them. This can be 1300 achieved with the combination of the *calc* and *isnull* operators.

For example, suppose that in a specific case the NULL values of the Measure Component M_1 of the Data Set D_1 have to be considered equivalent to the number 1, the following Transformation can be used to multiply the Data Sets D_1 and D_2 , preliminarily converting NULL values of $D_1#M_1$ into the number 1. For detailed explanations of *calc* and *isnull* refer to the specific sections in the Part 2.

1306 $D_r := D_1$ [calc if(ISNULL(M1) then 1 else M1) as M1] * D_2

1307 The Attribute Components

- Given as usual $D_r := F(D_1, D_2, ..., D_n)$ and considering that the input Data Sets $D_{i \ (i=1,...n)}$ may have any number of Attribute Components, there can be the need of calculating the desired Attribute Components of D_r . This Section describes the general VTL assumptions about how Attributes are handled (specific cases are dealt with in description of the single operators in the Part 2).
- 1313 It should be noted that the Attribute Components of a Data Set are dependent variables of the 1314 corresponding mathematical function, just like the Measures. In fact, the difference between 1315 Attribute and Measure Components lies only in their meaning: it is intended that the 1316 Measures give information about the real world and the Attributes about the Data Set itself 1317 (or some part of it, for example about one of its measures).
- 1318 The VTL has a different default behaviour for Attributes and for Measures.
- As specified above, Measures are kept in the result by default, whereas Attributes are assigned a characteristic called "**virality**", which determines if the Attribute is kept in the result by default or not: a "**viral**" Attribute is kept while a "**non-viral**" Attribute is not kept (the default behaviour is applied when no explicit indication about the keeping of the Attribute is provided in the expression).
- A second aspect is the "virality" of the Attribute in the result. By default, a viral Attribute isconsidered viral also in the result.
- A third aspect is the operation performed on an Attribute. By default, **the operations which apply to the Measures are not applied to the Attributes**, so that the operations on the Attributes need a dedicated specification. If no operations are explicitly defined on an Attribute, a default calculation algorithm is applied in order to determine the Attribute's values in the result.

1331 As already mentioned, when the default behaviour is not desired, a different behaviour can be 1332 specified by means of the proper use of the keep, calc and attrcalc clauses. In particular, 1333 through these clauses, it is possible to override the virality (to keep a *non-viral* Attribute or 1334 not to keep a *viral* one), to alter the virality of the Attributes in the result (from *viral* to *non*-1335 *viral* or vice-versa) and to define a specific calculation algorithm for an Attribute (see the 1336 detailed description of these clauses in the Part 2).¹³

- 1337 Hence, the **default Attribute propagation rule** behaves as follows:
- 1338 the non-viral Attributes are not kept in the result and their values are not considered; •
- 1339 the viral Attributes of the operand are kept and are considered viral also in the result; • 1340 in other words, if an operand has a viral Attribute V, the result will have V as viral 1341 Attribute also:
- The Attributes, like the Measures, are combined according to their names, e.g. the 1342 • Attributes having the same names in multiple Operands are combined, while the 1343 Attributes having different names are considered as different Attributes; 1344
- 1345 the values of the Attributes which exist and are viral in only one operand are simply • copied (obviously, in the case of unary Operators this applies always); 1346
- 1347 the Attributes which exist and are viral in multiple operands (i.e. Attributes having the • 1348 same names) are combined in one Attribute of the result (having the same name also), 1349 whose values are calculated according to the default calculation algorithm explained 1350 below:
- 1351 Extending an example already given for unary Operators, let us assume that D_1 contains the 1352 salary of the employees of a multinational enterprise (the only Identifier is the Employee ID, the only Measure is the Salary, and there are two other Components defined as viral 1353 1354 Attributes, namely the Currency and the Scale of the Salary):
- 1355 D_1 = Salary of Employees Employee ID Salary Currency Scale 1356 А U.S. \$ Unit 1357 1000 1358 В 1200 € Unit С 800 Thousands yen 1359 U.K. Pound D 900 Unit 1360

- 1361

1362 $D_r := D_1 * 1.10$ applies only to the Measure (the salary) The Transformation and calculates a new value increased by 10%, the viral Attributes are kept and left unchanged, 1363

1364 so the result will be:

¹³ In particular the *keep* clause allows the specification of whether or not an attribute is kept in the result while the *calc* and the *attrcalc* clauses make it possible to define calculation formulas for specific attributes. The *calc* can be used both for Measures and for Attributes and is a unary Operator, e.g. it may operate on Components of just one Data Set to obtain new Measures / Attributes, while the *attrcalc* is dedicated to the calculation of the Attributes in the N-ary case

1365

1384

1385

 D_r = Increased Salary of Employees

1366	Employee ID	Salary	Currency	Scale
1367	А	1100	U.S. \$	Unit
1368	В	1320	€	Unit
1369	С	880	yen	Thousands
1370	D	990	U.K. Pound	Unit

1371 The Currency and the Scale of *D_r* will be considered viral too and therefore would be kept also in case D_r becomes operand of other Transformations. 1372

1373 For n-ary operations, the VTL **default Attribute calculation algorithm** produces the values 1374 of the Attributes of the result Data Set from those of its operands and is applied by default if no operations on the Attributes are explicitly defined. This algorithm is independent of the 1375 1376 Operator applied on the Measures and works as follows:

- 1377 Whenever in the evaluation of a VTL expression, two data points P_i and P_i are combined as for their Measures, the Attributes having the same name, if viral, are 1378 1379 combined as well (non-viral Attributes are ignored)
- 1380 It is assumed that each possible value of an Attribute is associated to a **default weight** • (in the IM, this is a type of property of the Value Domain which contains the possible 1381 1382 values of the Attribute);
- 1383 the result of the combination is **the value having the highest weight**; •
 - if multiple values have the same weight, the result of the combination is the first in • lexicographical order.

1386 Note that the default weight for each possible value of an Attribute can be overridden, if 1387 desired. However this is out of the scope of the language: the specific implementations will 1388 provide configuration mechanisms (e.g. a user modifiable text file) to alter such values.

1389 For example, let us assume that D_1 and D_2 contain the births and the deaths of the United 1390 States and the Europe respectively, plus a viral Attribute that qualifies if the Value is 1391 estimated (having values True or False).

1392	D_1 = Births & Deaths of the United States					
1393	Ref.Date	Births	Deaths	Estimate		
1394	2011	1000	1200	False		
1395	2012	1300	1100	False		
1396	2013	1200	1300	True		
1397	D_2 = Birth & D	eaths of the E	uropean Union			
1398	Ref.Date	Births	Deaths	Estimate		
1399	2011	1100	1000	False		
	2012	1200	900	True		
	2013	1050	1100	False		

1400

1403

1401 Assuming the weights 1 for "false" and 2 for "true", the Transformation $D_r := D_1 + D_2$ 1402 will produce:

				-
1404	Ref.Date	Births	Deaths	Estimate
1405	2011	2100	2200	False
1406	2012	2500	2000	True
1407	2013	2250	2400	True

 D_r = Births & Deaths of United States + European Union

- 1408 Note also that:
- if the attribute *Estimate* was non-viral in both the input Data Sets, it would not be kept
 in the result
- if the attribute *Estimate* was viral only in one Data Set, it would be kept in the result with the same values as in the viral Data Set
- 1413 The VTL default Attribute propagation rule (here called A) ensures the following properties 1414 (in respect to the application of a generic VTL operator "§" on the measures):

1415Commutative law (1)

- 1416 $A(D_1 \S D_2) = A(D_2 \S D_1)$
- 1417The application of A produces the same result (in term of Attributes) independently of1418the ordering of the operands. For example, $A(D_1 + D_2) = A(D_2 + D_1)$. This may seem1419quite intuitive for "sum", but it is important to point out that it holds for every1420operator, also for non-commutative operations like difference, division, logarithm and1421so on; for example $A(D_1 / D_2) = A(D_2 / D_1)$

1422Associative law (2)

1423 $A(D_1 \S A(D_2 \S D_3) = A(A(D_1 \S D_2) \S D_3))$

1424Within one operator, the result of A (in term of Attributes) is independent of the1425sequence of processing.

1426Reflexive law (3)

1427 $A(S(D_1)) = A(D_1)$

1428The application of A to an Operator having a single operand gives the same result (in1429term of Attributes) that its direct application to the operand (in fact the propagation1430rule keeps the viral attributes unchanged).

Having these properties in place, it is always possible to avoid ambiguities and circular
dependencies in the determination of the Attributes' values of the result. Moreover, it is
sufficient without loss of generality to consider only the case of binary operators (i.e. having
two Data Sets as operands), as more complex cases can be easily inferred by applying the VTL
Attribute propagation rule recursively (following the order of execution of the operations in
the VTL expression).

With regard to this last aspect, the VTL assumes that the **order of execution** of the operations
in an expression is determined by the precedence and associativity rules of the Operators
applied on the Measures, as already explained in the relevant section. The operations on the

Version 1.0.

- 1440 Attributes are performed in the same order, independently of the application of the default
- 1441 Attribute propagation rule or user defined operations.
- 1442 For example, recalling the example already given:

1443
$$D_r := D_1 + D_2 / (D_3 - D_4 / D_5)$$

1444 The evaluation of the Attributes will follow the order of composition of the Measures:

1445	I.	$A(D_4 / D_5)$	(default precedence order)
1446	II.	A(D3 - I)	(explicitly defined order)
1447	III.	$A(D_2 / II)$	(default precedence order)
1448	IV.	$A(D_1 + III)$	(default precedence order)

1449 Storage and retrieval of the Data Sets

- 1450 The Storage
- 1451 As mentioned, the general form of Transformation can be written as follows:

1452
$$D_r := F(D_1, D_2, ..., D_n)$$

1453 In practice, the right-hand side is a mathematical expression like the one described above:

1454
$$D_r := D_1 + D_2 / (D_3 - D_4 / D_5)$$

- 1455 As already shown, this expression implies the calculation of many Data Sets in different steps:
- 1456I. (D_4 / D_5) 1457II. $(D_3 I)$ 1458III. (D_2 / II)
- 1459 IV. $(D_1 + III)$

1460 Calculated Data Sets are assumed to be non-persistent (temporary), as well as D_r , to which is 1461 assigned the final result of the expression (step IV).

- 1462 A temporary result within the expression can be only input of other operators in the same1463 expression.
- 1464 Parameter D_r , which the result of the whole expression is assigned to, can be directly 1465 referenced as operand by other Transformations of the same VTL program (a VTL program is 1466 a set of Transformations, that is a Transformation Scheme, aimed to obtain some meaningful 1467 results for the users, supposed to be executed in the same run).
- 1468 The *Put* command is used to specify that a result must be persistent. Any step of the calculation can be made persistent (including all the steps).
- 1470 The *Put* has two parameters, the first is the (partial) result of the calculation that has to be 1471 made persistent (a non-persistent parameter of *Dataset* type), the second is the reference to 1472 the persistent Data Set, for example:

1473
$$D_r := Put(D_1 + D_2 / (D_3 - D_4 / D_5), "PDS1")$$

means that the overall result of the expression is stored in the persistent Data Set havingname PDS1. The expression:

1476
$$D_r := Put(D_1 + D_2 / Put((D_3 - D_4 / D_5), "PDS1"), "PDS2")$$

1477 Specifies that $(D_3 - D_4 / D_5)$ is stored in *PDS1* and the overall result in *PDS2*.

- 1478 **The Retrieval**
- 1479 Considering again the general form of Transformation:
- 1480 $D_r := F(D_1, D_2, ..., D_n)$
- 1481 the "n" Data Sets $D_{i \ (i=1,\dots,n)}$ are the operands of the Expression and their values have to be 1482 retrieved.
- 1483 The generic *D_i* may be retrieved either as the temporary result of another Transformation (of
- 1484 the same VTL program) or from a persistent data source. In the former case D_i is the name of
- the left-hand parameter (D_r) of the other Transformation. In the latter, D_i is the reference to a
- 1486 persistent Data Set (see the following sections).
- A specific Operator (Get) ensures powerful features for accessing persistent data (see the
 detail in the Part 2). A direct reference to a persistent Data Set is equivalent to the application
 of the Get command.
- 1490 The Operators Get and Put are also called "commands" because they allow the interaction1491 with the persistent storage.
- 1492The references to persistent Data Sets
- 1493 In defining the Transformations, persistent Data Sets can be retrieved or stored by means of1494 the Get and Put commands respectively.
- As described in the VTL IM, the Data Set is considered as an artefact at a logical level, equivalent to a mathematical function having independent variables (Identifiers) and dependent variables (Measures and Attributes). A Data Set is a set of Data Points, which are the occurrences of the function. Each Data Point is an association between a combination of values of the independent variables and the corresponding values of the dependent variables.
- 1500 Therefore, the VTL references the conceptual/logical Data Sets and does not reference the 1501 physical objects where the Data Points are stored. The link between the Data Set at a logical 1502 level and the corresponding physical objects is out of the scope of the VTL and left to the 1503 implementations.
- Also the versioning of the artefacts of the information model, including the Data Sets, is out ofthe scope of the VTL and left to the implementations.
- The VTL allows reference through commands (Get and Put) to any persistent Data Set defined and identified according the VTL IM. For correct operation, knowledge of the Data Structure of the input Data Sets is essential, in order to check the correctness of the expression and determine the Data Structure of the result. For this reason, the VTL requires that at compilation time the Data Structures of the referenced Data Sets are available.
- In addition, to simplify some kind of operations, the VTL makes it possible to reference also
 Cartesian subsets of the already defined Data Sets (i.e. sub Data Sets specified as Cartesian
 products of Value Domain Subsets of some Identifier Components).
- 1514 This is consistent with the IM, because any subset of the Data Points of a Data Set may be 1515 considered in its turn a Data Set, and with correct VTL operations, because the Data Structure 1516 of a sub Data Set is deducible from the Data Structure of the original Data Set, once that the 1517 specification of the subset is given.
- Note however that it is not possible to reference directly a non-Cartesian sub Data Set (i.e. asub Data Set that cannot be obtained as a Cartesian product of Value Domain Subsets). As any

- other kind of Data Set, however, non-Cartesian subsets can be obtained through anExpression, as partial or final results.
- 1522 For example, in case of unit data, given the Data Set "Legal Entity" having as Identifiers of the
- 1523 Country, the IssuerOrganization, and the LegalEntityNumber, the VTL allows direct reference
- to either the whole Data Set or a sub-Data Set obtained specifying some countries, and/or issuers, and/or numbers. By specifying a single value for each identifier it is possible to
- 1526 reference even a single Legal Entity (i.e. a single Data Point).

1527 In case of Dimensional Data Sets, assuming that the Country and the Date are the Identifiers, it 1528 is possible to reference the sub Data Sets corresponding to one or some countries, to one or 1529 some dates, and to a combination of them. If the dates are periodical, the sub Data Set 1530 corresponding to one country is a time-series. The sub Data Set corresponding to a certain 1531 date is a cross-section. The sub Data Set corresponding to one country and one date is a single 1532 Data Point. Therefore the VTL allows direct reference to dimensional data, time-series, cross-1533 sections, and single observations.

- 1534 In conclusion, a VTL reference to a persistent (sub)Data Set is composed of two parts:
- The identification of the Data Set (mandatory)
- The specification of a subset of it (optional)
- 1537 The Identification of a persistent Data Set
- 1538 The identification of the persistent Data Sets to read from (Get) or to store into (Put) follows 1539 the general rules of identification of the persistent artefact (see the corresponding section 1540 above).
- 1541 Therefore, the Data Set identifier is the **Data Set Name**, which is unique in the environment.
- 1542 As different environments can use the same Data Set Names for their artefacts, the Data Set
- 1543 Name can optionally be qualified by a **Namespace**, to avoid name conflicts.
- 1544 In case the Data Set identifier has a Namespace, a separator character can be chosen (and 1545 configured in the system) among the non-alphanumeric ones. A typical, and recommended, 1546 choice is the slash ("/") symbol. If the Data Set identifier does not have a Namespace, the same
- 1547 namespace as the respective Transformation is assumed.
- 1548 Examples of good references to Data Sets are:
- 1549 "NAMESPACE/DS_NAME" (explicit Namespace definition)
- 1550 "DS_NAME" (the Namespace of the Transformation is assumed)
- 1551 The specification of a subset of a persistent Data Set
- 1552 The VTL allows the retrieval or storage of a subset of a predefined Data Set by filtering the 1553 values of its Identifier Components.
- 1554 Two basic options are allowed in the grammar of this specification:
- A full notation (query string), specifying both the Identifiers and the values to be filtered (e.g. Date= 2014, Country=USA, Sector=Public ...); in this case the filtering condition is preceded by the "?" symbol.
- A short notation (ordered concatenation), specifying only the values to be filtered (e.g. 2014.USA.Public); in this case the filtering condition is preceded by the "/" symbol; the values have to be specified following a predefined order of the Identifiers.

- 1561 The **query string** is a postfix syntax specifying the filter in case the order of the identifiers is 1562 not defined beforehand or not known.
- 1563 The filter is specified by concatenating the filtering conditions on the Identifiers, expressed in 1564 any order and separated by "&". If a filtering condition is not specified for an Identifier, the 1565 latter is not constrained and all the available values are taken. For example:
- 1566 I. DS NAME?DATE=2014&COUNTRY=USA&SECTOR=PUBLIC
- 1567 In the example above, **single values** are specified for each filtering condition.

1568 In the same way, it is also possible to specify **multiple values** for some filtering conditions, 1569 separating the values by the "+" keyword (list). For example, to take the years 2013 and 2014 1570 and the countries USA and Canada:

1571 II. DS_NAME?DATE=2013+2014&COUNTRY=USA+CANADA&SECTOR=PUBLIC

Finally, where the Values have an order like the one for the "Date" data type, it is possible to specify ranges of values for some filtering conditions, separating the first and last values of the range by the "-" keyword (range). For example, to take all the years from 2008 to 2014:

1575 III. DS NAME?DATE=2008-2014&COUNTRY=USA+CANADA&SECTOR=PUBLIC

1576 The **ordered concatenation** is a simplified syntax to specify the filter in case the order of the 1577 identifiers is defined beforehand and known.

1578 The filter is specified by concatenating the filtering conditions in the predefined order of the 1579 Identifiers; the filtering conditions do not require the specification of the name of the 1580 Identifier, which can be deduced by their predefined order, therefore only the values are 1581 specified, separated by ".", i.e. a dot. If a value is omitted, the corresponding Identifier is not 1582 constrained and all the available values are taken. For example, (assuming that the order on 1583 the identifiers is 1-Date, 2-Country, 3-Sector):

- 1584 I. DS_NAME/2014.USA.PUBLIC
- 1585 This definition in the query string syntax corresponds to:
- 1586 DS_NAME?DATE=2014&COUNTRY=USA&SECTOR=PUBLIC
- 1587 II. DS NAME/.USA.PUBLIC
- 1588This definition filters all the available years for the USA and the public sector, and1589in the query string syntax corresponds to:
- 1590 DS_NAME?COUNTRY=USA&SECTOR=PUBLIC
- 1591 III. DS_NAME/..PUBLIC
- 1592This definition filters all the available years and countries for the public sector and1593in the query string syntax corresponds to:
- 1594 DS_NAME?SECTOR=PUBLIC
- 1595 If needed, the list ("+") and/or range ("-") keywords can be used to specify lists or range of 1596 values respectively. For example:
- 1597 IV. DS_NAME/2008-2014.USA+CANADA.PUBLIC
- 1598 This definition in the query string syntax corresponds to:
- 1599 DS_NAME?DATE=2008-2014&COUNTRY=USA+CANADA&SECTOR=PUBLIC

1600

1601 Conventions for the grammar of the language

- 1602 General conventions
- 1603 A VTL program is a set of Transformations executed in the same run, which is defined as a 1604 Transformation Scheme.
- 1605 Each Transformation consists in a *statement* that is an assignment of the form:

```
1606 variable parameter := expression
```

":=" is the assignment operator, meaning that the result of the evaluation of the *expression* in
the right-hand side is assigned to the *variable parameter* in the left-hand side (which is the
output parameter of the assignment).

1610 Examples of assignments are (assuming that ds_i (*i*=1...*n*) are Data Sets):

1611 • ds_1 := ds_2 1612 • ds 3 := ds 4 + ds 6

- 1613 Variable Parameter names
- 1614 The variable parameters are non-persistent (temporary).

1615 The names of the variable parameters are alphanumeric (starting with an alphabetic 1616 character). Also non alphabetic characters ("_","-") are allowed, but not in the first position. 1617 Parameter names are case-sensitive.

- 1618 Examples of allowed names for the parameters are: par1, p_1, VarPar_ABCD, paraMeterXY.
- 1619 **Reserved keywords**
- 1620 Certain words are reserved **keywords** in the language and cannot be used as parameter 1621 names, they include:
- 1622 all the names of the operators / clauses
- all the symbols used by the language (assignment ":=", parenthesis "(",")","[","]", ampersand "&", hash "#" ...)
- 1625 true
- 1626 false
- 1627 all
- 1628 imbalance
- 1629 errorlevel
- 1630 condition
- 1631 msg_code
- 1632 dataset
- 1633 script

1634 **Expressions**

1635 The expression is the right-hand side of an assignment and can be built in a number of 1636 alternative options.

- 1637 In general, an Expression may be the result of the application of an operator to another (sub)-
- 1638 expression. This may be done recursively, as already shown in the examples in the sections 1639 above. In other words, an Expression can be an operand of an Operator, resulting in another
- 1640 Expression that in turn may be an operand of an Operator, and so on.
- 1641 The basic and simplest types of Expressions correspond to the types of Constants and 1642 Parameters, for example an Expression can be:
- 1643 A **Constant**, that is a literal of any data type. Examples of Constant Expressions are:

1644	String:	<pre>`hello world', `string'</pre>
1645	Numeric:	12.34, 0.0, 23.2E+4
1646	Integer:	2, 0, 45
1647	Boolean:	true, false
1648	Date:	2012-01-31

- 1649 A **Constant Set** of any data type. Examples of Constant Sets Expressions are:
- 1650String:('k', '7', 'l')1651Numeric:(12.34, 0.0, 23.2E+4)
- 1652 A **Constant List** of any data type. Examples of Constant List Expressions are:
- 1653Numeric:[12.34, 0.0, 23.2E+4]1654Boolean:[true, false, false]
- 1655 A **Data Set** of any data type. Examples of Data Set Expressions are:

1656	Reference to temporary Data Sets:	ds_1, DatasetA, X, Y
1657	Reference to a persistent Data Set:	Namespace/DS_Name

1658 A **Component** of any data type. Examples of Component Data Set Expressions are:

1659	Component of a temporary Data Sets:	ds_1#date, X#country
1660	Component of a persistent Data Set:	Namespace/DS_Name#sector
1661	In the context of a single Data Set:	date, country, sector

- 1662 A Value Domain Subset of any data type. Examples of Value Domain Subset Expressions are:
- 1663 Reference to a persistent V.D.S.: Namespace/VDS Name

1665 The other types of Expressions correspond to the ways an expression can be built from the 1666 basic types. For example an Expression can be:

1667 The application of an Operator to other Expressions (as explained above). Some examplesare:

```
1669Functional style:length(D1), round(D2, 4)1670Non functional style:D1+D2, D1 and (D2 or D3),
```

1671 The **application of a Clause to an Expression**. This is the same as above as for the semantic, 1672 and it is only different for the syntax, because the clauses are operators that use a postfix 1673 style. Some examples are the following ones (the D symbols denote Data Set names and the C 1674 symbols the Component names):

- 1675 D1[rename C1 as C2]
- 1676 D2+D4[keep C1, C2, C3]
- 1677 D3*(D2+D4)[calc C2*C3 as C5]

1664

1678 **Comments**

1679 VTL allows comments within the statements in order to provide textual explanations of the
1680 operations. Whatever is enclosed between /* and */ shall not be processed by VTL parsers, as
1681 it shall be considered as comment.

1682 For example:

```
1683  /* Set constant for `π'*/
1684  numpi := 3.14
1685  popA := populationDS + 1 /* Assign temp Dataset popA */
```

1686 **Constraints and errors**

1687 VTL supports a number of errors, which can occur in different situations; errors are divided 1688 into three main categories **compile time, runtime, validation.** Each category is divided in 1689 turn in subcategories, containing the specific errors.

- 1690 An error is identified by the string "VTL-" followed by a four digit code CSEE, where:
- 1691 C identifies the category (0: compile time, 1: runtime, 2: validation)
- 1692 S identifies the subcategory
- 1693 EE identifies the specific error in the subcategory

1694 While the three categories (and subcategories for compile errors) are standardized with 1695 codes reported in the remainder of this section, an encoding for specific errors (identified by 1696 the last two digits, EE) is not enforced here and can be independently defined by the adopting 1697 organization.¹⁴

- 1698 A compile time error prevents an expression from being used (exchanged, executed ...) and 1699 results in an exception reporting the error code (VTL-0XXX) and the wrong expression to the
- 1700 definer.
- 1701 In contrast, when a runtime error is raised, it can cause:
- a) an abnormal termination of the running VTL program, with an exception reporting the
 error code (VTL-1XXX) and the wrong expression to the user
- b) the current expression to be discarded, without generating any exception
- 1705 c) only the violating Data Point to be discarded, without generating any exception.
- 1706 The choice between these three behaviours should be dependent on the runtime system and1707 is not part of the language, nor linked to the error codes.

Validation errors are errors resulting from data validation (e.g. *check* operator), which can bestored in Datasets and used for further elaboration. Indeed, validation errors are not VTL

errors and do not influence the use of the expression or the normal execution of a VTLprogram.

1712 **Compile Time errors (VTL-0xxx)**

- 1713 The VTL grammar specifies the rules to be followed in writing expressions. The VTL language
- allows the detection at compile time of the possible violation of the **correct syntax**, the use of

¹⁴ However, notice that in a following version of the language, a standardization is foreseen also for subcategories and specific error codes.

1715 wrong types as parameters for the operators or the violation of any of the static 1716 **constraints of the operators** (with respect to the rules described in the Part 2). 1717 A VTL compiler has to be able to detect all the syntax errors, help the user understand the reason and recover. Three subcategories are predetermined (see below). The specific error 1718 can be represented by the adopting organization with any code ranging from 00 to 99 1719 (examples are: unclosed literal string; unexpected symbol, etc.) 1720 1721 Syntax errors (VTL-01xx) 1722 A violation of the VTL syntax with respect to the syntax templates of operators in name of 1723 operators or number of operands. 1724 Examples of syntactically invalid expressions are: 1725 R := C1 +-the second operand is missing R := C1 exist in all C2 1726 - the correct syntax is "exists in all". 1727 R := if k1>4 then else K3 + 3 - the "then" operand is missing 1728 1729 Type errors (VTL-02xx) A violation of of the types of the operands allowed for the operators. 1730 1731 Examples of expressions that are type-invalid are: 1732 R := C1 + '2' if C1 has a measure component that is not <String> 1733 R := C1 + C2_ if C1 has a MeasureComponent<String> and C2 has a 1734 MeasureComponent<Numeric> 1735 R := C1 / 5- if C1 has a MeasureComponent<String>. R:= if (K1 > 3 and k1 < 5) then 0 else "hello" - the "then" and the "else" 1736 1737 operands must be of the same type 1738 Since the language is strongly typed, all type violations can be reported at compile time. 1739 1740 Static constraint violation errors (VTL-03xx) Every operator may have additional constraints. They are reported in the respective 1741 1742 "Constraints" sections in the Part 2. Some of them are static, in the sense that they can be 1743 checked at compile type. 1744 A constraint violation error is the violation of a static VTL constraint. 1745 Examples of expressions that violate static constraints are: 1746 R := C1 + C2- if the IdentifierComponents of C1 and C2 are not the same or are not contained in the ones of the other operator. 1747 1748 - in the plus (+) operator, at least one operand must be a Dataset. R := 3 + 51749

1750 Runtime errors (VTL-1xxx)

1751 These are the errors that can be detected only at runtime, typically because they are 1752 generated by the data.

- 1753 Examples are the classical mathematical constraints on operators arguments (negative or 1754 zero logarithm argument, division by zero, etc.).
- 1755 Particular types of runtime errors are:
- presence of **duplicate** Data Points to be assigned to a Data Set (it is not allowed that two Data Points in a Data Set have the same values for all the Identifier Components because the Data Point identification would be impossible)
- presence of a **NULL value** in an Identifier Component of a Data Point.

These two errors result in a runtime exception only if the inconsistent Data Points are assigned (:=) to a Data Set in the left-hand side of a Transformation or are stored in a persistent Data Set. In other words, if such Data Points are only partial and temporary results inside the expression on the right-hand side, no runtime exceptions will be raised provided that the anomalies (duplications or NULLS) are removed before the execution of the assignment or the Put command.

- 1766 Examples of expressions generating runtime errors are:
- 1767 R := C1 / C2 where C2 is 0 for any observation
- 1768 R := substr(A, 2, 5) if A is 1 character long, causing an "out of range"

1769 R := C1 - if C1 contains NULL values for some IdentifierComponents.
1770 Notice that the assignment causes the runtime error; the fact that C1 contains a NULL value
1771 for an IdentifierComponent is accepted as partial and temporary result in the right-hand side
1772 of the expression.

1773R := C1- if C1 contains duplicates on an IdentifierComponent. Also in this1774case, notice that the assignment causes the runtime error; the fact that C1 contains a duplicate1775is accepted as partial and temporary result in the right-hand side of the expression.

A VTL runtime environment will be able to detect a wide number of runtime errors. The
specific errors can be divided into subcategories by the adopting organization; moreover, the
specific error can be represented with any code ranging from 00 to 99.

1779

1780 Validation errors (VTL-2xxx)

1781 They represent the outcome of a failed user-defined validation. The code can be used for1782 further elaboration or to report discrepancies.

- Error codes can be associated with the single validations with the *check* operator, whose last
 parameter is *errorCode*. This is the code to be used for each Data Point having FALSE for its
 MeasureComponent.
- 1786 For example:
- 1787 R := check(C1 >= C2, all, 2601)

1788 Checks if C1 is greater or equal than C2 and, if not the case, stores the code 2601 in the *errorCode* attribute.

1790				_
1791	C1			
1792	K1	К2	M1	
1793	1	А	1000	
1794	2	В	200	
1795		6	`	
		С		
1796	K1	С К2	2 K3	M1
	<mark>К1</mark> 1			M1 1000
1796		K2	К3	
1796 1797	1	<mark>К2</mark> А	К3 Х	1000

1801 and produces:

1802					
1803	R				
1804	К1	K2	К3	CONDITION	ERRORCODE
	1	А	х	TRUE	
1805	2	В	Y	FALSE	2601
1806	_	_	-		2001
1807	2	В	Z	TRUE	

1808

1809 A set of VTL validation rules, will be able to detect a wide number of validation errors. The

1810 specific errors can be divided into subcategories by the adopting organization; moreover, the

1811 specific error can be represented with any code ranging from 00 to 99.

1812 Governance, other requirements and future work

1813 The SDMX Technical Working Group, as mandated by the SDMX Secretariat, is ensuring the 1814 technical maintenance of the Validation and Transformation Language through a dedicated 1815 VTL task-force. The VTL task-force is open to the participation of experts from other 1816 standardisation communities, such as DDI and GSIM.

As the language is designed to be usable within different standards (SDMX, DDI, GSIM), a wider body could in future take on the task of synchronising and coordinating any parallel development. The detailed elements of a wider governance would need to be developed and shared with the other interested communities (e.g. GSIM, DDI, ESS, ESCB,...). Each community has its own governance rules and processes, and attention should be given to creating a system which may ensure a good representation of users' needs together with sound technical governance.

- 1824 A number of comments, suggestions and other requirements have been submitted to the VTL
- task force in order to enhance the current VTL 1.0 version. The outcome of a preliminarydiscussion of these requirements is presented here.
- 1827 The governance of the extensions

According to the requirements, it is envisaged that the language can be enriched and made
more powerful in future versions according to the evolution of the business needs. For
example, new operators and clauses can be added, and the language syntax can be upgraded.

- 1831 The VTL governance body will take care of the evolution process, collecting and prioritising1832 the requirements, planning and designing the improvements, releasing future VTL versions.
- 1833 The release of new VTL versions is considered as the preferred method of fulfilling the 1834 requirements of the user communities. This way, in fact, the possibility of exchanging 1835 standard validation and transformation rules would be preserved to the maximum extent 1836 possible.
- In order to fulfil specific calculation features not yet supported, the VTL provides for a specific
 operator (Evaluate) whose purpose is to invoke an external calculation function (routine),
 provided that this is compatible with the VTL IM and data types.
- 1840 The operator "Evaluate" (also "Eval") allows defining and making customized calculations 1841 (also reusing existing routines) without upgrading or extending the language, because the 1842 external calculation function is not considered as an additional operator. The expressions 1843 containing Eval are standard VTL expressions and can be parsed through a standard parser. 1844 For this reason, when it is not possible or convenient to use other VTL operators, Eval is the 1845 recommended method of customizing the language operations.
- However, as explained in the section "Extensibility and Customizability" of the "General Characteristics of VTL" above, calling external functions has some drawbacks in respect to the use of the proper VTL operators. The transformation rules would be not understandable unless such external functions are properly documented and shared and could become dependent on the IT implementation, less abstract and less user oriented. Moreover, the external functions cannot be parsed (as if they were built through VTL operators) and this could make the expressions more error-prone. External routines should be used only for

- 1853 specific needs and in limited cases, whereas widespread and generic needs should be fulfilled1854 through the operators of the language.
- 1855 While the "Eval" operator is part of VTL, the invoked external calculation functions are not.
 1856 Therefore they are considered as customized parts under the governance, and are
 1857 responsibility and charge of the organizations which use it.
- 1858 Another possible form of customization is the extension of VTL by means of non-standard 1859 operators/clauses. This kind of extension is deprecated, because it would compromise the 1860 possibility of sharing validation rules and using common tools (for example, a standard parser 1861 would consider an expression containing non-standard operators as in error).
- 1862 Organizations possibly extending VTL through non-standard operators/clauses would 1863 operate on their own total risk and responsibility, also for any possible maintenance activity 1864 deriving from VTL modifications.

1865 Relations with the GSIM Information Model

As explained in the section "VTL Information Model", VTL 1.0 is inspired by GSIM 1.1 as much as possible, in order to provide a formal model at business level against which other information models can be mapped, and to facilitate the implementation of VTL with standards like SDMX, DDI and possibly others.

- GSIM faces many aspects that are out of the VTL scope; the latter uses only those GSIM
 artefacts which are strictly related to the representation of validations and transformations.
 The referenced GSIM artefacts have been assessed against the requirements for VTL and, in
 some cases, adapted or improved as necessary, as explained earlier. No assessment was made
 about those GSIM artefacts which are out of the VTL scope.
- 1875 In respect to GSIM, VTL considers both unit and dimensional data as mathematical functions 1876 having a certain structure in term of independent and dependent variables. This leads to a 1877 simplification, as unit and dimensional data can be managed in the same way, but it also 1878 introduces some slight differences in data representation. The aim of the VTL Task Force is to 1879 propose the adoption of this adjustment for the next GSIM versions.
- The VTL IM allows defining the Value Domains (as in GSIM) and their subsets (not explicitly envisaged in GSIM), needed for validation purposes. In order to be compliant, the GSIM artefacts are used for modelling the Value Domains and a similar structure is used for modelling their subsets. Even in this case, the VTL task force will propose the explicit introduction of the Value Domain Subsets in future GSIM versions.
- 1885 VTL is based on a model for defining mathematical expressions which is called
 1886 "Transformation model". GSIM does not have a Transformation model, which is however
 1887 available in the SDMX IM. The VTL IM has been based on the SDMX Transformation model,
 1888 with the intention of suggesting its introduction in future GSIM versions.
- Some misunderstanding may arise from the fact that GSIM, DDI, SDMX and other standards also have a Business Process model. The connection between the Transformation model and the Business Process model has been neither analysed nor modelled in VTL 1.0. One reason is that the business process models available in GSIM, DDI and SDMX are not yet fully compatible and univocally mapped.

1894 It is worth nothing that the Transformation and the Business Process models address 1895 different matters. In fact, the former allows defining validation and calculation rules in the 1896 form of mathematical expressions (like in a spreadsheet) while the latter allows defining a 1897 business process, made of tasks to be executed in a certain order. The two models may 1898 coexist and be used together as complementary. For example, a certain task of a business 1899 process (say the validation of a data set) may require the execution of a certain set of validation rules, expressed through the Transformation model used in VTL. Further progress 1900 1901 in this reconciliation is a task which needs some parallel work in GSIM, SDMX and DDI, and 1902 could be reflected in a future VTL version.

1903 Future directions

1904 Structural Validation

We can distinguish two general types of validation according to their goals: "structural validation" and "content validation", i.e. validation of the information content. The former can be defined as the assurance that data observations are compliant with the desired data structure, the latter that the data give a good representation of the phenomena under investigation.

As both DDI and SDMX provide for structural metadata which allow structural validation, the VTL Task Force discussed whether VTL has to support structural validation or not. The conclusion was affirmative, considering that the use of different kinds of structural metadata is not homogeneous among organizations and among implementing standards and that it could be useful to support all kind of validations using the same method.

1915 It has been acknowledged, however, that this makes it possible to express structural 1916 validation rules in two alternative ways: through structural metadata or through VTL rules. 1917 Obviously, different choices by different organizations might compromise the possibility of 1918 exchanging, understanding and applying validation rules defined by others: the two forms of 1919 expressing structural validation rules should be made equivalent, in order to make it possible 1920 to transform one into the other, if needed.

1921 This VTL 1.0 version supports structural validation but does not provide yet for an 1922 equivalence with and easy conversion of structural metadata. This topic is intended to be 1923 covered in future work for a following VTL version.

1924Reusable rules

A main requirement expressed in the VTL public consultation is to allow generic and reusable

rules, in order to apply the same rule in many cases. A typical example is to check that the values of a certain variable belong to a certain set of values.

1928 In VTL 1.0, such rules have to be written for each case. As structural metadata are typically 1929 reusable, only the structural validation rules defined through structural metadata are 1930 reusable at the moment.

Reusable rules will be supported in a following VTL version, also through the use of "macro"operators (new operators defined by combining the existing ones).

1933

Other operators

1935 In the VTL public consultation, some other kinds of operators have been requested (in 1936 addition to the "macro" operators already mentioned). For example, it was highlighted the 1937 lack of operators to manipulate dates and times, to convert different units of measure and to 1938 deal with time series. Operators of these kinds will be introduced in a following VTL version.

1939 It was also underlined that sometimes it is not easy to understand how to perform some kind

1940 of data manipulation. For example the possibility of converting the codes (from a coding

1941 system to another) is in some way "hidden" in the hierarchy operator. Cases of this kind may

1942 lead to a more explicit documentation or the introduction of more specific operators.

1943 Annex 1 - EBNF

- 1944 The VTL 1.0 language is also expressed in EBNF (Extended Backus-Naur Form).
- 1945 EBNF is a standard¹⁵ meta-syntax notation, typically used to describe a Context-Free grammar
- 1946 and represents an extension to BNF (Backus-Naur Form) syntax. Indeed, any language
- described with BNF notation can be also expressed in EBNF (although expressions aretypically lengthier).
- 1949 Intuitively, an EBNF consists of terminal symbols and non-terminal production rules. 1950 Terminal symbols are the alphanumeric characters (but also punctuation marks, whitespace,
- 1951 etc.) that are allowed singularly or in a combined fashion. Production rules are the rules
- 1952 governing how terminal symbols can be combined in order to produce words of the language
- 1953 (i.e. legal sequences).
- 1954 More details about EBNF notation can be found on:
- 1955 <u>http://en.wikipedia.org/wiki/Extended_Backus-Naur_Form</u>

1956 Properties of VTL grammar

1957 VTL can be described in terms of a Context-Free grammar¹⁶, with productions of the form $V \rightarrow W$, where *V* is a single non-terminal symbol and *w* is a string of terminal and non-terminal symbol.

1959 symbols.

1960 VTL grammar aims at being unambiguous. An ambiguous Context-Free grammar is such that
1961 there exists a string that can be derived with two different paths of production rules,
1962 technically with two different leftmost derivations.

1963 In theoretical computer science, the problem of understanding if a grammar is ambiguous is 1964 undecidable. In practice, many languages adopt a number of strategies to cope with 1965 ambiguities. This is the approach followed in VTL as well. Examples are: the presence of 1966 *associativity* and *precedence* rules for infix operators (such as addition and subtraction); the 1967 existence of compulsory *else* branch in *if-then-else* operator.

- 1968 These devices are reasonably good to guarantee the absence of ambiguity in VTL grammar. 1969 Indeed, real parser generators (for instance YACC¹⁷), can effectively exploit them, in particular 1970 using the mentioned associativity and precedence constrains as well as the relative ordering
- 1970 dising the mentioned associativity and precedence constrains as well as the 1971 of the productions in the grammar itself, which solves ambiguity by default.

¹⁵ ISO/IEC 14977

¹⁶ <u>http://en.wikipedia.org/wiki/Context-free_grammar</u>

¹⁷ <u>http://en.wikipedia.org/wiki/Yacc</u>