

SDMX STANDARDS PART 5

SDMX REGISTRY SPECIFICATION: LOGICAL FUNCTIONALITY AND LOGICAL INTERFACES

VERSION 2.1

Revision 2.0

July 2020



Revision History

Revision	Date	Contents
	April 2011	Initial release
1.0	July 2011	Rectification of problems of the specifications dated April 2011
2.0	July 2020	Addition of VTL (Validation and Transformation Language) package, maintainable artefacts, nameable artefacts to 5.2.3, 6.2.2, 6.2.3, 6.2.4, 7.1.1



Table of Contents

1	Introduction	2
2	Scope and Normative Status	3
3	Scope of the SDMX Registry/Repository	3
3.1	Objective	3
3.2	Structural Metadata	4
3.3	Registration	5
3.4	Notification	5
3.5	Discovery	5
4	SDMX Registry/Repository Architecture	6
4.1	Architectural Schematic	6
4.2	Structural Metadata Repository	7
4.3	Provisioning Metadata Repository	7
5	Registry Interfaces and Services	8
5.1	Registry Interfaces	8
5.2	Registry Services	8
5.2.1	Introduction	8
5.2.2	Structure Submission and Query Service	8
5.2.3	Structure Query Service	9
5.2.4	Data and Reference Metadata Registration Service 1	0
5.2.5	Data and Reference Metadata Discovery 1	1
5.2.6	Subscription and Notification 1	2
5.2.7	Registry Behaviour1	2
6	Identification of SDMX Objects1	4
6.1	Identification, Versioning, and Maintenance 1	4
6.1.1	Identification, Naming, Versioning, and Maintenance Model 1	4
6.2	Unique identification of SDMX objects 1	6



6.2.1	Agencies	. 16
6.2.2	Universal Resource Name (URN)	. 18
6.2.3	Table of SDMX-IM Packages and Classes	. 22
6.2.4	URN Identification components of SDMX objects	. 24
7	Implementation Notes	. 33
7.1	Structural Definition Metadata	. 33
7.1.1	Introduction	. 33
7.1.2	Item Scheme, Structure	. 35
7.1.3	Structure Usage	35
7.2	Data and Metadata Provisioning	. 37
7.2.1	Provisioning Agreement: Basic concepts	. 37
7.2.2	Provisioning Agreement Model – pull use case	. 37
7.3	Data and Metadata Constraints	. 39
7.3.1	Data and Metadata Constraints: Basic Concepts	. 39
7.3.2	Data and Metadata Constraints: Schematic	40
7.3.3	Data and Metadata Constraints: Model	. 41
7.4	Data and Metadata Registration	42
7.4.1	Basic Concepts	42
7.4.2	The Registration Request	42
7.4.3	Registration Response	45
7.5	Subscription and Notification Service	45
7.5.1	Subscription Logical Class Diagram	47
7.5.2	Subscription Information	48
7.5.3	Wildcard Facility	48
7.5.4	Structural Repository Events	49
7.5.5	Registration Events	49
76	Notification	50



7.6.1	Logical Class Diagram	50
7.6.2	Structural Event Component	50
7.6.3	Registration Event Component	51



Corrigendum

The following problems with the specification dated April 2011 have been rectified as described below.

1. Problem

Figure 17 - Logical Class Diagram of Registration of Data and Metadata – shows the Provision Agreement as it was identified in version 2.0, and not as it is identified in version 2.1.

Rectification

Provision Agreement is a Maintainable Artefact at version 2.1 and so the relationship is shown directly to the Provision Agreement class and not indirectly to the Provision Agreement via a ProvisionAgreementRef class.

2. Problem

Figure 17 - Logical Class Diagram of Registration of Data and Metadata – shows the Registration class without the indexAttributes attribute.

Rectification

The attribute indexAttribute attribute is added to the Registration class and a description is of its purpose is given in the table at line 916.

3. Problem

Lines 437 and 648 of the April 2011 document mention that the fixed id for an AgencyScheme is AGENCY_SCHEME whereas it should be AGENCIES.

Rectification

The reference to AGENCY SCHEME is changed to AGENCIES.

Adoption of the Validation and Transformation Language in 2020

The SDMX specifications dated July 2011 envisaged the adoption of a language aimed at defining algorithms for the derivation of the data and presented a basic framework requiring however further elaboration for its actual use.

Following the adoption of the Validation and Transformation Language (VTL) version 2.0 and its application to SDMX 2.1, this section of the SDMX specifications has been integrated by introducing the VTL package, maintainable artefacts, nameable artefacts to the sections 5.2.3, 6.2.2, 6.2.3, 6.2.4 and 7.1.1.



1 Introduction

The business vision for SDMX envisages the promotion of a "data sharing" model to facilitate low-cost, high-quality statistical data and metadata exchange. Data sharing reduces the reporting burden of organisations by allowing them to publish data once, and let their counterparties "pull" data and related metadata as required. The scenario is based on:

 the availability of an abstract information model capable of supporting timeseries and cross-sectional data, structural metadata, and reference metadata (SDMX-IM)

standardised XML schemas derived from the model (SDMX-ML)

the use of web-services technology (XML, XSD, WSDL, WADL)

Such an architecture needs to be well organised, and the SDMX Registry/Repository (SDMX-RR) is tasked with providing structure, organisation, and maintenance and query interfaces for most of the SDMX components required to support the data-sharing vision.

However, it is important to emphasis that the SDMX-RR provides support for the submission and retrieval of all SDMX structural metadata and provisioning metadata. Therefore, the Registry not only supports the data sharing scenario, but this metadata is also vital in order to provide support for data and metadata reporting/collection, and dissemination scenarios.

Standard formats for the exchange of aggregated statistical data and metadata as prescribed in SDMX v2.1 are envisaged to bring benefits to the statistical community because data reporting and dissemination processes can be made more efficient.

As organisations migrate to SDMX enabled systems, many XML (and conventional) artefacts will be produced (e.g. Data Structure, Metadata Structure, Code List and Concept definitions (often collectively called structural metadata), XML schemas generated from data and metadata structure definitions, XSLT style-sheets for transformation and display of data and metadata, terminology references, etc.). The SDMX model supports interoperability, and it is important to be able to discover and share these artefacts between parties in a controlled and organized way.

 This is the role of the registry.

 With the fundamental SDMX standards in place, a set of architectural standards are needed to address some of the processes involved in statistical data and metadata exchange, with an emphasis on maintenance, retrieval and sharing of the structural metadata. In addition, the architectural standards support the registration and discovery of data and referential metadata.

These architectural standards address the 'how' rather than the 'what', and are aimed at enabling existing SDMX standards to achieve their mission. The architectural standards address registry services which initially comprise:

- structural metadata repository
- data and metadata registration
- query



The registry services outlined in this specification are designed to help the SDMX community manage the proliferation of SDMX assets and to support data sharing for reporting and dissemination.

2 Scope and Normative Status

The scope of this document is to specify the logical interfaces for the SDMX registry in terms of the functions required and the data that may be present in the function call, and the behaviour expected of the registry.

In this document, functions and behaviours of the Registry Interfaces are described in four ways:

in text

- with tables
- with UML diagrams excerpted from the SDMX Information Model (SDMX-IM)
- with UML diagrams that are not a part of the SDMX-IM but are included here for clarity and to aid implementations (these diagram are clearly marked as "Logical Class Diagram ...")

Whilst the introductory section contains some information on the role of the registry, it is assumed that the reader is familiar with the uses of a registry in providing shared metadata across a community of counterparties.

Note that sections 5 and 6 contain normative rules regarding the Registry Interface and the identification of registry objects. Further, the minimum standard for access to the registry is via a REST interface (HTTP or HTTPS), as described in the appropriate sections. The notification mechanism must support e-mail and HTTP/HTTPS protocols as described. Normative registry interfaces are specified in the SDMX-ML specification (Part 03 of the SDMX Standard). All other sections of this document are informative.

Note that although the term "authorised user" is used in this document, the SDMX standards do not define an access control mechanism. Such a mechanism, if required, must be chosen and implemented by the registry software provider.

3 Scope of the SDMX Registry/Repository

3.1 Objective

The objective of the SDMX registry/repository is, in broad terms, to allow organisations to publish statistical data and reference metadata in known formats such that interested third parties can discover these data and interpret them accurately and correctly. The mechanism for doing this is twofold:

- 1. To maintain and publish structural metadata that describes the structure and valid content of data and reference metadata sources such as databases, metadata repositories, data sets, metadata sets. This structural metadata enables software applications to understand and to interpret the data and reference metadata in these sources.
- 2. To enable applications, organisations, and individuals to share and to discover data and reference metadata. This facilitates data and reference metadata dissemination by implementing the data sharing vision of SDMX.



3.2 Structural Metadata

Setting up structural metadata and the exchange context (referred to as "data provisioning") involves the following steps for maintenance agencies:

136 137

135

133 134

> agreeing and creating a specification of the structure of the data (called a Data Structure Definition or DSD in this document but also known as "key family") which defines the dimensions, measures and attributes of a dataset and their valid value set

138 139 140

141

142

if required, defining a subset or view of a DSD which allows some restriction of content called a "dataflow definition"

143 144 agreeing and creating a specification of the structure of reference metadata (Metadata Structure Definition) which defines the attributes and presentational arrangement of a Metadataset and their valid values and content

145 146 147

 if required, defining a subset or view of a MSD which allows some restriction of content called a "metadataflow definition"

149 150

148

 defining which subject matter domains (specified as a Category Scheme) are related to the Dataflow and Metadataflow Definitions to enable browsing

151 152 defining one or more lists of Data Providers (which includes metadata providers)

153 154 defining which Data Providers have agreed to publish a given Dataflow and/or Metadataflow Definition - this is called a Provision Agreement



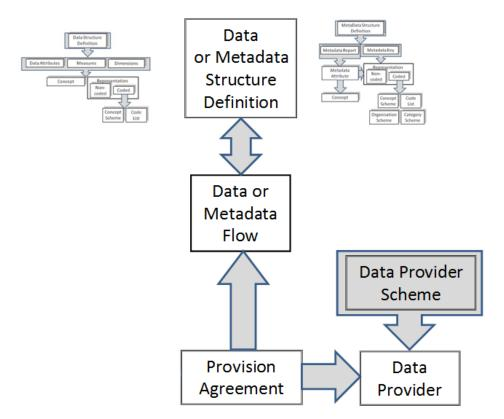


Figure 1: Schematic of the Basic Structural Artifacts in the SDMX-IM



3.3 Registration

Publishing the data and reference metadata involves the following steps for a Data Provider:

161 162 163

164

165

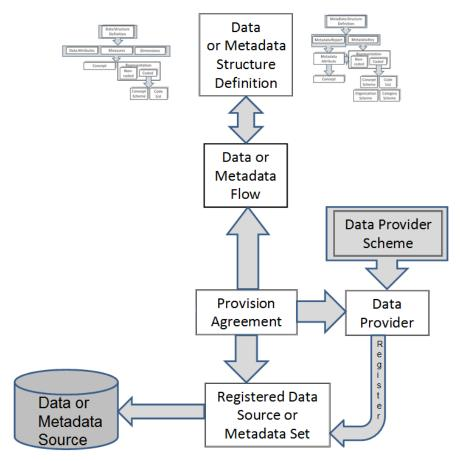
166 167

168 169

158 159

160

- making the reference metadata and data available in SDMX-ML conformant data files or databases (which respond to an SDMX-ML query with SDMX-ML data). The data and reference metadata files or databases must be webaccessible, and must conform to an agreed Dataflow or Metadataflow Definition (Data Structure Definition or Metadata Structure Definition subset)
- registering the existence of published reference metadata and data files or databases with one or more SDMX registries



170 171

172173

Figure 2: Schematic of Registered Data and Metadata Sources in the SDMX-IM

3.4 Notification

Notifying interested parties of newly published or re-published data, reference metadata or changes in structural metadata involves:

174 175 176

177

178

179

180 181 registry support of a subscription-based notification service which sends an email or notifies an HTTP address announcing all published data that meets the criteria contained in the subscription request

3.5 Discovery

Discovering published data and reference metadata involves interaction with the registry to fulfil the following logical steps that would be carried out by a user



interacting with a service that itself interacts with the registry and an SDMX-enabled data or reference metadata resource:

182

183

184

- optionally browsing a subject matter domain category scheme to find Dataflow Definitions (and hence Data Structure Definitions) and Metadataflows which structure the type of data and/or reference metadata being sought
- 190 191 192 193

189

 build a query, in terms of the selected Data Structure Definition or Metadata Structure Definition, which specifies what data are required and submitting this to a service that can query an SDMX registry which will return a list of (URLs of) data and reference metadata files and databases which satisfy the query

194 195 196

197

198

199

200201

202

 processing the query result set and retrieving data and/or reference metadata from the supplied URLs

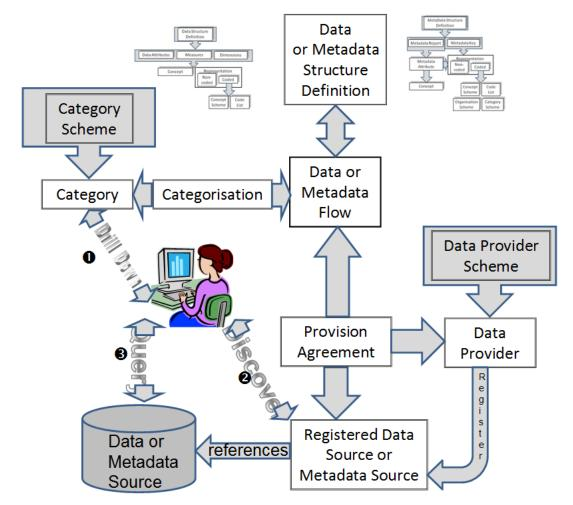


Figure 3: Schematic of Data and Metadata Discovery and Query in the SDMX-IM

4 SDMX Registry/Repository Architecture

4.1 Architectural Schematic

The architecture of the SDMX registry/repository is derived from the objectives stated above. It is a layered architecture that is founded by a structural metadata repository



 which supports a provisioning metadata repository which supports the registry services. These are all supported by the SDMX-ML schemas. Applications can be built on top of these services which support the reporting, storage, retrieval, and dissemination aspects of the statistical lifecycle as well as the maintenance of the structural metadata required to drive these applications.

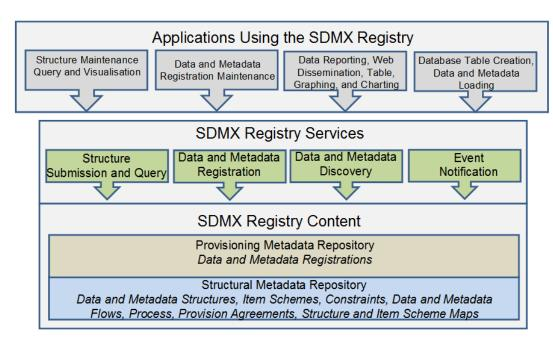


Figure 4: Schematic of the Registry Content and Services

4.2 Structural Metadata Repository

The basic layer is that of a structural metadata service which supports the lifecycle of SDMX structural metadata artefacts such as Maintenance Agencies, Data Structure Definitions, Metadata Structure Definitions, Provision Agreements, Processes etc. This layer is supported by the Structure Submission and Query Service.

Note that the SDMX-ML Submit Structure Request message supports all of the SDMX structural artefacts. The only structural artefacts that are not supported by the SDMX-ML Submit Structure Request are::

- Registration of data and metadata sources
- Subscription and Notification

Separate registry-based messages are defined to support these artefacts.

4.3 Provisioning Metadata Repository

The function of this repository is to support the definition of the structural metadata that describes the various types of data-store which model SDMX-conformant databases or files, and to link to these data sources. These links can be specified for a data provider, for a specific data or metadata flow. In the SDMX model this is called the Provision Agreement.

This layer is supported by the Data and Metadata Registration Service.



5 Registry Interfaces and Services

233	5.1	Registry	' Interfaces
-----	------------	----------	--------------

234 The Registry Interfaces are:

232

236

237238

239240

241

242

243

244245

246247

248

249250

251

252 253

254

255256

257

258

259

260 261

262

263264

265

266

270

272273

275

- Notify Registry Event
 - Submit Subscription Request
 - Submit Subscription Response
 - Submit Registration Request
 - Submit Registration Response
 - Query Registration Request
 - Query Registration Response
 - Query Subscription Request
 - Query Subscription Response
 - Submit Structure Request
 - Submit Structure Response

The registry interfaces are invoked in one of two ways:

1. The interface is the name of the root node of the SDMX-ML document

2. The interface is invoked as a child element of the RegistryInterface message where the RegistryInterface is the root node of the SDMX-ML document.

In addition to these interfaces the registry must support a mechanism for querying for structural metadata. This is detailed in 5.2.2.

All these interactions with the Registry – with the exception of Notify Registry Event – are designed in pairs. The first document – the one which invokes the SDMX-RR interface, is a "Request" document. The message returned by the interface is a "Response" document.

It should be noted that all interactions are assumed to be synchronous, with the exception of Notify Registry Event. This document is sent by the SDMX-RR to all subscribers whenever an even occurs to which any users have subscribed. Thus, it does not conform to the request-response pattern, because it is inherently asynchronous.

5.2 Registry Services

5.2.1 Introduction

The services described in this section do not imply that each is implemented as a discrete web service.

5.2.2 Structure Submission and Query Service

271 This service must implement the following SDMX-ML Interfaces:

- SubmitStructureRequest
- SubmitStructureResponse

These interfaces allow structural definitions to be created, modified, and removed in a controlled fashion. It also allows the structural metadata artefacts to be queried and



retrieved either in part or as a whole. In order for the architecture to be scalable, the finest-grained piece of structural metadata that can be processed by the SDMX-RR is a MaintainableArtefact (see next section on the SDMX Information Model).

280 281

282

283

284 285

286

278

279

5.2.3 Structure Query Service

The registry must support a mechanism for querying for structural metadata. This mechanism can be one or both of the SDMX-ML Query message and the SDMX REST interface for structural metadata (this is defined in Part 7 of the SDMX standards). The registry response to both of these query mechanisms is the SDMX Structure message which has as its root node

287 288 289

Structure

290 291

The SDMX structural artefacts that may be queried are:

292293

294295

296

297

298

299

300

301

302 303

304

305 306

307

- dataflows and metadataflows
- data structure definitions and metadata structure definitions
- codelists
 - concept schemes
 - reporting taxonomies
 - provision agreements
 - structure sets
 - processes
 - hierarchical code lists
 - constraints
 - category schemes
 - categorisations and categorised objects (examples are categorised dataflows and metadatflows, data structure definitions, metadata structure definitions, provision agreements registered data sources and metadata sources)
 - organisation schemes (agency scheme, data provider scheme, data consumer scheme, organisation unit scheme)

308 309 310

Due to the VTL implementation the other structural artefact that may be queried are:

311 312

313

314

315

316

- transformation schemes
- custom type schemes
- name personalisation schemes
- vtl mapping schemes
 - ruleset schemes
 - user defined operator schemes

317 318 319

The SDMX query messages that are a part of the SDMX-ML Query message are:

320 321

322

323 324

- StructuresQuery
- DataflowQuery
- MetadataflowQuery
 - DataStructureQuery
 - MetadataStructureQuery
- 326 CategorySchemeQuery
- 327 ConceptScheneQuery



- 328 CodelistQuery
- HierarchicalCodelistQuery
- OrganisationSchemeQuery
- ReportingTaxonomyQuery
 - StructureSetQuery
- ProcessQuery
 - CategorisationQuery
 - ProvisionAgreementQuery
 - ConstraintQuery

332

334

335

Due to the VTL implementation the other query messages that became a part of the SDMX-ML Query message are:

339 340 341

342 343

345

346

- TransformationSchemeQuery
- CustomTypeSchemeQuery
- VtlMappingSchemeQuery
- NamePersonalisationSchemeQuery
 - RulesetSchemeQuery
 - UserDefinedOperatorSchemeQuery

347 5.2.4 Data and Reference Metadata Registration Service

This service must implement the following SDMX-ML Interfaces:

348 349 350

351

352

- SubmitRegistrationRequest
- SubmitRegistrationResponse
- QueryRegistrationRequest
- QueryRegistrationResponse

353 354 355

356

357

358 359

360

361

The Data and Metadata Registration Service allows SDMX conformant XML files and web-accessible databases containing published data and reference metadata to be registered in the SDMX Registry. The registration process MAY validate the content of the data-sets or metadata-sets, and MAY extract a concise representation of the contents in terms of concept values (e.g. values of the data attribute, dimension, metadata attribute), or entire keys, and storing this as a record in the registry to enable discovery of the original data-set or metadata-set. These are called Constraints in the SDMX-IM.

362 363 364

The Data and Metadata Registration Service MAY validate the following, subject to the access control mechanism implemented in the Registry:

365 366 367

368

369 370

371 372

373 374

375

376

- that the data provider is allowed to register the data-set or metadata-set
- that the content of the data set or metadata set meets the validation constraints. This is dependent upon such constraints being defined in the structural repository and which reference the relevant Dataflow, Metadataflow, Data Provider, Data Structure Definition, Metadata Structure Definition, Provision Agreement
- that a queryable data source exists this would necessitate the registration service querying the service to determine its existence
- that a simple data source exists (i.e. a file accessible at a URL)
- that the correct Data Structure Definition or Metadata Structure Definition is used by the registered data



- that the components (Dimensions, Attributes, Measures, Identifier Components etc.) are consistent with the Data Structure Definition or Metadata Structure Definition
- that the valid representations of the concepts to which these components correspond conform to the definition in the Data Structure Definition or Metadata Structure Definition

The Registration has an action attribute which takes one of the following values:

Action Attribute Value	Behaviour				
Append	Add this registration to the registry				
Replace	Replace the existing Registration with this Registration identified by the id in the Registration of the Submit Registration Request				
Delete	Delete the existing Registration identified by the id in the Registration of the Submit Registration Request				

The Registration has three Boolean attributes which may be present to determine how an SDMX compliant Dataset or Metadata Set indexing application must index the Datasets or Metadata Set upon registration. The indexing application behaviour is as follows:

Boolean Attribute	Behaviour if Value is "true"
indexTimeSeries	A compliant indexing application must index all the time series keys (for a Dataset registration) or metadata target values (for a Metadata Set registration)
indexDataSet	A compliant indexing application must index the range of actual (present) values for each dimension of the Dataset (for a Dataset registration) or the range of actual (present) values for each Metadata Attribute which takes an enumerated value.
	Note that for data this requires much less storage than full key indexing, but this method cannot guarantee that a specific combination of Dimension values (the Key) is actually present in the Dataset
indexReportingPeriod	A compliant indexing application must index the time period range(s) for which data are present in the Dataset or Metadata Set

5.2.5 Data and Reference Metadata Discovery

The Data and Metadata Discovery Service implements the following Registry Interfaces:

- QueryRegistrationRequest
- QueryRegistrationResponse



5.2.6 Subscription and Notification

The Subscription and Notification Service implements the following Registry Interfaces:

- SubmitSubscriptionRequest
- SubmitSubscriptionResponse

NotifyRegistryEvent

The data sharing paradigm relies upon the consumers of data and metadata being able to pull information from data providers' dissemination systems. For this to work efficiently, a data consumer needs to know when to pull data, i.e. when something has changed in the registry (e.g. a dataset has been updated and re-registered). Additionally, SDMX systems may also want to know if a new Data Structure Definition, Code List or Metadata Structure Definition has been added. The Subscription and Notification Service comprises two parts: subscription management, and notification.

Subscription management involves a user submitting a subscription request which contains:

 a query or constraint expression in terms of a filter which defines the events for which the user is interested (e.g. new data for a specific dataflow, or for a domain category, or changes to a Data Structure Definition).

 a list of URIs or end-points to which an XML notification message can be sent. Supported end-point types will be email (mailto:) and HTTP POST (a normal http:// address)

 request for a list of submitted subscriptions

Notification requires that the structural metadata repository and the provisioning metadata repository monitor any event which is of interest to a user (the object of a subscription request query), and to issue an SDMX-ML notification document to the

432 end-points specified in the relevant subscriptions.

deletion of a subscription

433 5.2.7 Registry Behaviour

The following table defines the behaviour of the SDMX Registry for the various Registry Interface messages.

Interface	Behaviour
All	1) If the action is set to "replace" then the entire contents of the existing maintainable object in the Registry MUST be replaced by the object submitted, unless the final attribute is set to "true" in which case the only changes that are allowed are to the following constructs:
	 Name – this applies to the Maintainable object and its contained elements, such a Code in a Code list.
	Description - this applies to the Maintainable



Interface	Behaviour		
	object and its contained elements, such a Code in a Code list.		
	 Annotation - this applies to the Maintainable object and its contained elements, such a Code in a Code list. 		
	validTo		
	 validFrom 		
	structureURL		
	serviceURL		
	• uri		
	isExternalReference		
	2) Cross referenced structures MUST exist in either the submitted document (in Structures or Structure Location) or in the registry to which the request is submitted.		
	3) If the action is set to "delete" then the Registry MUST verify that the object can deleted. In order to qualify for deletion the object must:		
	a) Not have the final attribute set to "true"		
	b) Not be referenced from any other object in the Registry.		
	4) The version rules in the SDMX Schema documentation MUST be obeyed.		
	5) The specific rules for the elements and attributes documented in the SDMX Schema MUST be obeyed.		
SubmitStructureRequest	Structures are submitted at the level of the Maintainable Artefact and the behaviour in "All" above is therefore at the level of the Maintainable Artefact.		
SubmitProvisioningRequest	No additional behaviour.		
Submit Registration Request	If the datasource is a file (simple datasource) then the file MAY be retrieved and indexed according to the Boolean attributes set in the Registration.		



Interface	Behaviour
	For a queryable datasource the Registry MAY validate that the source exists and can accept an SDMX-ML data query.

6 Identification of SDMX Objects

6.1 Identification, Versioning, and Maintenance

All major classes of the SDMX Information model inherit from one of:

- **IdentifiableArtefact** this gives an object the ability to be uniquely identified (see following section on identification), to have a user-defined URI, and to have multi-lingual annotations.
- NamableArtefact this has all of the features of IdentifiableArtefact plus the ability to have a multi-lingual name and description,
- VersionableArtefact this has all of the above features plus a version number and a validity period.
- MaintainableArtefact this has all of the above features, and indication as
 to whether the object is "final" and cannot be changed or deleted, registry and
 structure URIs, plus an association to the maintenance agency of the object.

6.1.1 Identification, Naming, Versioning, and Maintenance Model

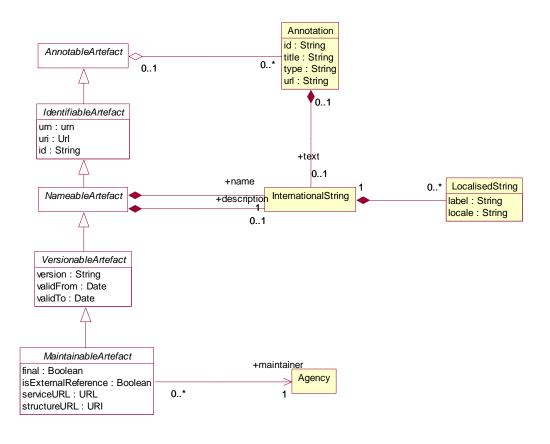




Figure 5: Class diagram of fundamental artefacts in the SDMX-IM

The table below shows the identification and related data attributes to be stored in a registry for objects that are one of:

456 457 458

454

455

Annotable

459

• Identifiable

460

Nameable

461

Versionable

462

Maintainable

Object Type	Data Attributes	Status	Data type	Notes
Annotable	AnnotationTitle	С	string	
	AnnotationType	С	string	
	AnnotationURN	С	string	
	AnnotationText in the form of International String	С		This can have language- specific variants.
Identifiable	all content as for Annotable plus			
	id	M	string	
	uri	С	string	
	urn	С	string	Although the urn is computable and therefore may not be submitted or stored physically, the Registry must return the urn for each object, and must be able to service a query on an object referenced solely by its urn.
Nameable	all content as for Identifiable plus			
	Name in the form of International String	М	string	This can have language- specific variants.
	Description in the form of International String	С	string	This can have language- specific variants.
Versionable	All content as for Identifiable plus			
	version	С	string	This is the version number. If not present the default is 1.0
	validFrom	С	Date/time	
	validTo	С	Date/time	
Maintainable	All content as for Versionable plus			



Object Type	Data Attributes	Status	Data type	Notes
	final		boolean	Value of "true" indicates that this is a final specification and it cannot be changed except as a new version. Note that providing a "final' object is not referenced from another object then it may be deleted.
	isExternalReference	С	boolean	Value of "true" indicates that the actual resource is held outside of this registry. The actual reference is given in the registry URI or the structureURI, each of which must return a valid SDMX-ML file.
	serviceURL	С	string	The url of the service that can be queried for this resource
	structureURL	С	string	The url of the resource.
	(Maintenance) agencyld	М	string	The object must be linked to a maintenance agency.

Table 1: Common Attributes of Object Types

6.2 Unique identification of SDMX objects

6.2.1 Agencies

463

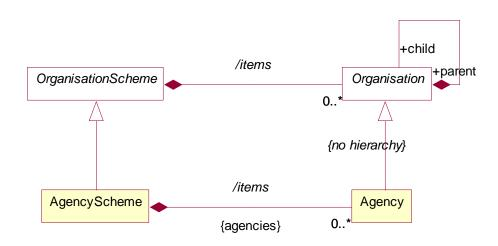
464

465 466

467

468

470 471 The Maintenance Agency in SDMX is maintained in an Agency Scheme which itself is a sub class of Organisation Scheme – this is shown in the class diagram below.



469 Figure 6: Agency Scheme Model

The Agency in SDMX is extremely important. The Agency Id system used in SDMX is an n-level structure. The top level of this structure is maintained by SDMX. Any



Agency in this top level can declare sub agencies and any sub agency can also declare sub agencies. The Agency Scheme has a fixed id and version and is never declared explicitly in the SDMX object identification mechanism.

In order to achieve this SDMX adopts the following rules:

- 1. Agencies are maintained in an Agency Scheme (which is a sub class of Organisation Scheme)
- 2. The agency of the Agency Scheme must also be declared in a (different) Agency Scheme.
- 3. The "top-level" agency is SDMX and maintains the "top-level" Agency Scheme.
- 4. Agencies registered in the top-level scheme can themselves maintain a single Agency Scheme. Agencies in these second-tier schemes can themselves maintain a single Agency Scheme and so on.
- 5. The AgencyScheme cannot be versioned and so take a default version number of 1.0 and cannot be made "final".
- 6. There can be only one AgencyScheme maintained by any one Agency. It has a fixed Id of AGENCIES.
- 7. The /hierarchy of Organisation is not inherited by Maintenance Agency thus each Agency Scheme is a flat list of Maintenance Agencies.
- 8. The format of the agency identifier is <code>agencyID.agencyID</code> etc. The top-level agency in this identification mechanism is the agency registered in the SDMX agency scheme. In other words, SDMX is not a part of the hierarchical ID structure for agencies. However SDMX is, itself, a maintenance agency and is contained in the top-level Agency Scheme.

This supports a hierarchical structure of agencyID.

An example is shown below.

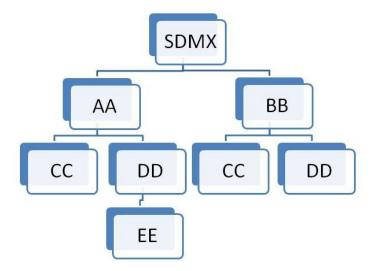


Figure 7: Example of Hierarchic Structure of Agencies

The following organizations maintain an Agency Scheme.

SDMX – contains Agencies AA, BB



- AA contains Agencies CC, DD
 - BB contains Agencies CC, DD
 - DD Contains Agency EE

Each agency is identified by its full hierarchy excluding SDMX.

509 510 511

507

508

e.g. the id of EE as an agencyID is AA.DD.EE

512 513

An example of this is shown in the XML snippet below.

514

```
|<structure:Codelists>
><structure:Codelist id"=CL_BOP" agencyID="SDMX" version="1.0"
urn="urn:sdmx:org.sdmx.infomodel. codelist.Codelist =SDMX:CL_BOP[1.0]">
   <common:Name>name</common:Name>
</structure:Codelist>
><structure:Codelist id"=CL_BOP" agencyID="AA" version="1.0"
urn="urn:sdmx:org.sdmx.infomodel. codelist.Codelist =AA:CL_BOP[1.0]" >
   <common:Name>name</common:Name>
</structure:Codelist>
><structure:Codelist id"=CL_BOP" agencyID="AA.CC" version="1.0"
urn="urn:sdmx:org.sdmx.infomodel.codelist.Codelist=AA.CC:CL_BOP[1.0]" >
    <common:Name>name</common:Name>
</structure:Codelist>
><structure:Codelist id"=CL_BOP" agencyID="BB.CC" version="1.0"
urn="urn:sdmx:org.sdmx.infomodel. codelist.Codelist =BB.CC:CL_BOP[1.0]">
    <common:Name>name</common:Name>
</structure:Codelist>
```

515 516

Figure 8: Example Showing Use of Agency Identifiers

517 518

519

520

521 522

523

524

525 526

527 528

529

530

531

Each of these maintenance agencies has an identical Code list with the Id CL_BOP. However, each is uniquely identified by means of the hierarchic agency structure.

6.2.2 Universal Resource Name (URN)

6.2.2.1 Introduction

</structure:Codelists>

To provide interoperability between SDMX Registry/Repositories in a distributed network environment, it is important to have a scheme for uniquely identifying (and thus accessing) all first-class (Identifiable) SDMX-IM objects. Most of these unique identifiers are composite (containing maintenance agency, or parent object identifiers), and there is a need to be able to construct a unique reference as a single string. This is achieved by having a globally unique identifier called a universal resource name (URN) which is generated from the actual identification components in the SDMX-RR APIs. In other words, the URN for any Identifiable Artefact is constructed from its component identifiers (agency, Id, version etc.).

6.2.2.2 URN Structure

Case Rules for URN

532 533

For the URN, all parts of the string are case sensitive. The Id of any object must be UPPER CASE. Therefore, CRED_ext_Debt is invalid and it should be CRED_EXT_DEBT.

537 538

The generic structure of the URN is as follows:



540 SDMXprefix.SDMX-IM-package-name.class-name=agency-541 id:maintainedobject-id(maintainedobject-version).*container-542 object-id.object-id

543 * this

* this can repeat and may not be present (see explanation below)

Note that in the SDMX Information Model there are no concrete Versionable Artefacts that are not a Maintainable Artefact. For this reason the only version information that is allowed is for the maintainable object.

The Maintenance agency identifier is separated from the maintainable artefact identifier by a colon ':'. All other identifiers in the SDMX URN syntax are separated by a period(.).

6.2.2.3 Explanation of the generic structure

In the explanation below the actual object that is the target of the URN is called the **actual object**.

SDMXPrefix: urn:sdmx:org.

SDMX-IM package name: sdmx.infomodel.package=

The packages are:

base codelist conceptscheme datastructure categoryscheme registry

metadatastructure process

mapping

 transformation (added for VTL)

maintainable-object-id is the identifier of the maintainable object. This will always be present as all identifiable objects are either a maintainable object or contained in a maintainable object.

(maintainable-object-version) is the version of the maintainable object and is enclosed in round brackets (). It will always be present.

container-object-id is the identifier of an intermediary object that contains the actual object which the URN is identifying. It is not mandatory as many actual objects do not have an intermediary container object. For instance, a Code is in a maintained object (Code List) and has no intermediary container object, whereas a Metadata Attribute has an intermediary container object (Report Structure) and may have an intermediary container object which is its parent Metadata Attribute. For this reason the container object id may repeat, with each repetition identifying the object at the next-lower level in its hierarchy. Note that if there is only a single containing object in the model then it is NOT included in the URN structure. This applies to Attribute Descriptor, Dimension Descriptor, and Measure Descriptor where there can be only one such object and this object has a fixed id. Therefore, whilst each of these has a URN, the id of the Attribute Descriptor, Dimension Descriptor, and Measure



589 Descriptor is not included when the actual object is a Data Attribute or a 590 Dimension/Measure Dimension/ Time Dimension, or a Measure.

591 592

593

Note that although a Code can have a parent Code and a Concept can have a parent Concept these are maintained in a flat structure and therefore do not have a container-object-id.

594 595 596

For example the sequence is agency: DSDid (version). DimensionId and not agency: DSDid (version). DimensionDescriptorId. DimensionId.

597 598 599

600

object-id is the identifier of the actual object unless the actual object is a maintainable object. If present it is always the last id and is not followed by any other character.

601 602 603

Generic Examples of the URN Structure

604

605 Actual object is a maintainable

606 SDMXPrefix.SDMX-IM package name.classname=agency 607 id:maintained-object-id(version)

609 610

608 Actual object is contained in a maintained object with no intermediate containing <u>obje</u>ct

- 611 SDMXPrefix.SDMX-IM package name.classname=agency
- 612 id:maintained-object-id(version).object-id

613 614 Actual object is contained in a maintained object with an intermediate containing object

615

616 SDMXPrefix.SDMX-IM package name.classname=agency 617 id:maintained-object-id(version).contained-object-id.object-id

618 619

Actual object is contained in a maintained object with no intermediate containing object but the object type itself is hierarchical

620 621 622

623

624

625

626

In this case the object id may not be unique in itself but only within the context of the hierarchy. In the general syntax of the URN all intermediary objects in the structure (with the exception, of course, of the maintained object) are shown as a contained object. An example here would be a Category in a Category Scheme. The Category is hierarchical and all intermediate Categories are shown as a contained object. The example below shows the generic structure for Category Scheme/Category/Category

627 628 629

630

```
SDMXPrefix.SDMX-IM package name.classname=agency
id:maintained-object-id(version).contained-object-id.object-id
```

631 632 633

Actual object is contained in a maintained object with an intermediate containing object and the object type itself is hierarchical

634 In this case the generic syntax is the same as for the example above as the parent 635 object is regarded as a containing object, even if it is of the same type. An example here is a Metadata Attribute where the contained objects are Report Structure (first 636 637 contained object id) and Metadata Attribute (subsequent contained object Ids). The



638 example below shows the generic structure for MSD/Report Structure/Metadata Attribute/Metadata Attribute 639

640

- 641 SDMXPrefix.SDMX-IM package name.classname=agency
- 642 id:maintained-object-id(version).contained-object-id.
- 643 contained-object-id contained-object-id.object-id

Concrete Examples of the URN Structure

644 645 646

The Data Structure Definition CRED EXT DEBT version 1.0 maintained by the top level Agency TFFS would have the URN:

647 648

649 urn:sdmx:org.sdmx.infomodel.datastructure.DataStucture=TFFS:CRED EXT 650 DEBT(1.0)

The URN for a code for Argentina maintained by ISO in the code list CL_3166A2 651 652 version 1.0 would be:

653

654 urn:sdmx:org.sdmx.infomodel.codelist.Code=ISO:CL 3166A2(1.0).AR

655

The URN for a category (id of 1) which has parent category (id of 2) maintained by SDMX in the category scheme SUBJECT_MATTER_DOMAINS version 1.0 would 656 657

658

659 urn:sdmx:org.sdmx.infomodel.categoryscheme.Category=SDMX:SUBJE 660 CT MATTER DOMAINS (1.0).1.2

661 662

663

The URN for a Metadata Attribute maintained by SDMX in the MSD CONTACT METADATA version 1.0 in the Report Structure CONTACT REPORT where the hierarchy of the Metadata Attribute

664 CONTACT DETAILS/CONTACT NAME would be:

665

666 urn:sdmx:org.sdmx.infomodel.metadatastructure.MetadataAttribut 667 e=SDMX:CONTACT METADATA(1.0).CONTACT REPORT.CONTACT DETAILS.CO 668 NTACT NAME

669

The TFFS defines ABC as a sub Agency of TFFS then the URN of a Dataflow maintained by ABC and identified as EXTERNAL_DEBT version 1.0 would be:

670 671

672 urn:sdmx:org.sdmx.infomodel.datastructure.Dataflow=TFFS.ABC:EX 673 TERNAL DEBT(1.0)

674 675

676

677

The SDMX-RR MUST support this globally unique identification scheme. The SDMX-RR MUST be able to create the URN from the individual identification attributes submitted and to transform the URN to these identification attributes. The identification attributes are:

678 679 680

- Identifiable and Nameable Artefacts: id (in some cases this id may be hierarchic)
- 681 682 683

684

The SDMX-RR MUST be able to resolve the unique identifier of an SDMX artefact and to produce an SDMX-ML rendering of that artefact if it is located in the Registry.

Maintainable Artefacts: id, version, agencyld,



6.2.3 Table of SDMX-IM Packages and Classes

The table below lists all of the packages in the SDMX-IM together with the concrete classes that are in these packages and whose objects have a URN.

Package	URN Classname (model classname where this is different)
base	Agency
	OrganisationUnitScheme
	AgencyScheme
	DataProviderScheme
	DataConsumerScheme
	OrganisationUnit
	DataProvider
	DataConsumer
dataatiii.ati.wa	Data Chiminatura / Data Chiminatura Dafinition
datastructure	DataStructure (DataStructureDefinition)
	AttributeDescriptor
	DataAttribute
	GroupDimensionDescriptor
	DimensionDescriptor
	Dimension
	MeasureDimension
	TimeDimension
	MeasureDescriptor
	PrimaryMeasure
	Dataflow (DataflowDefinition)
metadatastructure	MetadataTarget
	DimensionDescriptorValueTarget
	IdentifiableObjectTarget
	ReportPeriodTarget
	DataSetTarget
	ReportStructure
	MetadataAttribute
	MetadataStructure
	(MetadataStructureDefinition)
	Metadataflow (MetadataflowDefinition)
process	Process
process	ProcessStep
	Transition
	Transition
registry	ProvisionAgreement
	AttachmentConstraint
	ContentConstraint
	Subscription
manning.	Christian Man
mapping	StructureMap
	StructureSet
	ComponentMap



Package	URN Classname (model classname where this is different)
	ConceptSchemeMap
	OrganisationSchemeMap
	CodelistMap
	CategorySchemeMap
	ReportingTaxonomyMap
	ConceptMap
	OrganisationMap
	CodeMap
	HybridCodelistMap
	CategoryMap
	HybridCodeMap
	ReportingCategoryMap
codelist	Codelist
	HierarchicalCodelist
	Hierarchy
	Hierarchy
	Code
	HierarchicalCode
	Level
categoryscheme	CategoryScheme
	Category
	Categorisation
	ReportingTaxonomy
	ReportingCategory
conceptscheme	ConceptScheme
	Concept
transformation	TransformationScheme
	Transformation
	CustomTypeScheme
	CustomType
	NamePersonalisationScheme
	NamePersonalisation
	VtlCodelistMapping
	VtlConceptMapping
	VtlDataflowMapping
	VtlConceptSchemeMapping
	RulesetScheme
	Ruleset
	UserDefinedOperatorScheme
	UserDefinedOperator

Table 2: SDMX-IM Packages and Contained Classes



6.2.4 URN Identification components of SDMX objects

The table below describes the identification components for all SDMX object types that have identification. Note the actual attributes are all Id, but have been prefixed by their class name or multiple class names to show navigation, e.g. conceptSchemeAgencyld is really the Id attribute of the Agency class that is associated to the ConceptScheme.

Note that for brevity the URN examples omit the prefix. All URNs have the prefix

urn:sdmx.org.sdmx.infomodel.{package}.{classname}=

SDMX Class	Key attribute(s)	Example of URN
Agency	The URN for an Agency is shown later in this table. The identification of an Agency in the URN structure for the maintainable object is by means of the agencyId. The AgencyScheme is	IMF Sub agency in the IMF AGENCIES
	not identified as SDMX has a mechanism for identifying an Agency uniquely by its Id. Note that this Id may be hierarchical.	IMF.SubAgency1
*ConceptScheme	conceptSchemeAgencyId:conceptSchemeId(ve rsion)	SDMX:CROSS_DOMAIN_CONCEPTS(1.0)
Concept	conceptSchemeAgencyId: conceptSchemeId(version).conceptId	SDMX:CROSS_DOMAIN_CONCEPTS(1.0).FREQ
*Codelist	codeListAgencyId:codeListId(version)	SDMX:CL_FREQ(1.0)
Code	codeListAgencyId:codelistId(version).codeId	SDMX:CL_FREQ(1.0).Q

^{*} indicates that the object is maintainable.



*Hierarchical Codelist	hierachicalCodelistAgencyId: hierarchicalCodelistId(version)	UNESCO:CL_EXP_SOURCE(1.0)
Hierarchy	hierachicalcodeListAgencyId: hierarchicalcodelistId(version).Hierarchy	UNESCO:CL_EXP_SOURCE(1.0). H-C-GOV
Level	hierachicalcodeListAgencyId: hierarchicalcodelistId(version).Hierarchy.Level	ESTAT:HCL_REGION(1.0).H_1.COUNTRY
HierarchicalCode	hierachicalCodeListAgencyId: hierarchicalcodelistId(version).hierarchy.hierarc hicalCode	UNESCO:CL_EXP_SOURCE(1.0). H-C-GOV.GOV_CODE1
*DataStructure	dataStructureDefintitionAgencyId: dataStructureDefintitionId(version)	TFFS:EXT_DEBT(1.0)
Dimension Descriptor Measure Descriptor Attribute Descriptor	dataStructureDefinitionAgencyId: dataStructureDefinitionId(version). componentListId where the componentListId is the name of the class (there is only one occurrence of each in the Data Structure Definition)	TFFS:EXT_DEBT(1.0).DimensionDescriptor TFFS:EXT_DEBT(1.0).MeasureDescriptor TFFS:EXT_DEBT(1.0).AttributeDescriptor
GroupDimension Descriptor	dataStructureDefinitionAgencyId: dataStructureDefinitionId(version). groupDimensionDescriptorId	TFFS:EXT_DEBT(1.0).SIBLING
Dimension	dataStructureDefinitionAgencyId: dataStructureDefinition (version). dimensionId	TFFS:EXT_DEBT(1.0).FREQ
TimeDimension	dataStructureDefinitionAgencyId: dataStructureDefinition (version). timeDimensionId	TFFS:EXT_DEBT(1.0).TIME_PERIOD
Measure Dimension	dataStructureDefinitionAgencyId: dataStructureDefinition (version).	TFFS:EXT_DEBT(1.0).STOCK_FLOW



	measureDimensionId	
DataAttrribute	dataStructureDefinitionAgencyId: dataStructureDefinition (version). dataAttributeId	TFFS:EXT_DEBT(1.0).OBS_STATUS
PrimaryMeasure	dataStructureDefinitionAgencyId: dataStructureDefinition (version). primaryMeasureId	TFFS:EXT_DEBT(1.0).OBS_VALUE
*Category Scheme	categorySchemeAgencyId: categorySchemeId(version)	IMF:SDDS(1.0)
Category	categorySchemeAgencyId: categorySchemeId(version). categoryId.categoryId categoryId.categoryId etc.	IMF:SDDS(1.0): level_1_category.level_2_category
*Reporting Taxonomy	reportingTaxonomyAgencyId: reportingTaxonomyId(version)	IMF:REP_1(1.0)
ReportingCategory	reportingTaxonomyAgencyId: reportingTaxonomyId(version) reportingcategoryId.reportingcategoryId	IMF:REP_1(1.0): level_1_repcategory.level_2_repcategory
*Categorisation	categorisationAgencyId: categorisationId(version)	IMF:cat001(1.0)
*Organisation Unit Scheme	organisationUnitSchemeAgencyId: organisationUnitSchemeId(version)	ECB:ORGANISATIONS(1.0)
Organisation Unit	organisationUnitSchemeAgencyId: organisationUnitSchemeId(version). organisationUnitId	ECB:ORGANISATIONS(1.0).1F
*AgencyScheme	agencySchemeAgencyId: agencySchemeId(version)	ECB:AGENCIES(1.0)



Agency	agencySchemeAgencyId: agencySchemeId(version). agencyId	ECB:AGENCY(1.0).AA
*DataProvider Scheme	dataProviderSchemeAgencyId: dataProviderSchemeId(version)	SDMX:DATA_PROVIDERS(1.0)
DataProvider	dataProviderSchemeAgencyId: dataProviderSchemeId(version) dataProviderId	SDMX:DATA_PROVIDERS(1.0).PROVIDER_1
*DataConsumer Scheme	dataConsumerSchemeAgencyId: dataConsumerSchemeId(version)	SDMX:DATA_CONSUMERS(1.0)
Data Consumer	dataConsumerSchemeAgencyId: dataConsumerSchemeId(version) dataConsumerId	SDMX:DATA_CONSUMERS(1.0).CONSUMER_1
*Metadata Structure	MSDAgencyld:MSDId(version)	IMF:SDDS_MSD(1.0)
MetadataTarget	MSDAgencyld: MSDId(version).metadataTargetId	IMF:SDDS_MSD(1.0).AGENCY
Dimension DescriptorValues Target	MSDAgencyld: MSDId(version). metadataTargetId.keyDescriptorValueTargetId	IMF:SDDS_MSD(1.0).AGENCY.KEY
Identifiable ObjectTarget	MSDAgencyld: MSDId(version).metadataTargetId.identifiable ObjectTargetId	IMF:SDDS_MSD(1.0).AGENCY.STR-OBJECT
DataSetTarget	MSDAgencyld: MSDId(version).metadataTargetId.dataSet TargetId	IMF:SDDS_MSD(1.0).AGENCY.D1101
PeportPeriod Target	MSDAgencyld: MSDId(version).metadataTargetId.reportPeriod TargetId	IMF:SDDS_MSD(1.0).AGENCY.REP_PER



ReportStructure	MSDAgencyld: MSDId(version).reportStructureId	IMF:SDDS_MSD(1.0).AGENCY_REPORT
Metadata Attribute	MSDAgencyld: MSDId(version).reportStructureId.metadataattri buteID	IMF:SDDS_MSD(1.0).AGENCY_REPORT.COMPILATION
*Dataflow	dataflowAgencyId: dataflowId(version)	TFFS:CRED_EXT_DEBT(1.0)
*Provision Agreement	provisionAgreementAgencyId:provisionAgreementId(version)	TFFS:CRED_EXT_DEBT_AB(1.0)
*Content Constraint	constraintAgencyId:ContentConstraintId(version)	TFFS:CREDITOR_DATA_CONTENT(1.0)
*Attachment Constraint	constraintAgencyId: attachmentConstraintId(version)	TFFS:CREDITOR_DATA_ATTACHMENT_CONSTRAINT_ONE(1.0)
*Metadataflow	metadataflowAgencyId: metadataflowId(version)	IMF:SDDS_FLOW(1.0)
*StructureSet	structureSetAgencyId: structureSetId(version)	SDMX:BOP_STRUCTURES(1.0)
StructureMap	structureSetAgencyId: structureSetId(version). structureMapId	SDMX:BOP_STRUCTURES(1.0).TABLE1_TABLE2
Component Map	structureSetAgencyId: structureSetId(version). structureMapId. componentMapId	SDMX:BOP_STRUCTURES(1.0).TABLE1_TABLE2. REFAREA_REPCOUNTRY
CodelistMap	structureSetAgencyId: structureSetId(version). codelistMapId	SDMX:BOP_STRUCTURES(1.0).CLREFAREA_CLREPCOUNTRY
CodeMap	structureSetAgencyId: structureSetId(version).	SDMX:BOP_STRUCTURES(1.0).CLREFAREA_CLREPCOUNTRY. DE_GER



	codeListMapId. codeMapId	
Category SchemeMap	structureSetAgencyId: structureSetId(version). categorySchemeMapId	SDMX:BOP_STRUCTURES(1.0).SDMX_EUROSTAT
CategoryMap	structureSetAgencyId: structureSetId(version). categorySchemeMapId. categoryMapId	SDMX:BOP_STRUCTURES(1.0).SDMX_EUROSTAT.TOURISM_M AP
Organisation SchemeMap	structureSetAgencyId: structureSetId(version). organisationSchemeMapId	SDMX:BOP_STRUCTURES(1.0).DATA_PROVIDER_MAP
Organisation Map	structureSetAgencyId: structureSetId(version). organisationSchemeMapId. organisationMapId	SDMX:BOP_STRUCTURES(1.0).DATA_PROVIDER_MAP.IMF_1C0
Concept SchemeMap	structureSetAgencyId: structureSetId(version). conceptSchemeMapId	SDMX:BOP_STRUCTURES(1.0).SDMX_OECD
ConceptMap	structureSetAgencyId: structureSetId(version). conceptSchemeMapId. conceptMapId	SDMX:BOP_STRUCTURES(1.0).SDMX_OECD.COVERAGE_AVAI LABILITY
Reporting TaxonomyMap	structureSetAgencyId: structureSetId(version). reportingTaxonomyMapId	SDMX:BOP_STRUCTURES(1.0).TAXMAP
Reporting CategoryMap	structureSetAgencyId: structureSetId(version). reportngCategoryId	SDMX:BOP_STRUCTURES(1.0).TAXMAP.TOPCAT



HybridCodelist Map	structureSetAgencyId: structureSetId(version). hybridCodelistMapId.	SDMX:BOP_STRUCTURES(1.0).COUNTRY_HIERARCHYMAP
HybridCodeMap	structureSetAgencyId: structureSetId(version). hybridCodelistMapId. hybridCodeMapId	SDMX:BOP_STRUCTURES(1.0).COUNTRY_HIERARCHYMAP.CO DEMAP1
*Process	processAgencyId: processId{version]	BIS:PROCESS1(1.0)
ProcessStep	processAgencyld: processId(version). processStepId	BIS:PROCESS1(1.0).STEP1
Transition	processAgencyId: processId(version). processStepId transitionId	BIS:PROCESS1(1.0).STEP1.TRANSITION1
Subscription	The Subscription is not itself an Identifiable Artefact and therefore it does not follow the rules for URN structure, The name of the URN is registryURN There is no pre-determined format.	This cannot be generated by a common mechanism as subscriptions, although maintainable in the sense that they can be submitted and deleted, are not mandated to be created by a maintenance agency, and have no versioning mechanism. It is therefore the responsibility of the target registry to generate a unique Id for the Subscription, and for the application creating the subscription to store the registryURN that is returned from the registry in the subscription response message.
*Transformation Scheme	transformationSchemeAgencyId transformationSchemeId(version)	ECB: TRANSFORMATION_SCHEME(1.0)
Transformation	transformationSchemeAgencyId transformationSchemeId(version) transformationId	ECB:TRANSFORMATION_SCHEME(1.0).TRANS_1
CustomType Scheme	customTypeSchemeAgencyId customTypeSchemeId(version)	ECB:CUSTOM_TYPE_SCHEME(1.0)



CustomType	customTypeSchemeAgencyId customTypeSchemeId(version) customTypeId	ECB: CUSTOM_TYPE_SCHEME(1.0).CUSTOM_TYPE_1
Name Personalisation Scheme	namePersonalisationSchemeAgencyId namePersonalisationSchemeId(version)	ECB:PSN_SCHEME(1.0)
Name Personalisation	namePersonalisationSchemeAgencyId namePersonalisationSchemeId(version) namePersonalisationId	ECB:PSN_SCHEME(1.0).PSN1234
VtlMapping Scheme	vtlMappingSchemeAgencyId VtlMappingSchemeId(version)	ECB:CLIST_MP(2.0)
VtlCodelist Mapping	vtlMappingSchemeAgencyId vtlMappingSchemeId(version) vtlCodelistMappingId	ECB:CLIST_MP(2.0).ABZ
VtlConcept Mapping	vtlMappingSchemeAgencyId vtlMappingSchemeId(version) vtlConceptMappingId	ECB:CLIST_MP(1.0).XYA
VtlDataflow Mapping	vtlMappingSchemeAgencyId vtlMappingSchemeId(version) vtlDataflowMappingId	ECB:CLIST_MP(1.0).MOQ
VtlConcept SchemeMapping	vtlMappingSchemeAgencyId vtlMappingSchemeId(version) vtlConceptSchemeId	ECB:CLIST_MP(1.0).Z11
RulesetScheme	rulesetSchemeAgencyId rulesetSchemeId(version)	ECB:RULESET_23(1.0)
Ruleset	rulesetSchemeAgencyId rulesetSchemeId(version) rulesetId	ECB:RULESET_23(1.0).SET111
UserDefined OperatorScheme	userDefinedOperatorSchemeAgencyId userDefinedOperatorSchemeId(version)	ECB:OS_CALC(1.2)



UserDefined	userDefinedOperatorSchemeAgencyId	ECB:OS_CALC(1.2).OS267
Operator	userDefinedOperatorSchemeId(version)	
	usserDefinedOperatorId	

 Table 3: Table of identification components for SDMX Identifiable Artefacts



7 Implementation Notes

7.1 Structural Definition Metadata

7.1.1 Introduction

The SDMX Registry must have the ability to support agencies in their role of defining and disseminating structural metadata artefacts. These artefacts include data structure definitions, code lists, concepts etc. and are fully defined in the SDMX-IM. An authenticated agency may submit valid structural metadata definitions which must be stored in the registry. Note that the term "structural metadata" refers as a general term to all structural components (Data structure Definitions, Metadata Structure Definitions, Code lists, Concept Schemes, etc.)

713 714 715

716

717

718

719

720

704

705

706

707

708

709

710

711

712

At a minimum, structural metadata definitions may be submitted to and queried from the registry via an HTTP/HTTPS POST in the form of one of the SDMX-ML registry messages for structural metadata and the SDMX Query message for structure queries. The use of SOAP is also recommended, as described in the SDMX Web Services Guidelines. The message may contain all structural metadata items for the whole registry, structural metadata items for one maintenance agency, or individual structural metadata items.

721 722 723

724

725

726

Structural metadata items

- may only be modified by the maintenance agency which created them
- may only be deleted by the agency which created them
- may not be deleted if they are referenced from other constructs in the Registry

727 728 729

730

731

732

733

The level of granularity for the maintenance of SDMX Structural Metadata objects in the registry is the Maintainable Artefact. In other words, any function such as add, modify, delete is at the level of the Maintainable Artefact. For instance, if a Code is added to a Code List, or the Name of a Code is changed, the Registry must replace the existing Code List with the submitted Code List of the same Maintenance Agency, Code List, Id and Version.

734 735 736

The following table lists the Maintainable Artefacts.

Maintainable Artefacts		Content
Abstract Class	Concrete Class	
Item Scheme	Codelist	Code
	Concept Scheme	Concept
	Category Scheme	Category
	Organisation Unit	Organisation Unit
	Scheme	
	Agency Scheme	Agency
	Data Provider Scheme	Data Provider
	Data Consumer	Data Consumer
	Scheme	
	Reporting Taxonomy	Reporting Category
	Transformation	Transformation
	Scheme	
	Custom Type Scheme	Custom Type



Maintainable Artefacts	
Concrete Class	
Name Personalisation Scheme	Name Personalisation
Vtl Mapping Scheme	Vtl Codelist Mapping
	Vtl Concept Mapping
	Vtl Dataflow Mapping
	Vtl Concept Scheme Mapping
Ruleset Scheme	Ruleset
User Defined Operator Scheme	User Defined Operator
Data Structure	Dimension Descriptor
Definition	Group Dimension Descriptor Dimension
	Measure Dimension Time Dimension
	Attribute Descriptor Data Attribute
	Measure Descriptor Primary Measure
Metadata Structure Definition	Metadata Target, Dimension Descriptor Values Target Identifiable Object Target Report Period Target Data SetTarget Report Structure
	Metadata Attribute
Dataflow Definition	
Metadataflow Definition	
Process	Process Step
Structure Set	Component Map Concept Scheme Map Codelist Map Category Scheme Map Reporting Taxonomy Map Organisation Scheme Map Concept Map Code Map Category Map Organisation Map Reporting Category Map Hybrid Codelist Map Hybrid Code Map
Provision Agreement	'
Hierarchical Codelist	Hierarchy
	Ruleset Scheme User Defined Operator Scheme Data Structure Definition Metadata Structure Definition Dataflow Definition Metadataflow Definition Process Structure Set Provision Agreement

Table 4: Table of Maintainable Artefacts for Structural Definition Metadata



739 7.1.2 Item Scheme, Structure

The artefacts included in the structural definitions are:

740 741 742

743 744

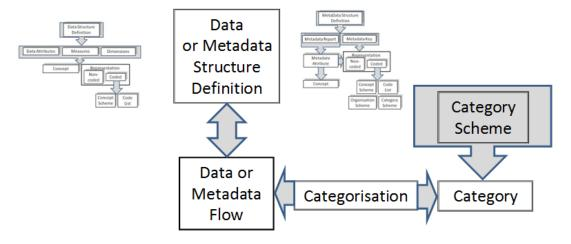
- All types of Item Scheme (Codelist, Concept Scheme, Category Scheme, Organisation Scheme - Agency Scheme, Data Provider Scheme, Data Consumer Scheme, Organisation Unit Scheme)
- All types of Structure (Data Structure Definition, Metadata Structure
 Definition)
- All types of Structure Usage (Dataflow Definition, Metadataflow Definition)

748 7.1.3 Structure Usage

749 7.1.3.1 Structure Usage: Basic Concepts

The Structure Usage defines, in its concrete classes of Dataflow Definition and Metadataflow Definition, which flows of data and metadata use which specific Structure, and importantly for the support of data and metadata discovery, the Structure Usage can be linked to one or more Category in one or more Category Scheme using the Categorisation mechanism. This gives the ability for an application to discover data and metadata by "drilling down" the Category Schemes.

7.1.3.2 Structure Usage Schematic



757 758

759

Figure 9: Schematic of Linking the Data and Metadata Flows to Categories and Structure Definitions



761 762

763

764

765

766

767

7.1.3.3 Structure Usage Model

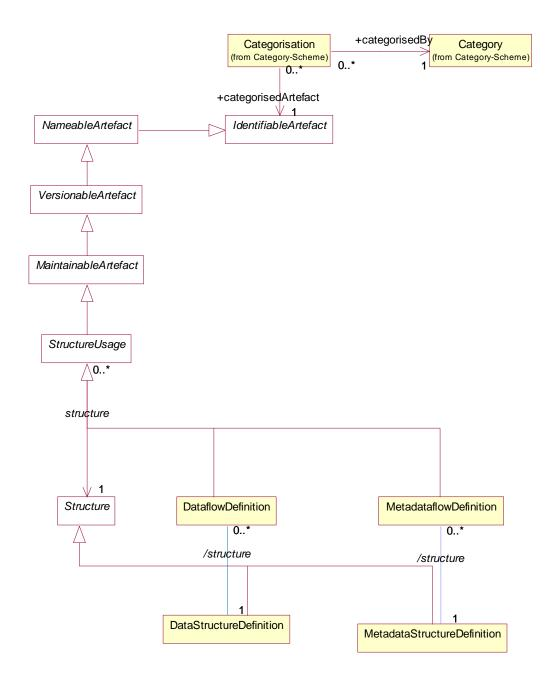


Figure 10: SDMX-IM of links from Structure Usage to Category

In addition to the maintenance of the Dataflow Definition and the Metadataflow Definition the following links must be maintained in the registry:

- Dataflow Definition to Data Structure Definition
- Metadataflow Definition to Metadata Structure Definition
- 768 The following links may be created by means of a Categorisation



- Categorisation to Dataflow Definition and Category
- Categorisation to Metadataflow Definition and Category

7.2 Data and Metadata Provisioning

772 7.2.1 Provisioning Agreement: Basic concepts

Data provisioning defines a framework in which the provision of different types of statistical data and metadata by various data providers can be specified and controlled. This framework is the basis on which the existence of data can be made known to the SDMX-enabled community and hence the basis on which data can subsequently be discovered. Such a framework can be used to regulate the data content to facilitate the building of intelligent applications. It can also be used to facilitate the processing implied by service level agreements, or other provisioning agreements in those scenarios that are based on legal directives. Additionally, quality and timeliness metadata can be supported by this framework which makes it practical to implement information supply chain monitoring.

Note that in the SDMX-IM the class "Data Provider" encompasses both data and metadata and the term "data provisioning" here includes both the provisioning of data and metadata.

- Although the Provision Agreement directly supports the data-sharing "pull" model, it is also useful in "push" exchanges (bilateral and gateway scenarios), or in a dissemination environment. It should be noted, too, that in any exchange scenario, the registry functions as a repository of structural metadata.
- 7.2.2 Provisioning Agreement Model pull use case
- An organisation which publishes statistical data or reference metadata and wishes to make it available to an SDMX enabled community is called a Data Provider. In terms
- of the SDMX Information Model, the Data Provider is maintained in a Data Provider
- 796 Scheme.



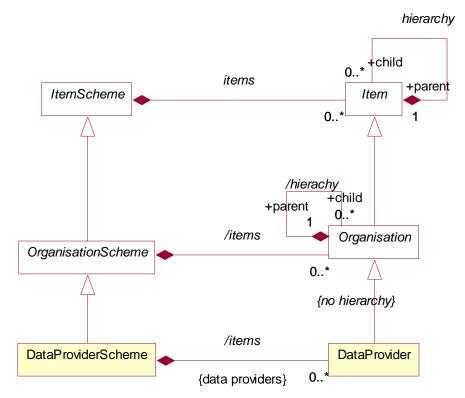


Figure 11: SDMX-IM of the Data Provider

Note that the Data Provider does not inherit the hierarchy association. The diagram below shows a logical schematic of the data model classes required to maintain provision agreements

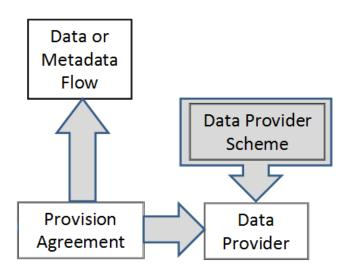


Figure 12: Schematic of the Provision Agreement

The diagram below is a logical representation of the data required in order to maintain Provision Agreements.



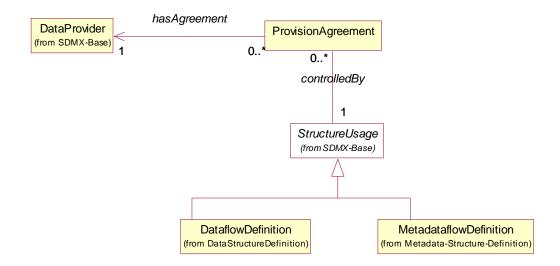


Figure 13: Logical class diagram of the information contained in the Provision Agreement

A Provision Agreement is structural metadata. Each Provision Agreement must reference a Data Provider and a Dataflow or Metadataflow Definition. The Data Provider and the Dataflow/Metadataflow Definition must exist already in order to set up a Provision Agreement.

7.3 Data and Metadata Constraints

7.3.1 Data and Metadata Constraints: Basic Concepts

Constraints are, effectively, lists of the valid or actual content of data and metadata. Constraints can be used to specify a sub set of the theoretical content of data set or metadata set which can be derived from the specification of the DSD or MSD. A Constraint can comprise a list of keys or a list of content (usually code values) of a specific component such as a dimension or attribute.

Constraints comprise the specification of subsets of key or target values or attribute values that are contained in a Datasource, or is to be provided for a Dataflow or Metadataflow Definition, or directly attached to a Data Structure Definition or Metadata Structure Definition. This is important metadata because, for example, the full range of possibilities which is implied by the Data Structure Definition (e.g. the complete set of valid keys is the Cartesian product of all the values in the code lists for each of the Dimensions) is often more than is actually present in any specific Datasource, or more than is intended to be supplied according to a specific Dataflow Definition.

Often a Data Provider will not be able to provide data for all key combinations, either because the combination itself is not meaningful, or simply because the provider does not have the data for that combination. In this case the Data Provider could constrain the Datasource (at the level of the Provision Agreement or the Data Provider) by supplying metadata that defines the key combinations or cube regions that are available. This is done by means of a Constraint. The Content Constraint is also used to define a code list sub set which is used to populate a Partial Code List.



Furthermore, it is often useful to define subsets or views of the Data Structure Definition which restrict values in some code lists, especially where many such subsets restrict the same Data Structure Definition. Such a view is called a Dataflow Definition, and there can be one or more defined for any Data Structure Definition.

Whenever data is published or made available by a Data Provider, it must conform to a Dataflow Definition (and hence to a Data Structure Definition). The Dataflow Definition is thus a means of enabling content based processing.

In addition, Constraints can be extremely useful in a data visualisation system, such as dissemination of statistics on a website. In such a system a Cube Region can be used to specify the Dimension codes that actually exist in a datasource (these can be used to build relevant selection tables), and the Key Set can be used to specify the keys that exist in a datasource (these can be used to guide the user to select only those Dimension code values that will return data based on the Dimension values already selected).

7.3.2 Data and Metadata Constraints: Schematic

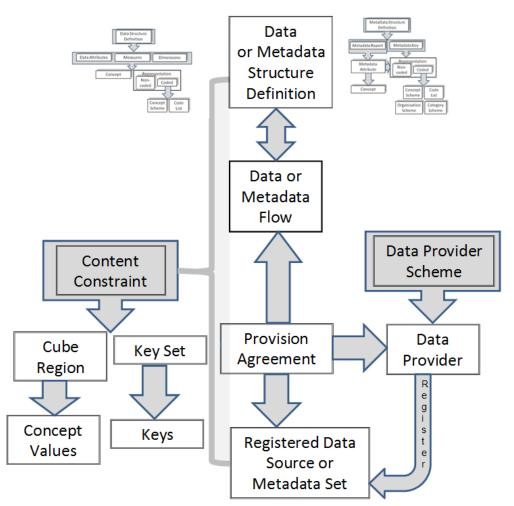
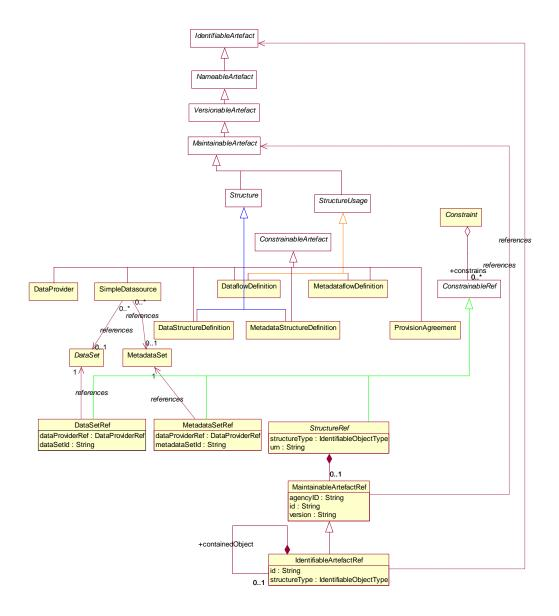


Figure 14: Schematic of the Constraint and the Artefacts that can be Constrained



863

7.3.3 Data and Metadata Constraints: Model



864 865

866

Figure 15: Logical class diagram showing inheritance between and reference to constrainable artifacts

DataProvider, DataflowDefinition, class diagram above shows that The MetadataflowDefinition, ProvisionAgreement, DataStructureDefinition, MetadataStructureDefinition, SimpleDatasource and QueryDatasource are all concrete sub-classes of ConstrainableArtefact and can therefore have Constraints specified. Note that the actual Constraint as submitted is associated to the reference classes which inherit from ConstrainableRef: these are used to refer to the classes to which the Constraint applies.

873 874 875

876

The content of the Constraint can be found in the SDMX Information Model document.



7.4 Data and Metadata Registration

7.4.1 Basic Concepts

A Data Provider has published a new dataset conforming to an existing Dataflow Definition (and hence Data Structure Definition). This is implemented as either a web-accessible SDMX-ML file, or in a database which has a web-services interface capable of responding to an SDMX-ML Query or RESTful query with an SDMX-ML data stream.

The Data Provider wishes to make this new data available to one or more data collectors in a "pull" scenario, or to make the data available to data consumers. To do this, the Data Provider registers the new dataset with one or more SDMX conformant registries that have been configured with structural and provisioning metadata. In other words, the registry "knows" the Data Provider and "knows" what data flows the data provider has agreed to make available.

The same mechanism can be used to report or make available a metadata set.

SDMX-RR supports dataset and metadata set registration via the Registration Request, which can be created by the Data Provider (giving the Data Provider maximum control). The registry responds to the registration request with a registration response which indicates if the registration was successful. In the event of an error, the error messages are returned as a registry exception within the response.

7.4.2 The Registration Request

7.4.2.1 Registration Request Schematic

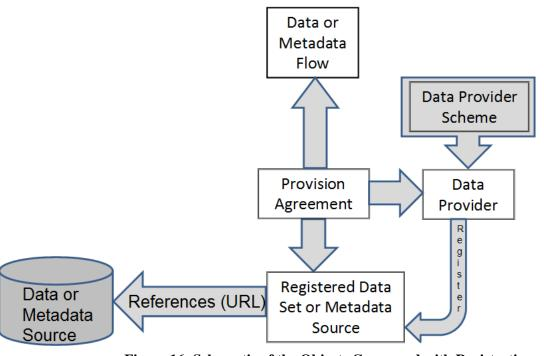


Figure 16: Schematic of the Objects Concerned with Registration



7.4.2.2 Registration Request Model

The following UML diagram shows the composition of the registration request. Each request is made up of one or more Registrations, one per dataset or metadata set to be registered. The Registration can optionally have information which has been extracted from the Registration:

validFrom

lastUpdated

- 912 validTo

The last updated date is useful during the discovery process to make sure the client knows which data is freshest.

The Registration has an action attribute which takes one of the following values:

Action Attribute Value	Behaviour
Append	Add this Registration to the registry
Replace	Replace the existing Registration with identified by the id in the
Delete	Registration of the Submit Registration Request Delete the existing Registration identified by the id in the
Delete	Registration of the Submit Registration Request

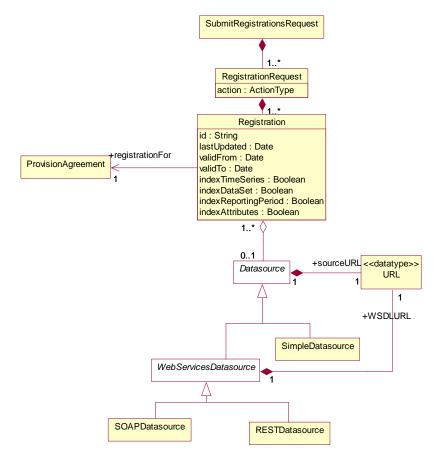


Figure 17: Logical Class Diagram of Registration of Data and Metadata



The Query Datasource is an abstract class that represents a data source which can understand an SDMX-ML query (SOAPDatasource) or RESTful query (RESTDatasource) and respond appropriately. Each of these different Datasources inherit the dataURL from Datasource, and the QueryDatasource has an additional URL to locate a WSDL or WADL document to describe how to access it. All other supported protocols are assumed to use the Simple Datasource URL.

A Simple Datasource is used to reference a physical SDMX-ML file that is available at a URL.

The Registration Request has an action attribute which defines whether this is a new (append) or updated (replace) Registration, or that the Registration is to be deleted (delete). The id is only provided for the replace and delete actions, as the Registry will allocate the unique id of the (new) Registration.

The Registration includes attributes that state how a Simple Datasource is to be indexed when registered. The Registry registration process must act as follows.

Information in the data or metadata set is extracted and placed in one or more Content Constraints (see the Constraints model in the SDMX Information Model – Section 2 of the SDMX Standards). The information to be extracted is indicated by the Boolean values set on the Provision Agreement as shown in the table below.

Indexing Required	Registration Process Activity
indexTimeSeries	Extract all the series keys and create a KeySet(s) Constraint.
indexDataSet	Extract all the codes and other content of the Key value of the Series Key in a Data Set and create one or more Cube Regions containing Member Selections of Dimension Components of the Constraints model in the SDMX-IM, and the associated Selection Value.
indexReportingPeriod	This applies only to a registered <u>dataset</u> . Extract the Reporting Begin and Reporting End from the Header of the Message containing the data set, and create a Reference Period constraint.
indexAttributes	Data Set Extract the content of the Attribute Values in a Data Set and create one or more Cube Regions containing Member Selections of Data Attribute Components of the Constraints model in the SDMX-IM, and the associated Selection Value Metadata Set Indicate the presence of a Reported Attribute by creating one or more Cube Regions containing Member Selections of Metadata Attribute Components of the Constraints model in the SDMX-IM. Note that the content is not stored in the Selection Value.



Constraints that specify the contents of a Query Datasource are submitted to the Registry in a Submit Structure Request.

The Registration must reference the Provision Agreement to which it relates.

7.4.3 Registration Response

 After a registration request has been submitted to the registry, a response is returned to the submitter indicating success or failure. Given that a registration request can hold many Registrations, then there must be a registration status for each Registration. The Submit Registration class has a status field which is either set to "Success", "Warning" or "Failure".

If the registration has succeeded, a Registration will be returned - this holds the Registry-allocated Id of the newly registered Datasource plus a Datasource holding the URL to access the dataset, metadataset, or query service.

The Registration Response returns set of registration status (one for each registration submitted) in terms of a Status Message (this is common to all Registry Responses) that indicates success or failure. In the event of registration failure, a set of Message Text are returned, giving the error messages that occurred during registration. It is entirely possible when registering a batch of datasets, that the response will contain some successful and some failed statuses. The logical model for the Registration Response is shown below:

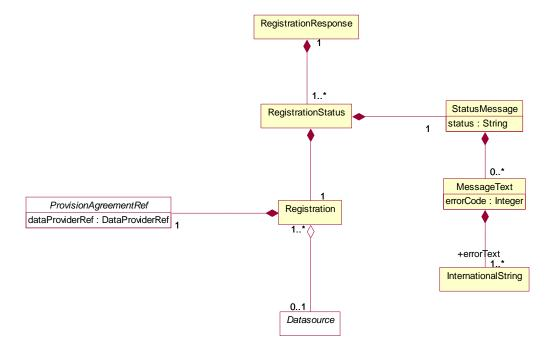


Figure 18: Logical class diagram showing the registration response

7.5 Subscription and Notification Service

The contents of the SDMX Registry/Repository will change regularly: new code lists and key families will be published, new datasets and metadata-sets will be registered. To obviate the need for users to repeatedly query the registry to see when



new information is available, a mechanism is provided to allow users to be notified when these events happen.

A user can submit a subscription in the registry that defines which events are of interest, and either an email and/or an HTTP address to which a notification of qualifying events will be delivered. The subscription will be identified in the registry by a URN which is returned to the user when the subscription is created. If the user wants to delete the subscription at a later point, the subscription URN is used as identification. Subscriptions have a validity period expressed as a date range (startDate, endDate) and the registry may delete any expired subscriptions, and will notify the subscriber on expiry.

 When a registry/repository artefact is modified, any subscriptions which are observing the object are activated, and either an email or HTTP POST is instigated to report details of the changes to the user specified in the subscription. This is called a "notification".



994

995

996

7.5.1 Subscription Logical Class Diagram

SubscriptionRequest SubmitSubscriptions Request action : ActionType URNValue +registryURN Subscription Organisation urn : URNValue 0..1 suibscriberAssignedId : String NotificationTarget ValidityPeriod 1..* is SOAP : Boolean startDate : Date endDate : Date HTTPTarget EventSelector MailToTarget allEvents : Boolean 0..1 StructuralRepositorySelector RegistrationSelector 0..* RegistrationArtefactRef registrationId : String DataRegistrationSelector MaintainableArtefactRef MetadataRegistrationSelector agencyID : String id : String version : String MetadataRegistrationArtefactRef DataRegistrationArtefactRef ProvisionAgreementRef dataProviderRef : DataProviderR. references CategoryRef DataStructureRef DataProvisionAgreementRef MetadataflowRef MetadataProvisionAgreementRef categorySchemeAgencyld : String dataStructureAgencyld: String dataflowRef : DataflowRef Maintainab le Artefact metadataflowAgencyld : String categorySchemeld : String dataStructureId : String metadataFlowRef: MetadataflowRef netadataflowld: String categorySchemeVersion: String dataStructureVersion : String categoryld : String metadataflowVersion: String DataProviderRef DataflowRef CategoryRef dataProviderSchemeAgencyld : String MetadataStructureDefinitionRef dataflowAgencyld : String categorySchemeAgencyld : String dataProviderSchemeld : String metadataStructureAgencyld: String dataflowld : String categorySchemeld : String dataProviderSchemeVersion: String categorySchemeVersion : String metadataStructureId: String dataflowVersion : String dataProviderId : String metadataStructureVersion: String categoryld : String

Figure 19: Logical Class Diagram of the Subscription



999

1000 1001

1002 1003

1004

1005

1006 1007

1008

1009

1010 1011

1012 1013

1015

1016

1017

1018 1019

1020

1021

1022 1023

1024 1025

1029

997 **7.5.2 Subscription Information**

Regardless of the type of registry/repository events being observed, a subscription always contains:

- A set of URIs describing the end-points to which notifications must be sent if the subscription is activated. The URIs can be either mailto: or http: protocol. In the former case an email notification is sent; in the latter an HTTP POST notification is sent.
- 2. A user-defined identifier which is returned in the response to the subscription request. This helps with asynchronous processing and is NOT stored in the Registry.
- A validity period which defines both when the subscription becomes active and expires. The subscriber may be sent a notification on expiration of the subscription.
- 4. A selector which specifies which type of events are of interest. The set of event types is:

Event Type	Comment
STRUCTURAL_REPOSITORY_EVENTS	Life-cycle changes to Maintainable Artefacts in the structural metadata repository.
DATA_REGISTRATION_EVENTS	Whenever a published dataset is registered. This can be either a SDMX-ML data file or an SDMX conformant database.
METADATA_REGISTRATION_EVENTS	Whenever a published metadataset is registered. This can be either a SDMX-ML reference metadata file or an SDMX conformant database.
ALL_EVENTS	All events of the specified EventType

1014 7.5.3 Wildcard Facility

Subscription notification supports wildcarded identifier components URNs, which are identifiers which have some or all of their component parts replaced by the wildcard character '%'. Identifier components comprise:

- agencyID
- id
- version

Examples of wildcarded identifier components for an identified object type of Codelist are shown below.

- 1026 AgencyID = %
- 1027 Id = %
- 1028 Version = %
- 1030 This subscribes to all Codelists of all versions for all agencies. 1031
- 1032 AgencyID = AGENCY1
- 1033 Id = CODELIST1
- 1034 Version = %



This subscribes to all versions of Codelist CODELIST1 maintained by the agency AGENCY1

1038

1039 AgencyID = AGENCY1

1040 Id = %

1041 Version = %

1042

This subscribes to all versions of all Codelist objects maintained by the agency AGENCY1

1045

1046 AgencyID = % 1047 Id = CODELIST1 1048 Version = %

1049

This subscribes to all versions of Codelist CODELIST1 maintained by the agency AGENCY1

1052

Note that if the subscription is to the latest version then this can be achieved by the * that if the subscription is to the latest version then this can be achieved by the * that if the subscription is to the latest version then this can be achieved by the * that if the subscription is to the latest version then this can be achieved by the * that if the subscription is to the latest version then this can be achieved by the * that if the subscription is to the latest version then this can be achieved by the * that if the subscription is to the latest version then this can be achieved by the * that if the subscription is to the latest version then this can be achieved by the * that if the subscription is to the latest version then this can be achieved by the * that if the subscription is to the latest version then the subscription is the subscription is the subscription of the subscription is the subscription of the subscription is the subscription of the subscription of the subscription is the subscription of t

1055

1056 i.e. Version = *

1057 1058

1059

1060

1061

1062

1063 1064

1065

1066

1067

Note that a subscription using the URN mechanism cannot use wildcard characters.

7.5.4 Structural Repository Events

Whenever a maintainable artefact (data structure definition, concept scheme, codelist, metadata structure definition, category scheme, etc.) is added to, deleted from, or modified in the structural metadata repository, a structural metadata event is triggered. Subscriptions may be set up to monitor all such events, or focus on specific artefacts such as a Data Structure Definition.

7.5.5 Registration Events

Whenever a dataset or metadata-set is registered a registration event is created. A subscription may be observing all data or metadata registrations, or it may focus on specific registrations as shown in the table below:

1	068
1	069

Selector	Comment
DataProvider	Any datasets or metadata sets registered by the specified data provider will activate the notification.
ProvisionAgreement	Any datasets or metadata sets registered for the provision agreement will activate the notification.
Dataflow (&Metadataflow)	Any datasets or metadata sets registered for the specified dataflow (or metadataflow) will activate the notification.
DataStructureDefinition & MetadataStructureDefinition	Any datasets or metadata sets registered for those dataflows (or metadataflows) that are based on the specified Data Structure Definition will



Selector	Comment
	activate the notification.
Category	Any datasets or metadata sets registered for those dataflows, metadataflows, provision agreements that are categorised by the category.

The event will also capture the semantic of the registration: deletion or replacement of an existing registration or a new registration.

7.6 Notification

7.6.1 Logical Class Diagram

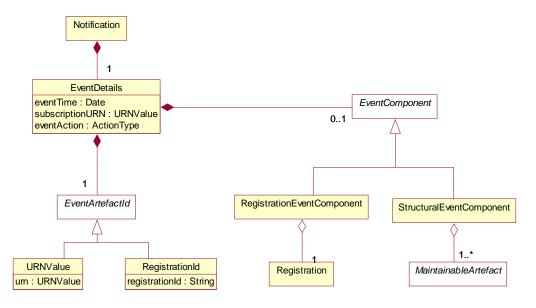


Figure 20: Logical Class Diagram of the Notification

A notification is an XML document that is sent to a user via email or http POST whenever a subscription is activated. It is an asynchronous one-way message.

Regardless of the registry component that caused the event to be triggered, the following common information is in the message:

- Date and time that the event occurred
- The URN of the artefact that caused the event
- The URN of the Subscription that produced the notification
- Event Action: Add, Replace, or Delete.

Additionally, supplementary information may be contained in the notification as detailed below.

7.6.2 Structural Event Component

The notification will contain the MaintainableArtefact that triggered the event in a form similar to the SDMX-ML structural message (using elements from that namespace).



1095 7.6.3 Registration Event Component

1096 1097 The notification will contain the Registration.